## Coaxial

# Adapter 1.85 mm-M to 2.4 mm-M

185M-24M+

DC to 50 GHz  $50\Omega$ 

## The Big Deal

- Ultra-wideband, DC-50 GHz
- Flat response
- Low insertion loss, 0.2 dB typ.
- Excellent VSWR, 1.04:1 typ.



### **Product Overview**

Mini-Circuits' 185M-24M+ is a coaxial 1.85 mm-M to 2.4 mm-M adapter supporting a wide range of applications from DC to 50 GHz. This model provides excellent VSWR, low insertion loss, and flat response versus frequency. The 185M-24M+ features passivated stainless steel construction and measures only 1.07" in length.

# **Kev Features**

Feature	Advantages		
Wideband, DC to 50 GHz	Wide frequency range provides application flexibility and makes this model ideal for broadband and multi-band use.		
Excellent VSWR, 1.04:1	Provides good matching for $50\Omega$ systems and minimizes signal reflections across wide frequency range.		
Low insertion loss, 0.2 dB	Provides excellent signal power transmission from input to output.		
Passivated stainless steel construction.	Stands up to wear and tear in demanding environments and provides excellent reliability.		
Very wide operating temperature range, -55 to +100°C	Withstands extreme operating conditions and is suitable for use near high power componentry where heat rise is common.		

A. Performance and quality attributes and conditions not expressly stated in this specification document are intended to be excluded and do not form a part of this specification document.

B. Electrical specifications and performance data contained in this specification document are based on Mini-Circuit's applicable established test performance criteria and measurement instructions.

C. The parts covered by this specification document are subject to Mini-Circuits standard limited warranty and terms and conditions (collectively, "Standard Terms"); Purchasers of this part are entitled to the rights and benefits contained therein. For a full statement of the Standard Terms and the exclusive rights and remedies thereunder, please visit Mini-Circuits' website at www.ninicircuits.com/MCLStore/terms.jsp

# Adapter 1.85 mm-M to 2.4 mm-M

## 185M-24M+

#### DC to 50 GHz $50\Omega$

#### **Maximum Ratings**

**Operating Temperature** -55°C to 100°C -55°C to 100°C Storage Temperature

#### Permanent damage may occur if any of these limits are exceeded.

#### **Features**

- · flat response
- excellent VSWR, 1.04:1 typ.
- low cost adapters, available from stock
- stainless steel body, passivated

CASE STYLE: DJ2479-1

Connectors Model 1.85mm-M to 2.4mm-M 185M-24M+

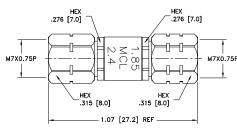
+RoHS Compliant

The +Suffix identifies RoHS Compliance. See our web site for RoHS Compliance methodologies and qualifications

#### **Applications**

• interconnection of RF cable and equipment

#### **Outline Dimensions**



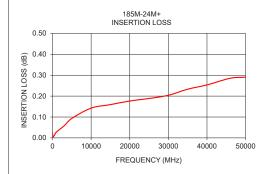
Weight: 6.0 grams

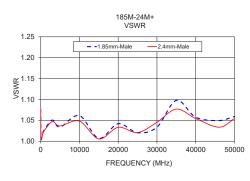
## Electrical Specifications at 25°C

Parameter	Condition (GHz)	Min.	Тур.	Max.	Units
Frequency Range		DC		50	GHz
	0.01-10		0.09	0.2	
	10-20		0.17	0.3	dB
Insertion Loss	20-30		0.2	0.3	uБ
	30-40		0.24	0.4	
	40-50		0.3	0.5	
	0.01-10		1.03	1.2	
	10-20		1.03	1.2	:1
VSWR	20-30		1.04	1.2	:1
	30-40		1.05	1.2	
	40-50		1.06	1.2	

#### **Typical Performance Data**

Frequency (GHz)	Insertion Loss (dB)	VSWR (:1)		
		1.85 mm-M	2.4 mm-M	
10	0.02	1.08	1.08	
100	0.00	1.01	1.00	
500	0.01	1.02	1.02	
1000	0.03	1.03	1.03	
3000	0.06	1.05	1.05	
5000	0.09	1.03	1.04	
10000	0.14	1.06	1.05	
15000	0.16	1.01	1.01	
20000	0.18	1.04	1.03	
25000	0.19	1.02	1.02	
30000	0.20	1.03	1.05	
35000	0.23	1.10	1.08	
40000	0.25	1.06	1.05	
46000	0.29	1.05	1.03	
50000	0.29	1.06	1.05	





A. Performance and quality attributes and conditions not expressly stated in this specification document are intended to be excluded and do not form a part of this specification document.

B. Electrical specifications and performance data contained in this specification document are based on Mini-Circuit's applicable established test performance criteria and measurement instructions.

C. The parts covered by this specification document are subject to Mini-Circuits standard limited warranty and terms and conditions (collectively, "Standard Terms"); Purchasers of this part are entitled to the rights and benefits contained therein. For a full statement of the Standard Terms and the exclusive rights and remedies thereunder, please visit Mini-Circuits' website at www.ninicircuits.com/MCLStore/terms.jsp