Product data sheet Miniature connectors



Product description

M16 IP67 Male cable connector, Contacts: 14 (14-a), 4.0-6.0 mm, shieldable, solder, IP67, UL

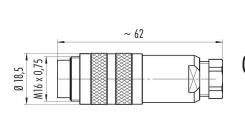
Area Part no. M16 IP67 series 423 99 5451 15 14

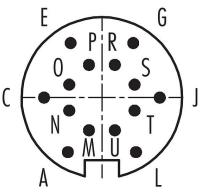
Illustration

Scale drawing

Contact arrangement (Plug-in side)







You can find the assembly instructions on the next page.

Technical data

General features

Part no.	99 5451 15 14
Connector design	Male cable connector
Version	Connector pin straight
Connector locking system	screw
Termination	solder
Degree of protection	IP67
Cross-sectional area	max. 0.25 mm ² / AWG 24
Cable outlet	4.0-6.0 mm
Temperature range from/to	-30 °C / 95 ℃
Mechanical operation	> 500 Mating cycles
Weight (g)	49.33
Customs tariff number	85369010

Electrical parameters

Rated voltage	60 V
Rated impulse voltage	500 V
Rated current (40 °C)	3,0 A
Insulation resistance	$\geq 10^{10} \Omega$
Pollution degree	1
Overvoltage category	I
Insulating material group	III
EMC compliance	shieldable
Shield connection	Shielding ring

Material

Housing material

CuZn (Brass nickel plated)



Product data sheet Miniature connectors



Product description

M16 IP67 Male cable connector, Contacts: 14 (14-a), 4.0-6.0 mm, shieldable, solder, IP67, UL

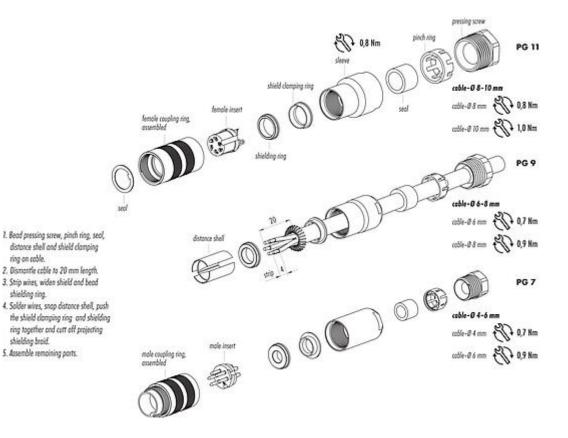
Area Part no. M16 IP67 series 423 99 5451 15 14

Contact body material	PBT (UL94 V-0)
Contact material	CuZn (brass)
Contact plating	Au (gold)
REACH SVHC	CAS 96-45-7 (Imidazolidine-2-thione) CAS 7439-92-1 (Lead)
SCIP number	00913d4a-f3b0-40f9-b77f-b591bcfe42f6
Authorization/approvals	

Authorization/approvals

Approvals	UL
Classifications	
eCl@ss 11.1	27-44-01-02
ETIM 7.0	EC002635
Declarations of conformity	
Low Voltage Directive	2014/35/EU (EN 60204-1:2018;EN 60529:1991)

Assembly instructions





Product data sheet Miniature connectors



Product description

M16 IP67 Male cable connector, Contacts: 14 (14-a), 4.0-6.0 mm, shieldable, solder, IP67, UL

Area Part no. M16 IP67 series 423 99 5451 15 14

General Disclaim Notice

The connectors have been developed for applications in plant engineering, control and electrical equipment construction. The user is responsible for checking whether the connectors can also be used in other areas of application.

Plug connectors with enclosure protection IP67 and IP68 are not suitable for use under water. When used outdoors, the plug connectors must be protected separately against corrosion. For further information on the IP protection classes, please refer to the "Technical Information" download centre.

To lock the cable connector with the device connector, the threaded ring is tightened "hand-tight" (approx. 50 cNm).

