Precision Fixed Attenuator

BW-N10W50+

 50Ω 10 dB DC to 18 GHz



The Big Deal

- High Power Handling, 50W
- Excellent VSWR, 1.30 typ.
- Wide Frequency Range, DC to 18 GHz

Product Overview

The BW-N10W50+ 10 dB precision fixed attenuator achieves great flatness versus frequency from DC to 18 GHz and handles high power signals up to 50W. High power handling, excellent VSWR, and precise performance make the BW-N10W50+ ideal for applications including high power measurement, improving matching, test setups, and other functions demanding accurate attenuation and high power capability.

Kev Features

Feature	Advantages				
Wide Frequency Range	DC to 18 GHz frequency range gives the BW-N10W50+ attenuator versatile application functionality.				
Excellent VSWR, 1.30 typ.	Well-matched for 50Ω systems; reduces effects of phase variation.				
Flat attenuation	Accurate performance within ±0.5 dB over the full frequency range.				
Rugged Construction	Excellent durability for a long lifetime of use.				
Heat Dissipation Fins	Designed to dissipate heat efficiently, the BW-N10W50+ requires no external cooling equipment.				
Compact Size (2.65" x 2.65" x 4.5")	Outstanding performance capability and power handling without prohibitive space constraints.				

A. Performance and quality attributes and conditions not expressly stated in this specification document are intended to be excluded and do not form a part of this specification document.

B. Electrical specifications and performance data contained in this specification document are based on Mini-Circuit's applicable established test performance criteria and measurement instructions.

C. The parts covered by this specification document are subject to Mini-Circuits standard limited warranty and terms and conditions (collectively, "Standard Terms"); Purchasers of this part are entitled to the rights and benefits contained therein. For a full statement of the Standard Terms and the exclusive rights and remedies thereunder, please visit Mini-Circuits' website at www.ninicircuits.com/MCLStore/terms.jsp

Precision Fixed Attenuator

BW-N10W50+

 50Ω

50W

10 dB

DC to 18 GHz

Maximum Ratings

Operating Temperature	-55°C to 100°C**
Storage Temperature	-55°C to 100°C

**85°C with output into open or short.
Permanent damage may occur if any of these limits are exceeded

Coaxial Connections

IN (50W)	N-Male
OUT	N-Female

Features

- DC to 18 GHz
- precise attenuation
- excellent VSWR, 1.30 typ
- · passivated stainless steel N-type connectors
- unidirectional

Applications

- matching
- instrumentation
- test set-ups
- · high power measurements



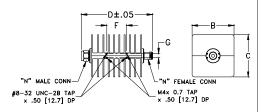
CASE STYLE: GH1788

Connectors Model BW-N10W50+ N-type

+RoHS Compliant

The +Suffix identifies RoHS Compliance. See our web site for RoHS Compliance methodologies and qualifications

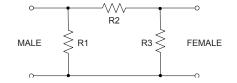
Outline Drawing



Outline Dimensions (inch)

В	С	D	E	F	G	wt.
2.65	2.65	4.50		1.25	.25	grams
67.31	67.31	114.30		31.75	6.35	720.0

Simplified	Electrical	Schematic



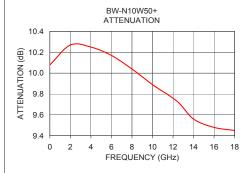
Electrical Specifications at 25°C

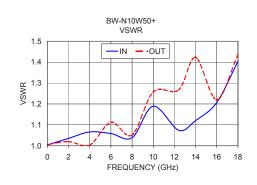
Parameter		Condition (GHz)	Min.	Тур.	Max.	Unit
Frequency Range			DC	_	18	GHz
Attenuation		DC - 18	9.0	10.0	11.0	dB
VSWR	IN	DC - 18	_	_	1.45	.4
	OUT	DC - 18	_	_	1.5	:1
Input Power ¹		DC - 18	_	_	50	W

1. Max. power at 25°C ambient, derate linearly to 20W at 100°C. Peak power 500W max. 5µsec. pulse width, 100Hz PRF, input N-Male. 5W max. at N-Female

Typical Performance Data

Frequency (GHz)	Attenuation (dB)	VSWR (:1)		
		IN	OUT	
0.01	10.08	1.00	1.01	
2.0	10.27	1.04	1.02	
4.0	10.25	1.07	1.00	
6.0	10.17	1.06	1.11	
8.0	10.04	1.04	1.05	
10.0	9.89	1.19	1.26	
12.4	9.73	1.07	1.27	
14.0	9.56	1.12	1.42	
16.0	9.48	1.21	1.22	
18.0	9.45	1.40	1.44	
	0.01 2.0 4.0 6.0 8.0 10.0 12.4 14.0	(GHz) (dB) 0.01 10.08 2.0 10.27 4.0 10.25 6.0 10.17 8.0 10.04 10.0 9.89 12.4 9.73 14.0 9.56 16.0 9.48	(GHz) (dB) (: IN 0.01 10.08 1.00 2.0 10.27 1.04 4.0 10.25 1.07 6.0 10.17 1.06 8.0 10.04 1.04 10.0 9.89 1.19 12.4 9.73 1.07 14.0 9.56 1.12 16.0 9.48 1.21	





A. Performance and quality attributes and conditions not expressly stated in this specification document are intended to be excluded and do not form a part of this specification document. B. Electrical specifications and performance data contained in this specification document are based on Mini-Circuit's applicable established test performance criteria and measurement ins C. The parts covered by this specification document are subject to Mini-Circuits standard limited warranty and terms and conditions (collectively: "Standard Terms"). Durch asset 15:11-12. Ferrormance and updany authorities and contained in this specification document are based on Mini-Circuit's applicable established test performance criteria and measurement instructions. The parts covered by this specification document are subject to Mini-Circuit's standard limited warranty and terms and conditions (collectively, "Standard Terms"); Purchasers of this part are entitled to the rights and benefits contained therein. For a full statement of the Standard Terms and the exclusive rights and remedies thereunder, please visit Mini-Circuits' website at www.minicircuits.com/MCLStore/terms.jsp