Wideband Amplifier

ZX60-23LM-S+

 50Ω 500 to 2000 MHz

The Big Deal

- Ultra-low second harmonic (high IP2)
- Built-in reverse-bias protection
- Cost-effective design



Case Style: GA955

Product Overview

This wideband amplifier is a very low-cost, high-performance 500MHz-2.0GHz device based upon a 50-ohm push-pull design. Built within Mini-Circuits's patented unibody construction, this amplifier features exceptionally low second-order harmonic distortion and is unconditionally stable. It is ideal for a wide range of wireless, small-signal, and lab and test equipment designs.

Key Features

Feature	Advantages						
Ultra-low distortion	This amplifier features excellent second harmonic performance and typical IP2 of 65dBm.						
Wideband versatility	The 500MHz-2.0GHz bandwidth makes this amplifier ideal for a wide range of 50Ω applications, but also suitable as a low-noise amplifier (LNA) for GPS units, wireless cable (MMDS) and wireless LANs, for cellular applications, as well as for lab, instrumentation and test equipment.						
Low cost/high value	The patented Mini-Circuits unibody construction design is unique among amplifiers of its class. In addition, it features 19.0dBm (max) output power in a push/pull configuration, extremely low second-order distortion, a wide bandwidth, and a rugged, connectorized case at a very competitive price point.						

A. Performance and quality attributes and conditions not expressly stated in this specification document are intended to be excluded and do not form a part of this specification document.

B. Electrical specifications and performance data contained in this specification document are based on Mini-Circuit's applicable established test performance criteria and measurement instructions.

C. The parts covered by this specification document are subject to Mini-Circuits standard limited warranty and terms and conditions (collectively, "Standard Terms"); Purchasers of this part are entitled to the rights and benefits contained therein. For a full statement of the Standard Terms and the exclusive rights and remedies thereunder, please visit Mini-Circuits' website at www.ninicircuits.com/MCLStore/terms.jsp

Wideband Amplifier

ZX60-23LM-S+

500 to 2000 MHz 50Ω

Features

- Ultra low harmonic, -65 dBc typ.
- 11V-13V operation
- Good output IP3, 35 dBm typ.
- Unconditionally stable
- Protected by US patent 6,790,049

Applications

- Cellular, CATV,
- LNA for GPS application
- General purpose small signal
- MMDS & Wireless LAN
- Lab
- Instrumentation
- Test Equipment

Case Style: GA955 Connectors Model SMA ZX60-23LM-S+

+RoHS Compliant

The +Suffix identifies RoHS Compliance. See our web site for RoHS Compliance methodologies and qualifications

Maximum Ratings

Input RF Power (no damage)

Operating Temperature

Storage Temperature

DC Voltage

Parameter

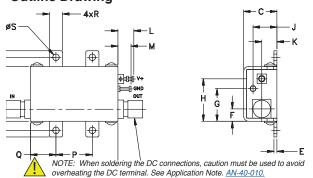
Permanent damage may occur if any of these limits are exceeded.

Electrical Specifications at 25°C

Parameter	Condition (MHz)	Min.	Тур.	Max.	Units		
Frequency Range		500		2000	MHz		
	500	17.0	18.2	_			
Gain	1000	16.5	18.9	_	dB		
Gaill	1500	_	18.4	_	ub		
	2000	_	17.4	_			
	500	_	19.0	_			
Output Power at 1dB compression	1000	18.0	19.6	_	dBm		
Output Fower at Tub compression	1500	_	18.8	_			
	2000 — 17.5						
	500	_	33	_			
	800	_	35	_			
Output third order intercept point IP3*	1000	_	35	_	dBm		
	1500	_	34	_			
	2000	_	31	_			
	500	_	60	_	dBm		
	800	_	60	_			
Output second order intercept point IP2*	1000	_	67	_			
	1500	_	60	_			
	2000	_	69	_			
Noise Figure	500-2000	_	4.0	_	dB		
Input VSWR	800-2000	_	1.5	_	:1		
Output VSWR	800-2000	_	1.4	_	:1		
DC Supply Voltage		11.5	12.0	12.5	V		
Supply Current		_	125	143	mA		

^{*}Two tones, spaced 1 MHz apart, 4 dBm/tone at output.

Outline Drawing



Outline Dimensions (inch)

wt	S	R	Q	Р	N	M	L	K	J	Н	G	F	E	D	С	В	Α
grams	.09	.18	.35	.50	1.00	.18	.22	.21	.33	.59	.45	.17	.04	1.18	.46	.75	1.20
35.00	2.29	4.57	8.89	12.70	25.40	4.57	5.59	5.33	8.38	14.99	11.43	4.32	1.02	29.97	11.68	19.05	30.48

A. Performance and quality attributes and conditions not expressly stated in this specification document are intended to be excluded and do not form a part of this specification document.

B. Electrical specifications and performance data contained in this specification document are based on Mini-Circuit's applicable established test performance criteria and measurement instructions.

C. The parts covered by this specification document are subject to Mini-Circuits standard limited warranty and terms and conditions (collectively, "Standard Terms"); Purchasers of this part are entitled to the rights and benefits contained therein. For a full statement of the Standard Terms and the exclusive rights and remedies thereunder, please visit Mini-Circuits' website at www.minicircuits.com/MCLStore/terms.jsp

Mini-Circuits

REV. B M171494 ED-11699C/2 ZX60-23LM-S+ WZ/CP/AM 181211 Page 2 of 3

Ratings

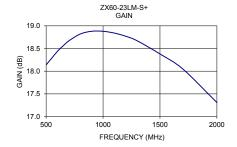
-40°C to 80°C Case

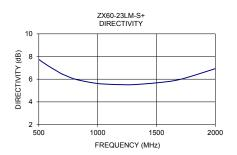
-55°C to 100°C

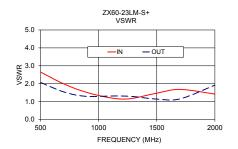
13V

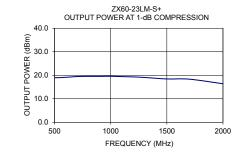
13dBm

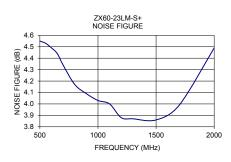
FREQUENCY (MHz)	GAIN (dB)	DIRECTIVITY (dB)	VSWR (:1)		NOISE FIGURE (dB)	POUT at 1dB COMPR. (dBm)	OUTPUT IP3 (dBm)
	12V	12V	IN	OUT	12V	12V	12V
500	18.14	7.74	2.65	2.07	4.55	18.97	32.73
550	18.29	7.38	2.48	1.93	4.53	19.00	33.30
600	18.44	7.05	2.31	1.79	4.49	19.15	33.44
650	18.56	6.74	2.14	1.66	4.44	19.28	33.65
700	18.67	6.45	1.99	1.54	4.34	19.46	34.10
800	18.82	6.03	1.72	1.37	4.17	19.54	34.59
900	18.88	5.79	1.51	1.29	4.09	19.53	34.91
1000	18.88	5.62	1.34	1.29	4.03	19.57	35.05
1100	18.84	5.55	1.21	1.31	4.00	19.43	34.94
1200	18.77	5.52	1.14	1.31	3.88	19.30	34.75
1300	18.67	5.52	1.19	1.28	3.87	19.07	34.61
1500	18.38	5.68	1.47	1.14	3.86	18.43	33.67
1700	18.05	5.98	1.68	1.15	3.99	18.34	32.48
2000	17.31	6.93	1.42	1.92	4.49	16.39	28.56

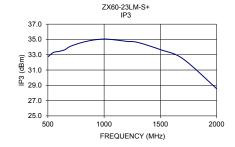


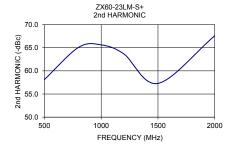


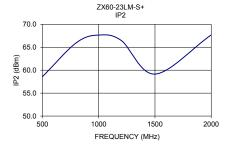












Notes
A. Performance and quality attributes and conditions not expressly stated in this specification document are intended to be excluded and do not form a part of this specification document.

B. Electrical specifications and performance data contained in this specification document are based on Mini-Circuit's applicable established test performance criteria and measurement instructions.

C. The parts covered by this specification document are subject to Mini-Circuits standard limited warranty and terms and conditions (collectively, "Standard Terms"); Purchasers of this part are entitled to the rights and benefits contained therein. For a full statement of the Standard Terms and the exclusive rights and remedies thereunder, please visit Mini-Circuits website at www.minicircuits.com/MCLStore/terms.jsp