Product data sheet Miniature connectors



Product description

Female cable connector, Contacts: 7 (07-a), 6.0-8.0 mm, shieldable, solder, IP67, UL

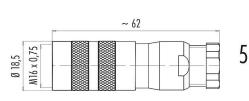
Area Part no. series 423 99 5626 15 07

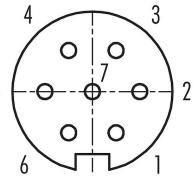
Illustration

Scale drawing

Contact arrangement (Plug-in side)







You can find the assembly instructions on the next page.

Technical data

General features

| Part no. | 99 5626 15 07 |
|---------------------------|---------------------------|
| Connector design | Female cable connector |
| Type standard | DIN EN 61076-2-106 |
| Version | Connector socket straight |
| Connector locking system | screw |
| Termination | solder |
| Degree of protection | IP67 |
| Cross-sectional area | max. 0.75 mm² / AWG 18 |
| Cable outlet | 6.0-8.0 mm |
| Temperature range from/to | -30 °C / 95 °C |
| Mechanical operation | > 500 Mating cycles |
| Weight (g) | 49.81 |
| Customs tariff number | 85369010 |

Electrical parameters

| Rated voltage | 125 V |
|---------------------------|----------------|
| Rated impulse voltage | 800 V |
| Rated current (40 °C) | 5.0 A |
| Insulation resistance | ≥ 10¹⊠ Ω |
| Pollution degree | 1 |
| Overvoltage category | 1 |
| Insulating material group | III |
| EMC compliance | shieldable |
| Shield connection | Shielding ring |
| | |

Material

Housing material

CuZn (Brass nickel plated)



Product data sheet Miniature connectors



Product description

Female cable connector, Contacts: 7 (07-a), 6.0-8.0 mm, shieldable, solder, IP67, UL

Area Part no.

series 423 99 5626 15 07

| Contact body material | PBT (UL94 V-0) |
|-----------------------|--|
| Contact material | CuSn (bronze) |
| Contact plating | Ag (silver) |
| REACH SVHC | CAS 96-45-7 (Imidazolidine-2-thione) CAS 7439-92-1 (Lead) |
| SCIP number | 6f6f0146-0467-4292-8530-ebde79d681dc |
| | |

Authorization/approvals

| Approvals | UL |
|----------------------------|-------------------------|
| Classifications | |
| eCl@ss 11.1 ETIM 9.0 | 27-44-01-02 EC002635 |
| Declarations of conformity | |

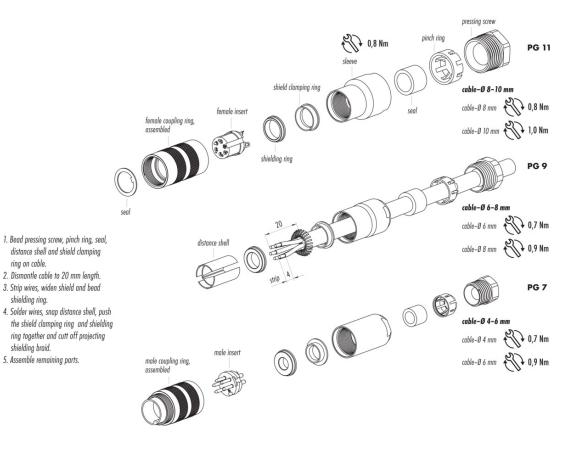
2014/35/EU (EN 60204-1:2018;EN 60529:1991)

Low Voltage Directive

Assembly instructions

ring on cable.

shielding ring.





Product data sheet Miniature connectors



Product description

Female cable connector, Contacts: 7 (07-a), 6.0-8.0 mm, shieldable, solder, IP67, UL

Area Part no. series 423 99 5626 15 07

General Disclaim Notice

The connector must not be plugged or unplugged under load. Non-observance and improper use can result in personal injury.

The connectors have been developed for applications in plant engineering, control and electrical equipment construction. The user is responsible for checking whether the connectors can also be used in other areas of application.

Connectors which are used in circuits with voltages dangerous to the touch may only be installed and used by, or under the supervision of, persons with electrical engineering training, taking into account the applicable regulations and standards.

Plug connectors with enclosure protection IP67 and IP68 are not suitable for use under water. When used outdoors, the plug connectors must be protected separately against corrosion. For further information on the IP protection classes, please refer to the "Technical Information" download centre.

To lock the cable connector with the device connector, the threaded ring is tightened "hand-tight" (approx. 50 cNm).

