

The Future of Cabling is Here...

Combine power, signal, video, air & liquid in a crystal-clear flat cable.

Cicoil high-flex flat cables are the Future of Cabling. Our patented extrusion technology produces the most high performance flat cables available with the you're looking for:



Ultra flexible: Tens of millions of flex cycles in the tightest bend radius applications
 Unlimited variation: Micro size to 400mm wide cables, wires from 4 to 44 gauge, also including fiber


optics, tubing, or coax, so you can get the exact cable you need **Extreme Environments:** Our cables perform from -65°C to +260°C, and under exposure to water, steam, chemicals, and oils





Built-In Flexibility

In addition to the strong, flexible cable jacketing, every Cicoil cable incorporates finely stranded, ultra-flexible wire conductors. Conductors and shields are also specially heat-treated and plated to maximize their flexibility, while providing extremely long flex life in the most demanding applications. Cicoil flat cables are rated for over ten million cycles, and our cables have performed for hundreds of millions of flexing cycles in some of the most demanding robotic, continually flexing equipment applications.



Standard 24 AWG wire has 7 base strands, 'flexible' wire has 19 base strands, while Cicoil High-Flex wire has 66 base strands. All Cicoil wire has base stranding of 40 AWG minimum, versus 36 AWG and larger in other 'flexible' wires.


Standard or Custom Cables

Cicoil's patented extrusion process makes custom cables easy, so you can quickly get the exact cable you want. Try our Online Configurator, where you can design your own cable in minutes and get an immediate drawing and guote!

Check out our many standard cables and assemblies, all available from stock for immediate delivery.



Cicoil can provide complete cable assemblies, with any connectors required by the customer. Every cable assembly is 100% tested by our automated test equipment, so reliability and performance is quaranteed. Our award-winning quality system is certified to ISO 9001 standards, including the strict AS9100 aerospace specification. Cicoil cable assemblies are used on the space shuttle, supersonic missiles, and industrial robotics, in some of the most demanding applications possible. So you can rest assured that your cable assembly will receive the same dedication and care, ensuring reliable, high performance operation.



Visit Cicoil.com to learn more, or call (661) 295-1295 to speak directly to an Application Engineer.
















Page

Table of Contents



| | 3 |
|---|--|
| Motion Series Cable | 4 |
| Motion Series Plus Cable | 5 |
| EZ-Flexx™ Motion Series Plus Cable Hi-Flex Motor Power Cable | 6 7 |
| Hi-Flex Shielded Signal Cable | 8 |
| - | • |
| Data & Video Cables | 9 |
| Cat 5e Ethernet Cable Cat 6a Ethernet Cable | 10 11 |
| Camera Link® Cable | 12 |
| Controlled Impedance Cable | 13 |
| USB Cable | 14 |
| Flexible Coaxial Cable | 15 |
| FireWire Cable HDMI Cable | 16 17 |
| | |
| Unshielded Cables: Multi and Single Conductor | 19 |
| Hi-Flex Unshielded Cable | 20 |
| Hi-Flex, Hi-Temp IDC Ribbon Cable Ultra Flexible Micro IDC Ribbon Cable | 22 23 |
| Flexx-Sil TM Hi-Temp Festoon Cable | 24 |
| Hi-Flex Unshielded Single Conductor Cable | 25 |
| Thermocouple Cable | 26 |
| | |
| Customizing Cicoil Flat Cables | 27 |
| | 27 28 |
| Customizing Cicoil Flat Cables Unlimited Flat Cable Design Online Cable Configurator | |
| Unlimited Flat Cable Design Online Cable Configurator Low Friction Options | 28 29 30 |
| Unlimited Flat Cable Design Online Cable Configurator Low Friction Options StripMount™ Integrated Mounting Strip | 28 29 30 30 |
| Unlimited Flat Cable Design Online Cable Configurator Low Friction Options StripMount™ Integrated Mounting Strip Flat Cables with Tubing | 28 29 30 30 31 |
| Unlimited Flat Cable Design Online Cable Configurator Low Friction Options StripMount™ Integrated Mounting Strip | 28 29 30 30 |
| Unlimited Flat Cable Design Online Cable Configurator Low Friction Options StripMount™ Integrated Mounting Strip Flat Cables with Tubing SuperTuff™ Jacketing | 28 29 30 30 31 31 |
| Unlimited Flat Cable Design Online Cable Configurator Low Friction Options StripMount™ Integrated Mounting Strip Flat Cables with Tubing SuperTuff™ Jacketing Colored Flat Cable Cable End Preparation | 28 29 30 30 31 31 31 31 |
| Unlimited Flat Cable Design Online Cable Configurator Low Friction Options StripMount™ Integrated Mounting Strip Flat Cables with Tubing SuperTuff™ Jacketing Colored Flat Cable | 28 29 30 30 31 31 |
| Unlimited Flat Cable Design Online Cable Configurator Low Friction Options StripMount™ Integrated Mounting Strip Flat Cables with Tubing SuperTuff™ Jacketing Colored Flat Cable Cable End Preparation Cicoil Cable Assemblies Custom Cable Assemblies from Cicoil | 28 29 30 30 31 31 31 31 31 33 |
| Unlimited Flat Cable Design Online Cable Configurator Low Friction Options StripMount™ Integrated Mounting Strip Flat Cables with Tubing SuperTuff™ Jacketing Colored Flat Cable Cable End Preparation Cicoil Cable Assemblies Custom Cable Assemblies from Cicoil Cicoil Cable Technology | 28 29 30 30 31 31 31 31 33 34-35 |
| Unlimited Flat Cable Design Online Cable Configurator Low Friction Options StripMount™ Integrated Mounting Strip Flat Cables with Tubing SuperTuff™ Jacketing Colored Flat Cable Cable End Preparation Cicoil Cable Assemblies Custom Cable Assemblies from Cicoil Cicoil Cable Technology Patented Extrusion Process Key to Flexibility | 28 29 30 30 31 31 31 31 33 34-35 |
| Unlimited Flat Cable Design Online Cable Configurator Low Friction Options StripMount™ Integrated Mounting Strip Flat Cables with Tubing SuperTuff™ Jacketing Colored Flat Cable Cable End Preparation Cicoil Cable Assemblies Custom Cable Assemblies from Cicoil Cicoil Cable Technology | 28 29 30 30 31 31 31 31 33 34-35 |
| Unlimited Flat Cable Design Online Cable Configurator Low Friction Options StripMount™ Integrated Mounting Strip Flat Cables with Tubing SuperTuff™ Jacketing Colored Flat Cable Cable End Preparation Cicoil Cable Assemblies Custom Cable Assemblies from Cicoil Cicoil Cable Technology Patented Extrusion Process Key to Flexibility Top 10 Reasons to Use Flat Cable | 28 29 30 30 31 31 31 31 33 34-35 |
| Unlimited Flat Cable Design Online Cable Configurator Low Friction Options StripMount™ Integrated Mounting Strip Flat Cables with Tubing SuperTuff™ Jacketing Colored Flat Cable Cable End Preparation Cicoil Cable Assemblies Custom Cable Assemblies from Cicoil Cicoil Cable Technology Patented Extrusion Process Key to Flexibility Top 10 Reasons to Use Flat Cable Flat Cable vs Round Cable Flexx-Sil™ Cable Technology Cleanroom Cables Outgassing Performance | 28 29 30 30 31 31 31 31 33 34-35 37 38 38 39 |
| Unlimited Flat Cable Design Online Cable Configurator Low Friction Options StripMount™ Integrated Mounting Strip Flat Cables with Tubing SuperTuff™ Jacketing Colored Flat Cable Cable End Preparation Cicoil Cable Assemblies Custom Cable Assemblies from Cicoil Cicoil Cable Technology Patented Extrusion Process Key to Flexibility Top 10 Reasons to Use Flat Cable Flat Cable vs Round Cable Flexx-Sil™ Cable Technology Cleanroom Cables Outgassing Performance Cicoil Flat Cables vs Alternatives | 28 29 30 30 31 31 31 33 34-35 37 38 38 39 40 41 42-49 |
| Unlimited Flat Cable Design Online Cable Configurator Low Friction Options StripMount™ Integrated Mounting Strip Flat Cables with Tubing SuperTuff™ Jacketing Colored Flat Cable Cable End Preparation Cicoil Cable Assemblies Custom Cable Assemblies from Cicoil Cicoil Cable Technology Patented Extrusion Process Key to Flexibility Top 10 Reasons to Use Flat Cable Flat Cable vs Round Cable Flexx-Sil™ Cable Technology Cleanroom Cables Outgassing Performance Cicoil Flat Cables vs Alternatives Harsh Environments Bend Radius and Life Cycles | 28 29 30 30 31 31 31 33 34-35 37 38 38 39 40 41 42-49 50-51 |
| Unlimited Flat Cable Design Online Cable Configurator Low Friction Options StripMount™ Integrated Mounting Strip Flat Cables with Tubing SuperTuff™ Jacketing Colored Flat Cable Cable End Preparation Cicoil Cable Assemblies Custom Cable Assemblies from Cicoil Cicoil Cable Technology Patented Extrusion Process Key to Flexibility Top 10 Reasons to Use Flat Cable Flat Cable vs Round Cable Flexx-Sil™ Cable Technology Cleanroom Cables Outgassing Performance Cicoil Flat Cables vs Alternatives Harsh Environments Bend Radius and Life Cycles Certifications and Approvals | 28 29 30 30 31 31 31 31 33 34-35 37 38 38 39 40 41 42-49 50-51 52 |
| Unlimited Flat Cable Design Online Cable Configurator Low Friction Options StripMount™ Integrated Mounting Strip Flat Cables with Tubing SuperTuff™ Jacketing Colored Flat Cable Cable End Preparation Cicoil Cable Assemblies Custom Cable Assemblies from Cicoil Cicoil Cable Technology Patented Extrusion Process Key to Flexibility Top 10 Reasons to Use Flat Cable Flat Cable vs Round Cable Flexx-Sil™ Cable Technology Cleanroom Cables Outgassing Performance Cicoil Flat Cables vs Alternatives Harsh Environments Bend Radius and Life Cycles | 28 29 30 30 31 31 31 33 34-35 37 38 38 39 40 41 42-49 50-51 |

Table of Contents / p1of1 / 2021-08-25



Cicoil - A History of Innovation

Cicoil Invents the Ribbon Cable

Cicoil was founded in 1956 with an innovative new product for the early mainframe computers - the flat ribbon cable. The ribbon cable allowed companies like IBM to replace bulky, stiff round cables with sleek, flexible ribbon cables. Cicoil's innovative engineers figured out how to use a new material, silicone rubber, to 'mold' a flat cable containing multiple conductors of the same size. Named ribbon cables, variations



of these flat cables are still used today in most computers, printers, and many electronic devices...

Cicoil's ribbon cables helped America put a man on the moon, as the lightweight cables were integral to the first space walk in 1965, and the Lunar landing in 1969. In the decades that followed, Cicoil flat cables have performed on every US fighter jet, most commercial airplanes, and in many demanding missile and land-based applications





Flexx-Sil™ Material and Patented Extrusion Process


Servo-controlled automation systems need cables that are able to continuously flex for millions of cycles, are lightweight, and that fit in increasingly compact spaces. To meet these new needs, Cicoil developed a new extrusion process, able to make continuous lengths of flat cable with a unique, crystal clear material named Flexx-Sil™. Representing a quantum leap from Cicoil's original molded flat cables, the new Flexx-Sil™ material and extrusion process created a wide variety of high performance, cost-effective flat cable solutions for the semiconductor, motion control and medical automation industries worldwide.



Cicoil Today - Innovating for the Future

Cicoil continues its proud history of innovation, with the company's automated, stateof-the-art facility in Valencia, California. By implementing the latest lean manufacturing production techniques, Cicoil continues to design and manufacture the highest quality products, with fast, responsive lead times for our customers. Our efforts have earned numerous customer and industry awards for quality, delivery, and continuous improvement, and our continued R&D has resulted in multiple US and worldwide patents.








Cicoil cables perform flawlessly in mission-critical applications in the Aerospace, Semiconductor, Medical, and Factory Automation industries. When you need high performance cable solutions, Cicoil is 'The Clear Choice.'





- Halogen Free & Flame Retardant
- Available from Stock
- Available as Bulk Cable or Complete Assemblies

Tailor Your Order

To create a custom version of any standard cable, call our engineers at 661-295-1295.

Low Friction Options

When cables need to be stacked together, or where a lower friction surface is desired, Cicoil features two low-friction cable finishes: GlideRite™ and SlideRite™. View on Page 30.

Motion Control Cables

Ideal for high performance motion applications, shielded power and signal conductors are combined into a single, high-flexibility cable. Available in 1, 2 or 3 servo axis versions, in multiple power ratings for all standard rotary and linear servo motors. Due to the flat construction, a cable carrier is often not needed. Cables are available in continuous lengths, or as cable assemblies, complete with connectors.

| Motion Series Cable | 4 |
|------------------------------------|----|
| Motion Series Plus Cable | 5 |
| EZ-Flexx™ Motion Series Plus Cable | 6 |
| Hi-Flex Motor Power Cable | 7 |
| Hi-Flex Shielded Signal Cable | 8 |
| Low Friction Options | 30 |

Motion Control / p1of1 / 2021-08-25



Motion Series Cable

- Ideal for Hi-Flex Motion Applications
- Designed for 1KW, 2KW and 3KW Servo Motors
- Shielded Power and Signal Wires for 1, 2 or 3 Servo Axes
- Halogen Free Flame Retardant (HFFR)

Cicoil's Motion Series cable is available in three designs for 1, 2 or 3 axes of servo motion with multiple power ratings. Each Motion Series cable incorporates four shielded power cables and eight signal cables for each axis of motion. The Flexx-Sil™ encapsulation provides a solid, one-piece construction that creates a highly durable, flexible flat cable package.



Cable

| Power Amp | | No. of | Conductor Gauge | | Dimensions [inches] | | Part |
|-----------|---------------------|------------|-----------------|------------|---------------------|-----------|-----------|
| Rating | Rating ¹ | Axes | Power | Signal | Width | Height | Number |
| | | 1 | 22 AWG/4c | 28 AWG/8c | 0.85 | 0.10 | MC-1000-1 |
| 1KW | 8 | 2 | 22 AWG/8c | 28 AWG/16c | 1.68 | 0.10 | MC-1000-2 |
| | 3 | 22 AWG/12c | 28 AWG/24c | 2.52 | 0.10 | MC-1000-3 | |
| | | 1 | 18 AWG/4c | 28 AWG/8c | 0.95 | 0.14 | MC-2000-1 |
| 2KW | 15 | 2 | 18 AWG/8c | 28 AWG/16c | 1.89 | 0.14 | MC-2000-2 |
| | | 3 | 18 AWG/12c | 28 AWG/24c | 2.83 | 0.14 | MC-2000-3 |
| | | 1 | 14 AWG/4c | 28 AWG/8c | 1.10 | 0.20 | MC-3000-1 |
| 3KW | 27 | 2 | 14 AWG/8c | 28 AWG/16c | 2.19 | 0.20 | MC-3000-2 |
| | | 3 | 14 AWG/12c | 28 AWG/24c | 3.27 | 0.20 | MC-3000-3 |

1. Amp rating is the maximum value for each conductor at room temperature of 70°F (21°C). Amp rating decreases as

Cable Assemblies

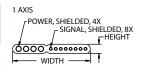


Please contact Cicoil for other connectors and length options.

| Cable Length (feet) | Part Number Addition |
|------------------------|-------------------------|
| 3 | -CA003 |
| 6 | -CA006 |
| 12 | CA012 |

- 1. Append onto base cable Part Number for complete assembly. Example: MC-1000-1-CA003
- 2. Connector ratings may differ from cable ratings; refer to manufacturer specifications.

Dimensions



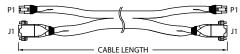
2 AXES

(OOO) OOO) - WIDTH

3 AXES

OOOOOOOOOO

Assembly Dimensions



Connectors

· Signal (J1): D-Sub 9-Pin, P/N L717-DB25P Shell P/N 5748677-3

Options

| Wire Gauge | Power (P1) |
|------------|---|
| 18-22 | Tin Contacts - TE, P/N 770904-1 9-Pos Housing - TE, P/N 172169-1 |
| 14 | Gold Contacts - MOLEX, P/N 02-09-6110 15-Pos Housing - MOLEX, P/N 19-09-2159 |

Cable Specifications

All engineering values are nominal and subject to change.

Mechanical

Conductors: Ultra flexible, finely stranded, tinned copper

Shielding: Ultra flexible, braided shields, with 90% nominal coverage

Minimum Bend Radius:

- 6x cable height for intermediate flex
- 10x cable height for continuous flex

Flex Life: 10,000,000 cycles nominal Outer Jacket Durometer Rating: 65 (Shore A)

Environmental

Temperature Rating: -104°C to +165°C

Moisture Rating: Submersible, Salt Water Resistant

Cleanroom Rating: Class 1, Zero Particulates

Extreme Environments: Sunlight, UV Light, Alcohol, Chemical and Oil Resistant

Outer Jacket Dielectric Strength: 450 volts/mil (17.7 kv/mm)

See Electrical Rating Chart on Page 53

| <u> </u> | |
|---------------------------------------|---|
| Unlimited Cable Design | 2 |
| Low Friction Options | 3 |
| StripMount™ Integrated Mounting Strip | 3 |
| Integrated Tubing | 3 |
| SuperTuff™ Jacket | 3 |
| Colored Jacketing | 3 |
| Strip and Tin Cable Ends | 3 |
| Complete Assembly | 3 |
| | |

Page



Motion Series Plus Cable

- Ideal for Hi-Flex Motion Applications
- Shielded Power and Signal Wires in a Compact Flat Cable
- For 1, 2 or 3 Servo Axes
- Halogen Free Flame Retardant (HFFR)

Cicoil's Motion Series Plus cable is available in a single axis design that may be ganged for 1, 2 or 3 axes servo motion. Each Motion Series Plus cable integrates 6 power conductors and 20 signal wires in a compact flat cable measuring just 0.75" wide by 0.2" thick. The Flexx-Sil™ encapsulation provides a solid, one-piece construction that creates a highly durable, flexible flat cable package.



Cable

| Amp | No. of | Conduct | or Gauge | Dimensio | Dimensions [inches] | |
|---------------------|--------|-------------|--------------|----------|---------------------|------------|
| Rating ¹ | Axes | Power | Signal | Width | Height | Number |
| | 1 | 22 AWG/3 pr | 28 AWG/10 pr | 0.75 | 0.20 | MCP-2000-1 |
| 8 | 2 | 22 AWG/6 pr | 28 AWG/20 pr | 1.50 | 0.20 | MCP-2000-2 |
| | 3 | 22 AWG/9 pr | 28 AWG/30 pr | 2.25 | 0.20 | MCP-2000-3 |

Notes

 $1. \ \, Amp\ rating\ is\ the\ maximum\ value\ for\ each\ power\ conductor\ at\ room\ temperature\ of\ 70^{\circ}F\ (21^{\circ}C).\ \, Amp\ rating\ decreases$ as temperature increases.

Cable Assemblies



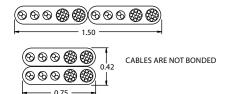
| Cable Length (feet) | Part Number Addition |
|------------------------|-------------------------|
| 3 | -CA003 |
| 6 | -CA006 |
| 12 | -CA012 |

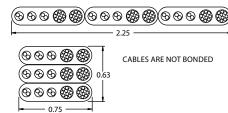
Notes

- 1. Append onto base cable Part Number for complete assembly. Example: MCP-2000-1-CA003
- 2. Connector ratings may differ from cable ratings; refer to manufacturer specifications.

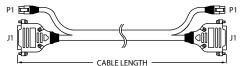
Dimensions

MOTOR POWER & AUX (22 AWG TWISTED PAIR SHIELDED) X3 (6) 6) 6) 68 0.21 MOTOR FEEDBACK & AUX (28 AWG, TWISTED PAIR SHIELDED X5) X2





connectors and length options **Assembly Dimensions**



- Power (P1): Tin Contact TE, P/N 770904-1 9-Pos Housing - TE, P/N 172169-1
- Signal (J1): 25-Pin Amphenol, P/N L717-DB25P Metallized Shell - TE, P/N 5748677-3

Cable Specifications

All engineering values are nominal and subject to change.

Mechanical

Conductors: Ultra flexible, finely stranded, tinned copper

Shielding: Ultra flexible, braided shields, with 90% nominal coverage

Minimum Bend Radius:

- 6x cable height for intermediate flex
- 10x cable height for continuous flex Flex Life: 10,000,000 cycles nominal

Outer Jacket Durometer Rating: 65 (Shore A)

Environmental

Temperature Rating: -104°C to +165°C

Moisture Rating: Submersible, Salt Water Resistant

Cleanroom Rating: Class 1, Zero Particulates

Extreme Environments: Sunlight, UV Light, Alcohol, Chemical and Oil Resistant

Motion Series Plus / p1of1 / 2021-08-25

Electrical

Outer Jacket Dielectric Strength: 450 volts/mil (17.7 kv/mm)

See Electrical Rating Chart on Page 53


Options Page Unlimited Cable Design 28 30 Low Friction Options StripMount™ Integrated Mounting Strip 30 Integrated Tubing 31 SuperTuff™ Jacket 31 Colored Jacketing 31 Strip and Tin Cable Ends 31 Complete Assembly



EZ-Flexx™ Motion Series Plus

- Ideal for Hi-Flex Motion Applications
- Shielded Power and Signal Wires in a Compact Flat Cable
- For 1, 2 or 3 Servo Axes
- Rated for More Than 10 Million Flexing Cycles
- Easy to Separate and Strip
- Halogen Free Flame Retardant (HFFR)

Cicoil's EZ-Flexx™ Motion Series Plus cable is available in a single axis design that may be ganged for 1, 2 or 3 axes servo motion. Each EZ-Flexx™ Motion Series Plus cable integrates 6 power conductors and 20 signal wires in a compact flat cable measuring just 0.84" wide by 0.19" thick. The Flexx-Sil™ encapsulation provides a solid, one-piece construction that creates a highly durable, flexible flat cable package.



Cable

| Amp No. of | | No. of Conductor Gauge | | Dimensions [inches] | | Part | |
|---------------------|------|--------------------------|--------------|--------------------------|--------|------------|--|
| Rating ¹ | Axes | Power | Signal | Width | Height | Number | |
| | 1 | 22 AWG/3 pr | 28 AWG/10 pr | 0.84 | 0.19 | MCZ-1000-1 | |
| 8 | 2 | 22 AWG/6 pr 28 AWG/20 pr | | MCZ-1000-2 | | | |
| | 3 | 22 AWG/9 pr | 28 AWG/30 pr | See Dimensional Drawings | | MCZ-1000-3 | |

1. Amp rating is the maximum value for each power conductor at room temperature of 70°F (21°C). Amp rating decreases as temperature increases.

Part Number

Cable Assemblies



| (feet) | Addition |
|--------|----------|
| 3 | -CA003 |
| 6 | -CA006 |
| 12 | -CA012 |
| | |


Cable Length

Notes

- 1. Append onto base cable Part Number for complete assembly Example: MCZ-1000-1-CA003
- 2. Connector ratings may differ from cable ratings; refer to manufacturer specifications.

Dimensions

Cable axes are not bonded, so may be grouped laterally or in stacked positions as shown below.



2 AXES





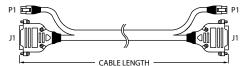
3 AXES





connectors and length options **Assembly Dimensions**

Please contact Cicoil for other



- Power (P1): Tin Contact TE, P/N 770904-1 9-Pos Housing - TE, P/N 172169-1
- · Signal (J1): 25-Pin Amphenol, P/N L717-DB25P Metallized Shell - TE, P/N 5748677-3

Cable Specifications

All engineering values are nominal and subject to change.

Mechanical

Conductors: Ultra flexible, finely stranded, tinned copper Shielding: Ultra flexible, braided shields, with 90% nominal coverage

Minimum Bend Radius:

- 6x cable height for intermediate flex
- 10x cable height for continuous flex

Flex Life: 10,000,000 cycles nominal

Outer Jacket Durometer Rating: 65 (Shore A)

Environmental

Temperature Rating: -104°C to +165°C

Moisture Rating: Submersible, Salt Water Resistant

Cleanroom Rating: Class 1, Zero Particulates

Extreme Environments: Sunlight, UV Light, Alcohol, Chemical and Oil Resistant

Outer Jacket Dielectric Strength: 450 volts/mil (17.7 kv/mm)

| Options | Page |
|---------------------------------------|------|
| Unlimited Cable Design | 28 |
| Low Friction Options | 30 |
| StripMount™ Integrated Mounting Strip | 30 |
| Integrated Tubing | 31 |
| SuperTuff™ Jacket | 31 |
| Colored Jacketing | 31 |
| Strip and Tin Cable Ends | 3 |
| Complete Assembly | 34 |



Hi-Flex Motor Power Cable

- Ideal for Hi-Flex Servo Power Applications
- Rated for More Than 10 Million Flexing Cycles
- 4 Power Conductors in Shielded and Unshielded Versions
- Halogen Free Flame Retardant (HFFR)

Cicoil's line of Hi-Flex Motor Cables provides the advantages of all Cicoil flexible flat cables in a standard, low-cost package. Ultraflexible, finely stranded wire conductors are used for maximum flexibility and long life in dynamic, flexing applications. Shielded conductors add tinned copper braiding over PFA insulation. Cicoil's patented extrusion process encapsulates the wire conductors in a crystal clear, flexible, yet extremely durable insulation.



Cable

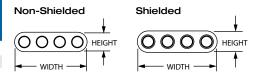
| | Amp Volts DC | | Conductor | Dimensio | ns [inches] | Part |
|--------------|---------------------|----------|-----------|----------|-------------|------------------|
| | Rating ¹ | VOILS DC | Gauge | Width | Height | Number |
| | 7 | 12,000 | 24 AWG | 0.27 | 0.09 | 969M101-24-4-MC |
| | 8 | 18,000 | 22 AWG | 0.32 | 0.11 | 969M101-22-4-MC |
| | 10 | 18,000 | 20 AWG | 0.36 | 0.12 | 969M101-20-4-MC |
| þ | 15 | 20,000 | 18 AWG | 0.43 | 0.14 | 969M101-18-4-MC |
| Non-Shielded | 19 | 20,000 | 16 AWG | 0.48 | 0.15 | 969M101-16-4-MC |
| Shie | 27 | 20,000 | 14 AWG | 0.61 | 0.19 | 969M101-14-4-MC |
| Ę. | 36 | 20,000 | 12 AWG | 0.75 | 0.24 | 969M101-12-4-MC |
| ž | 47 | 20,000 | 10 AWG | 0.92 | 0.29 | 969M101-10-4-MC |
| | 65 | 20,000 | 8 AWG | 1.26 | 0.35 | 969M101-8-4-MC |
| | 95 | 20,000 | 6 AWG | 1.47 | 0.40 | 969M101-6-4-MC |
| | 125 | 20,000 | 4 AWG | 1.77 | 0.47 | 969M101-4-4-MC |
| | 7 | 12,000 | 24 AWG | 0.36 | 0.12 | 969M101-24-4-SMC |
| | 8 | 18,000 | 22 AWG | 0.41 | 0.13 | 969M101-22-4-SMC |
| 73 | 10 | 18,000 | 20 AWG | 0.45 | 0.14 | 969M101-20-4-SMC |
| Shielded | 15 | 20,000 | 18 AWG | 0.52 | 0.16 | 969M101-18-4-SMC |
| Jiel | 19 | 20,000 | 16 AWG | 0.57 | 0.17 | 969M101-16-4-SMC |
| S | 27 | 20,000 | 14 AWG | 0.70 | 0.21 | 969M101-14-4-SMC |
| | 36 | 20,000 | 12 AWG | 0.84 | 0.26 | 969M101-12-4-SMC |
| | 47 | 20,000 | 10 AWG | 1.01 | 0.31 | 969M101-10-4-SMC |

Notes

1. Amp rating is the maximum value for each conductor at room temperature of 70°F (21°C). Amp rating decreases as temperature increases.

| Wire Gauge | Power Connector (P1) |
|------------|---|
| 22-24 | Tin Contacts - TE, P/N 770902-1; 9-Pos Housing - TE, P/N 172169-1 |
| 16-20 | Tin Contacts - TE, P/N 171639-1; 9-Pos Housing - TE, P/N 172169-1 |
| 14 | Gold Contacts - MOLEX, P/N 02-09-6110; 9-Pos Housing - MOLEX, P/N 3092092 |
| 4-10 | Ring Lugs - Typical |

Dimensions



Cable Assemblies

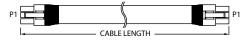


Please contact Cicoil for other connectors and length options.

| Cable Length (feet) | Part Number Addition |
|---------------------|----------------------|
| 3 | -CA003 |
| 6 | -CA006 |
| 12 | -CA012 |

- 1. Append onto base cable Part Number for complete assembly. Example: 969M101-24-4-MC-CA003
- 2. Connector ratings may differ from cable ratings; refer to manufacturer specifications.

Assembly Dimensions



Connectors

See Table to the left

Cable Specifications

All engineering values are nominal and subject to change.

Conductors: Ultra flexible, finely stranded, Shielding: Ultra flexible, braided shields, with 90% nominal coverage

Minimum Bend Radius:

Mechanical

- 6x cable height for intermediate flex
- 10x cable height for continuous flex Flex Life: 10,000,000 cycles nominal

Outer Jacket Durometer Rating: 65 (Shore A)

Environmental

Temperature Rating: -104°C to +165°C

Moisture Rating: Submersible, Salt Water Resistant Cleanroom Rating: Class 1, Zero Particulates

Extreme Environments: Sunlight, UV Light, Alcohol, Chemical and Oil Resistant

Outer Jacket Dielectric Strength: 450 volts/mil (17.7 kv/mm)

| Options | Page |
|---------------------------------------|------|
| Unlimited Cable Design | 28 |
| Low Friction Options | 30 |
| StripMount™ Integrated Mounting Strip | 30 |
| Integrated Tubing | 31 |
| SuperTuff™ Jacket | 31 |
| Colored Jacketing | 31 |
| Strip and Tin Cable Ends | 31 |
| Complete Assembly | 34 |
| | |



Hi-Flex Shielded Signal Cable

- Ideal for High Performance Data Transmission Applications
- Ultra Flexible for Confined Area and Continuous Motion
- Twisted Shielded Signal Pairs for Excellent EMI/RFI Protection
- Halogen Free Flame Retardant (HFFR)

Cicoil's Hi-Flex Shielded Signal cables are ideal for the most demanding data transmission applications. Cicoil's patented extrusion process allows individually shielded pairs to be placed in a highly flexible flat profile, while exceeding electrical and signal requirements. These flat cable designs are an excellent alternative to bulky round and stiffer PVC or Teflon flat cable designs.



Cable

| Conductor | Conductor Amp Pating 1 | | Dimensions [inches] | | Part | |
|-----------|-------------------------|--------------|---------------------|--------|-----------------|--|
| Gauge | Amp Rating ¹ | No. of Pairs | Width | Height | Number | |
| | | 1 | 0.12 | 0.12 | 969M101-28-1TPS | |
| 28 AWG | 5 | 2 | 0.21 | 0.12 | 969M101-28-2TPS | |
| 20 AWG | 5 | 3 | 0.31 | 0.12 | 969M101-28-3TPS | |
| | | 5 | Ø0.21 | Ø0.21 | 969M101-28-5TPS | |
| | | 1 | 0.13 | 0.13 | 969M101-26-1TPS | |
| 26 AWG | 6 | 2 | 0.23 | 0.13 | 969M101-26-2TPS | |
| | | 3 | 0.32 | 0.13 | 969M101-26-3TPS | |
| | 7 | 1 | 0.14 | 0.14 | 969M101-24-1TPS | |
| 24 AWG | | 2 | 0.25 | 0.14 | 969M101-24-2TPS | |
| | | 3 | 0.36 | 0.14 | 969M101-24-3TPS | |
| | | 1 | 0.15 | 0.15 | 969M101-22-1TPS | |
| 22 AWG | 8 | 2 | 0.27 | 0.15 | 969M101-22-2TPS | |
| | | 3 | 0.40 | 0.15 | 969M101-22-3TPS | |
| | 15 | 1 | 0.21 | 0.21 | 969M101-18-1TPS | |
| 18 AWG | | 2 | 0.38 | 0.21 | 969M101-18-2TPS | |
| | | 3 | 0.56 | 0.21 | 969M101-18-3TPS | |

1. Amp rating is the maximum value for each conductor at room temperature of 70°F (21°C). Amp rating decreases as temperature increases.

Cable Assemblies



| Please contact Cicoil for other |
|---------------------------------|
| connectors and length options. |

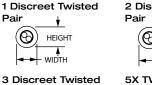
| Cable Length (feet) | Part Number Addition |
|------------------------|-------------------------|
| 3 | -CA003 |
| 6 | -CA006 |
| 12 | -CA012 |

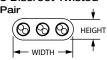
Notes

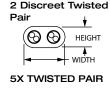
- 1. Append onto base cable Part Number for complete assembly. Example: 969M101-28-1TPS-CA003
- 2. Connector ratings may differ from cable ratings; refer to manufacturer specifications.

Shielded Signal / p1of1 / 2021-08-25

Dimensions



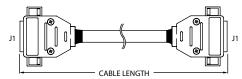






Assembly Dimensions

Options



Connectors

| Wire Gauge | Signal (J1) |
|------------|--|
| 28 | 25-Pin - Amphenol, P/N L717-DB25P Metallized Shell - TE, P/N 5748677-3 |
| 22-26 | Gold Contacts - TE, P/N 745254-2 25-Pos D-SUB Housing - TE, P/N 5205208-1 |
| 18 | Gold Contacts - MOLEX, P/N 02-09-6110 9-Pos Housing - MOLEX, P/N 3092092 |

Cable Specifications

All engineering values are nominal and subject to change.

Mechanical

Conductors: Ultra flexible, finely stranded, tinned copper

Shielding: Ultra flexible, braided shields, with 90% nominal coverage

Minimum Bend Radius:

- 6x cable height for intermediate flex
- 10x cable height for continuous flex

Flex Life: 10,000,000 cycles nominal

Outer Jacket Durometer Rating: 65 (Shore A)

Environmental

Temperature Rating: -104°C to +165°C

Moisture Rating: Submersible, Salt Water Resistant

Cleanroom Rating: Class 1, Zero Particulates

Extreme Environments: Sunlight, UV Light, Alcohol, Chemical and Oil Resistant

Electrical

Outer Jacket Dielectric Strength: 450 volts/mil (17.7 kv/mm)

See Electrical Rating Chart on Page 53

| Unlimited Cable Design | 2 |
|---------------------------------------|----|
| Low Friction Options | 3 |
| StripMount™ Integrated Mounting Strip | 3 |
| Integrated Tubing | 3 |
| SuperTuff™ Jacket | 3 |
| Colored Jacketing | 3 |
| Strip and Tin Cable Ends | 3 |
| Complete Assembly | 3. |
| | |

Page





- Halogen Free & Flame Retardant
- Available from Stock
- Available as Bulk Cable or Complete Assemblies

Tailor Your Order

To create a custom version of any standard cable, call our engineers at 661-295-1295.

Low Friction Options

When cables need to be stacked together, or where a lower friction surface is desired, Cicoil features two low-friction cable finishes: GlideRite™ and SlideRite™. View on Page 30.

Data & Video Cables

Video/data communications cables using standard industry protocols in a flat, flexible package. Due to Cicoil's patented Flexx-Sil™ jacketing, these cables feature superior durability in harsh environments and long cycle life in dynamic, flexing applications. Cables are available in continuous lengths, or as cable assemblies, complete with connectors.

| Cat 5e Ethernet Cable | 10 |
|----------------------------|----|
| Cat 6a Ethernet Cable | 11 |
| Camera Link® Cable | 12 |
| Controlled Impedance Cable | 13 |
| USB Cable | 14 |
| Flexible Coaxial Cable | 15 |
| FireWire Cable | 16 |
| HDMI Cable | 17 |
| Low Friction Options | 30 |



Cat 5e Ethernet Cable

- Ideal for Motion and Harsh Environment Applications
- Exceeds ANSI/TIA/EIA-568-A and TIA/EIA-568-B Cat 5e Specs
- Supporting Data Rates to 1 Gb/second
- Halogen Free Flame Retardant (HFFR)

Cicoil's Cat 5e Ethernet Cable meets the increased demand of professionals who need a rugged, reliable, portable, flexible and harsh environment ready network cable solution. Cicoil's patented extrusion process allows individually shielded wires to be placed in a highly flexible flat profile for clear, high speed data transmission.



Cable

| Amp No. of Pai | | Conductor | Cross-Section | Dimensions [inches] | | | Part |
|---------------------|---------------|-----------|---------------|---------------------|--------|----------|--------|
| Rating ¹ | INU. UI Falis | Gauge | Profile | Width | Height | Diameter | Number |
| | 4 | 30 AWG | Flat | 0.45 | 0.14 | _ | DC-500 |
| 3 | 4 | 28 AWG | Round | _ | _ | 0.21 | DC-501 |

1. Amp rating is the maximum value for each conductor at room temperature of 70°F (21°C). Amp rating decreases as temperature increases.

Cable Assemblies



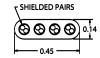
| Cable Length | Part Number |
|--------------|-------------|
| (feet) | Addition |
| 3 | -CA003 |
| 6 | -CA006 |
| 12 | -CA012 |

Please contact Cicoil for other connectors and length options.

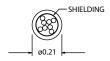
- 1. Append onto base cable Part Number for complete assembly Example: DC-500-CA003
- 2. Connector ratings may differ from cable ratings; refer to manufacturer specifications.

Dimensions

Flat Section



Round Section



Color Code - DC-501 a. BRN/WHI with BRN stripe b. ORG/WHI with ORG stripe c. GRN/WHI with GRN stripe d.BLU/WHI with BLU stripe

Assembly Dimensions



Cable Specifications

All engineering values are nominal and subject to change.

Ethernet 5e / p1of1 / 2021-08-25

Mechanical

Conductors: Ultra flexible, finely stranded, tinned copper

Shielding: Ultra flexible, braided shields, with 90% nominal coverage

Minimum Bend Radius:

- 6x cable height/diameter for intermediate flex
- 10x cable height/diameter for continuous flex Flex Life: 10,000,000 cycles nominal

Outer Jacket Durometer Rating: 65 (Shore A)

Environmental

Temperature Rating: -104°C to +165°C

Moisture Rating: Submersible, Salt Water Resistant

Clean Room Rating: Class 1, Zero Particulates

Extreme Environments: Sunlight, UV Light, Alcohol, Chemical and Oil Resistant

Outer Jacket Dielectric Strength: 450 volts/mil (17.7 kv/mm)

| Options | Page |
|---------------------------------------|------|
| Unlimited Cable Design | 28 |
| Low Friction Options | 30 |
| StripMount™ Integrated Mounting Strip | 30 |
| Integrated Tubing | 3 |
| SuperTuff™ Jacket | 3 |
| Colored Jacketing | 3 |
| Strip and Tin Cable Ends | 3 |
| Complete Assembly | 34 |
| | |



Cat 6A Ethernet Cable

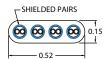
- 500 MHz Performance Speeds
- Ideal for 100BASE-TX and 10GBASE-T (10-Gigabit Ethernet)
- Rated for More than 10 Million Flexing Cycles
- Exceptional EMI/RFI Suppression
- Rated for Temperatures from -104°C to +165°C
- Halogen Free Flame Retardant (HFFR)

Cicoil's Cat 6A Ethernet Cable meets the increased demands of professionals who need a rugged, flexible and high performance Ethernet cable solution. Cicoil's patented extrusion process allows individually shielded, twisted pairs to be placed in a flexible flat profile for high speed data transmission, with exceptional EMI/ RFI suppression. Cicoil's Cat 6A Flat Cable delivers the ultimate in electrical performance, extreme ruggedness, and a Flex rating of over 10 Million cycles.



Cable

| Amn Dating | Conductor Cours | No of Daire | Dimensio | Part | |
|-------------------------|-----------------|--------------|----------|-----------|--------|
| Amp Rating ¹ | Conductor Gauge | No. of Pairs | Width | th Height | Number |
| 1.4 | 28 AWG | 4 | 0.52 | 0.15 | DC-601 |



Wiring Diagram

Dimensions

1. Amp rating is the maximum value for each conductor at room temperature of 70°F (21°C). Amp rating decreases as

Cable Assemblies



| Cable Length (feet) | Part Number Addition |
|------------------------|-------------------------|
| 3 | -CA003 |
| 6 | -CA006 |
| 12 | -CA012 |

Please contact Cicoil for other connectors and length options

- 1. Append onto base cable Part Number for complete assembly. Example: DC-601-CA003
- 2. Connector ratings may differ from cable ratings; refer to manufacturer specifications.



Assembly Dimensions



Connectors

Signal (J1): RJ45

Cable Specifications

All engineering values are nominal and subject to change.

Mechanical

Conductors: Ultra flexible, finely stranded, tinned copper

Shielding: Ultra flexible, braided shields, with 90% nominal coverage

Minimum Bend Radius:

- 6x cable height for intermediate flex
- 10x cable height for continuous flex Flex Life: 10,000,000 cycles nominal

Outer Jacket Durometer Rating: 65 (Shore A)

Environmental

Temperature Rating: -104°C to +165°C

Moisture Rating: Submersible, Salt Water Resistant

Cleanroom Rating: Class 1, Zero Particulates

Extreme Environments: Sunlight, UV Light, Alcohol, Chemical and Oil Resistant

Ethernet 6A / p1of1 / 2021-08-25

Outer Jacket Dielectric Strength: 450 volts/mil (17.7 kv/mm)

See Electrical Rating Chart on Page 53

Options Page Unlimited Cable Design 28 Low Friction Options 30 StripMount™ Integrated Mounting Strip 30 Integrated Tubing 31 SuperTuff™ Jacket 31 Colored Jacketing 31 Strip and Tin Cable Ends 31 Complete Assembly

Flexible Flat Cables & Cable Assemblies



Camera Link® Cable

- Ideal for Motion Video, Vision and Frame Grabber Applications
- Exceeds Camera Link® Standards
- Separately-Shielded Conductors in Flat Package Provides **Fastest Data Speeds**
- Halogen Free Flame Retardant (HFFR)

Cicoil Camera Link® cable is ideal for motion video and frame grabber applications that require an extremely durable and harsh environment resistant design. This design features a 10 million flex cycle life and high flexibility through the use of ultra-flex copper stranded wire in the 11 twinax, dual-shielded cables that comprise the Cicoil Camera Link® cable. Also, individually-shielded conductors in a flat cable create a constant, clear signal path for the highest data speeds available.



Cable

| Amon Datin al | Conductor Cours | Dimensions [inches] | | ns [inches] | Part |
|-------------------------|-----------------|---------------------|-------|-------------|---------|
| Amp Rating ¹ | Conductor Gauge | No. of Pairs | Width | Height | Number |
| 5 | 28 AWG | 11 | 1.50 | 0.17 | CL-1000 |

1. Amp rating is the maximum value for each conductor at room temperature of 70°F (21°C). Amp rating decreases as temperature increases.

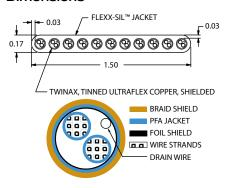
Cable Assemblies



connectors and length options.


| Connector Type | Temperature Rating | Cable Length (feet) | Part Number Addition |
|----------------|--------------------|------------------------|-------------------------|
| | | 3 | -M-CA003 |
| Metal | -55°C to +105°C | 6 | -M-CA006 |
| | | 12 | -M-CA012 |
| | | 3 | -P-CA003 |
| Plastic | -20°C to +85°C | 6 | -P-CA006 |
| | | 12 | -P-CA012 |

Dimensions



- 1. Append onto base cable Part Number for complete assembly. Example: CL-1000-M-CA003
- 2. Connector ratings may differ from cable ratings; refer to manufacturer specifications.

Assembly Dimensions



Connectors

· Signal (J1): Camera Link

Cable Specifications

All engineering values are nominal and subject to change.

Mechanical

Conductors: Ultra flexible, finely stranded, tinned copper

Shielding: Ultra flexible, braided shields, with 90% nominal coverage

Minimum Bend Radius:

- 6x cable height for intermediate flex
- 10x cable height for continuous flex

Flex Life: 10,000,000 cycles nominal Outer Jacket Durometer Rating: 65 (Shore A)

Environmental

Temperature Rating: -104°C to +165°C

Moisture Rating: Submersible, Salt Water Resistant

Cleanroom Rating: Class 1, Zero Particulates

Extreme Environments: Sunlight, UV Light, Alcohol, Chemical and Oil Resistant

Outer Jacket Dielectric Strength: 450 volts/mil (17.7 kv/mm)

| Options | Page |
|---------------------------------------|------|
| Unlimited Cable Design | 28 |
| Low Friction Options | 30 |
| StripMount™ Integrated Mounting Strip | 30 |
| Integrated Tubing | 31 |
| SuperTuff™ Jacket | 31 |
| Colored Jacketing | 31 |
| Strip and Tin Cable Ends | 31 |
| Complete Assembly | 34 |
| | |



Controlled Impedance Cable

- Individually Controlled Impedance Signals with Frequencies
 Up to 1 GHz
- Excellent Alternative to Coaxial Cables in Many Applications
- Choice of 1 8 Individually Shielded 100 Ohm Twinax Conductors
- Halogen Free Flame Retardant (HFFR)

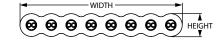
Cicoil's Controlled Impedance Cable is a highly flexible cable with individually controlled impedance signals. This 30 AWG/1 twisted shielded pair cable can be used as a more durable and flexible alternative to standard twisted pair and coaxial cables. Unlike bulky round and non-flexible woven cables, the Cicoil design can be used in applications requiring submersion in water, exposure to harsh weather and rugged environments. And the flat cable construction guarantees clear, high speed data transmission.



Cable

| | Amp | Conductor | No of Dains | No. of | Dimensio | Part | |
|--|---------------------|-----------|--------------|------------|----------|--------|------------|
| | Rating ¹ | Gauge | No. of Pairs | Conductors | Width | Height | Number |
| | 3 | 30 AWG | 1 | 2 | 0.15 | 0.15 | CIM-100-01 |
| | | | 2 | 4 | 0.28 | 0.15 | CIM-100-02 |
| | | | 4 | 8 | 0.54 | 0.15 | CIM-100-04 |
| | | | 6 | 12 | 0.81 | 0.15 | CIM-100-06 |
| | | | 8 | 16 | 1.07 | 0.15 | CIM-100-08 |

Dimensions



Note

1. Amp rating is the maximum value for each conductor at room temperature of 70°F (21°C). Amp rating decreases as temperature increases.

Cable Assemblies



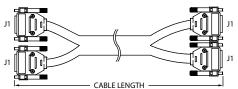
| ease contact Cicoil for other |
|--------------------------------|
| nnectors and length options |
| inicctors and icing an options |

| Cable Length (feet) | Part Number Addition |
|------------------------|-------------------------|
| 3 | -CA003 |
| 6 | -CA006 |
| 12 | -CA012 |

Notes

- Append onto base cable Part Number for complete assembly. Example: CIM-100-01-CA003
- Connector ratings may differ from cable ratings; refer to manufacturer specifications.

Assembly Dimensions



Connectors

• Signal (J1): D-SUB, P/N 205203-8

Cable Specifications

All engineering values are nominal and subject to change.

Mechanical

Conductors: Ultra flexible, finely stranded, tinned copper

Shielding: Ultra flexible, braided shields, with 90% nominal coverage

Minimum Bend Radius:

- 6x cable height for intermediate flex
- 10x cable height for continuous flex **Flex Life:** 10,000,000 cycles nominal

Outer Jacket Durometer Rating: 65 (Shore A)

Environmental

Temperature Rating: -104° C to $+165^{\circ}$ C

Moisture Rating: Submersible, Salt Water Resistant

Cleanroom Rating: Class 1, Zero Particulates

Extreme Environments: Sunlight, UV Light, Alcohol, Chemical and Oil Resistant

Electrica

Outer Jacket Dielectric Strength: 450 volts/mil (17.7 kv/mm)

| Options | Page |
|---------------------------------------|------|
| Unlimited Cable Design | 28 |
| Low Friction Options | 30 |
| StripMount™ Integrated Mounting Strip | 30 |
| Integrated Tubing | 31 |
| SuperTuff™ Jacket | 31 |
| Colored Jacketing | 31 |
| Strip and Tin Cable Ends | 31 |
| Complete Assembly | 34 |



USB Cable

- USB 2.0 and 3.0 Available
- Ideal for High Performance Data Transmission Applications
- Ultra Flexible Cable for Confined Area and Continuous Motion
- Halogen Free Flame Retardant (HFFR)

Comprised of 2 individually shielded power wires and 1 twisted shielded pair of 100 ohm twinaxial configuration for USB 2.0 and 3 twisted pairs of 100 ohm twinaxial configuration for USB 3.0, Cicoil's Flexx-Sil™ jacketed USB cables are designed for highly demanding applications. Unlike typical USB cables, the Cicoil cable has been designed for high flexibility, mechanical stress, temperature extremes and harsh environments. And the flat cable construction guarantees clear, high speed data transmission, even in the toughest of environments.



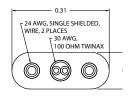
Cable

| Tuno | Amp R | Rating ¹ | Conduct | tor Gauge | Dimensio | Part | |
|---------|-------|---------------------|-----------|-------------|----------|--------|----------|
| Type | Power | Signal | Power | Signal | Width | Height | Number |
| USB 2.0 | 7 | 3 | 24 AWG/2c | 30 AWG/1 pr | 0.31 | 0.15 | USB-2000 |
| USB 3.0 | 10 | 5 | 24 AWG/2c | 28 AWG/3 pr | 0.62 | 0.18 | USB-3000 |

1. Amp rating is the maximum value for each conductor at room temperature of 70°F (21°C). Amp rating decreases as temperature increases.

Dimensions

USB 2.0



Cable Assemblies

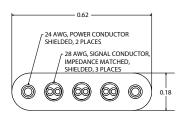


Please contact Cicoil for other connectors and length options.

| Configuration | Cable Length (feet) | Part Number Addition |
|-----------------------|------------------------|-------------------------|
| | 3 | -CAH003 |
| Host to Host | 6 | -CAH006 |
| | 12 | -CAH012 |
| | 3 | -CAP003 |
| Host to Peripheral | 6 | -CAP006 |
| renprieru | 12 | -CAP012 |

- 1. Append onto base cable Part Number for complete assembly. Example: USB-2000-H-CA003
- 2. Connector ratings may differ from cable ratings; refer to manufacturer specifications.

USB 3.0



Assembly Dimensions

Host to Host



- Signal (J1): USB Type A, P/N A-USBPA-3-R
- Signal (J2): USB Type B, P/N B-USBPB-3-R

Host to Peripheral



Cable Specifications

All engineering values are nominal and subject to change.

Mechanical

Conductors: Ultra flexible, finely stranded, tinned copper

Shielding: Ultra flexible, braided shields, with 90% nominal coverage

Minimum Bend Radius:

- 6x cable height for intermediate flex
- 10x cable height for continuous flex

Flex Life: 10,000,000 cycles nominal

Outer Jacket Durometer Rating: 65 (Shore A)

Environmental

Temperature Rating: -104°C to +165°C

Moisture Rating: Submersible, Salt Water Resistant

Cleanroom Rating: Class 1, Zero Particulates

Extreme Environments: Sunlight, UV Light, Alcohol, Chemical and Oil Resistant

Outer Jacket Dielectric Strength: 450 volts/mil (17.7 kv/mm)

| Options | Page |
|---------------------------------------|------|
| Unlimited Cable Design | 28 |
| Low Friction Options | 30 |
| StripMount™ Integrated Mounting Strip | 30 |
| Integrated Tubing | 3 |
| SuperTuff™ Jacket | 3 |
| Colored Jacketing | 3 |
| Strip and Tin Cable Ends | 3 |
| Complete Assembly | 34 |



Flexible Coaxial Cables

- Ideal for High Performance Video Transmission Applications
- Ultra Flexible Cable for Confined Area and Continuous Motion
- 1 8 Individual 50 or 75 Ohm Coax Conductors
- Halogen Free Flame Retardant (HFFR)

Cicoil Flexible Coaxial Cables are ideal for high speed data and video applications that require flexibility, high & low temperature resistance and protection from very rugged environments. These 50 ohm and 75 ohm low capacitance cables feature low line to line skew, maximum signal integrity, low EMI and suppress crosstalk. And the flat cable construction guarantees clear, high speed data transmission, even in the toughest of environments.

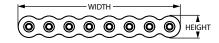


Cable

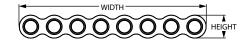
| Ohms | Amp Rating ¹ | Conductor Gauge | No. of Conductors | Dimensio | Part | |
|---------|-------------------------|--------------------|----------------------|----------|--------|---------|
| Ullilis | | | | Width | Height | Number |
| | | 30 AWG | 1 | 0.12 | 0.12 | FC50-01 |
| 50 | 3 | | 2 | 0.25 | 0.12 | FC50-02 |
| 30 | | | 4 | 0.50 | 0.12 | FC50-04 |
| | | | 8 | 1.01 | 0.12 | FC50-08 |
| | 3 | 3 30 AWG | 1 | 0.18 | 0.18 | FC75-01 |
| 75 | | | 2 | 0.36 | 0.18 | FC75-02 |
| | | | 4 | 0.73 | 0.18 | FC75-04 |
| | | | 8 | 1.47 | 0.18 | FC75-08 |

Dimensions

50 Ohm



75 Ohm



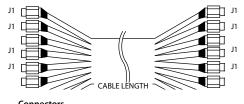
Cable Assemblies

Please contact Cicoil for other connectors and length options.

| Cable Length | Part Number |
|--------------|-------------|
| (feet) | Addition |
| 3 | -CA003 |
| 6 | -CA006 |
| 12 | -CA012 |

- 1. Append onto base cable Part Number for complete assembly Example: FC50-01-CA003
- 2. Connector ratings may differ from cable ratings; refer to manufacturer specifications.

Assembly Dimensions



· Signal (J1): SMA Male

Cable Specifications

All engineering values are nominal and subject to change.

Coax / p1of1 / 2021-08-25

Mechanical

Conductors: Ultra flexible, finely stranded, tinned copper

Shielding: Ultra flexible, braided shields, with 90% nominal coverage

Minimum Bend Radius:

- 6x cable height for intermediate flex
- 10x cable height for continuous flex Flex Life: 10,000,000 cycles nominal

Outer Jacket Durometer Rating: 65 (Shore A)

Environmental

Temperature Rating: -104°C to +165°C

Moisture Rating: Submersible, Salt Water Resistant

Cleanroom Rating: Class 1, Zero Particulates

Extreme Environments: Sunlight, UV Light, Alcohol, Chemical and Oil Resistant

Outer Jacket Dielectric Strength: 450 volts/mil (17.7 kv/mm)

See Electrical Rating Chart on Page 53

Options Page Unlimited Cable Design 28 Low Friction Options 30 StripMount™ Integrated Mounting Strip 30 Integrated Tubing 31 SuperTuff™ Jacket 31 Colored Jacketing 31 Strip and Tin Cable Ends 31 Complete Assembly

Flexible Flat Cables & Cable Assemblies

^{1.} Amp rating is the maximum value for each conductor at room temperature of 70°F (21°C). Amp rating decreases as



FireWire Cable /

- Ideal for High Performance Data Transmission
- Ultra Flexible Cable for Confined Area and Continuous Motion
- Exceed FireWire Specs in a Flat, Compact Package
- Halogen Free Flame Retardant (HFFR)

Comprised of 2 individually shielded 22 AWG power wires and 2 individually twisted shielded pairs of 28 AWG 100 ohm twinaxial configuration, Cicoil's Flexx-Sil™ jacketed FireWire cables are designed for highly demanding applications. Unlike typical FireWire cables, the Cicoil cable has been designed for high flexibility, mechanical stress, temperature extremes and harsh environments. And the flat cable construction guarantees clear, high speed data transmission, even in the toughest of environments.



Cable

| Amp Rating ¹ | | Conductor Gauge | | Dimensions [inches] | | Part | |
|-------------------------|--------|-----------------|-------------|---------------------|--------|---------|--|
| Power | Signal | Power | Signal | Width | Height | Number | |
| 8 | 5 | 22 AWG/2c | 28 AWG/2 pr | 0.38 | 0.12 | FW-1000 | |

1. Amp rating is the maximum value for each conductor at room temperature of 70°F (21°C). Amp rating decreases as temperature increases.

Cable Assemblies



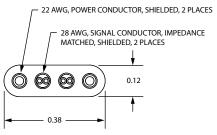
| Please contact Cicoil for other |
|---------------------------------|
| connectors and length options. |

| Cable Length | Part Number | | |
|--------------|-------------|--|--|
| (feet) | Addition | | |
| 3 | -CA003 | | |
| 6 | -CA006 | | |
| 12 | -CA012 | | |

Notes

- 1. Append onto base cable Part Number for complete assembly. Example: FW-1000-CA003
- 2. Connector ratings may differ from cable ratings; refer to manufacturer specifications.

Dimensions



Assembly Dimensions



Connectors

· Signal (J1): FireWire, P/N 154-FWW15-E

Cable Specifications

All engineering values are nominal and subject to change.

Mechanical

Conductors: Ultra flexible, finely stranded, tinned copper

Shielding: Ultra flexible, braided shields, with 90% nominal coverage

Minimum Bend Radius:

- 6x cable height for intermediate flex
- 10x cable height for continuous flex

Flex Life: 10,000,000 cycles nominal

Outer Jacket Durometer Rating: 65 (Shore A)

Environmental

Temperature Rating: -104°C to +165°C

Moisture Rating: Submersible, Salt Water Resistant

Cleanroom Rating: Class 1, Zero Particulates

Extreme Environments: Sunlight, UV Light, Alcohol, Chemical and Oil Resistant

FireWire / p1of1 / 2021-08-25

Electrical

Outer Jacket Dielectric Strength: 450 volts/mil (17.7 kv/mm)

| Options | Pag |
|---------------------------------------|-----|
| Unlimited Cable Design | 2 |
| Low Friction Options | 3 |
| StripMount™ Integrated Mounting Strip | 3 |
| Integrated Tubing | 3 |
| SuperTuff™ Jacket | 3 |
| Colored Jacketing | 3 |
| Strip and Tin Cable Ends | 3 |
| Complete Assembly | 3 |



HDMI Cable

- Ideal for High Definition Multimedia Interface Applications
- Ultra Flexible Cable for Confined Area and Continuous Motion
- Meets HDMI 1.3 Digital Audio/Video Specifications
- Halogen Free Flame Retardant (HFFR)

Comprised of 4 individually dual shielded 100 ohm and one bundle of 5 twisted 28 AWG pairs with an overall shield, Cicoil's Flexx-Sil™ jacketed HDMI cables are designed for highly demanding high resolution video signal transmission applications. Cicoil's design is an excellent alternative to standard HDMI cables where resistance to mechanical stress, temperature extremes, vibration, tight bending and harsh environments is required.



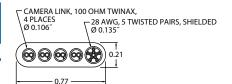
Cable

| Amp Dating1 | Conductor Cause | No. of Pairs | Dimensions [inches] | | Part |
|-------------------------|-----------------|--------------|---------------------|--------|-----------|
| Amp Rating ¹ | Conductor Gauge | | Width | Height | Number |
| 5 | 28 AWG | 9 | 0.77 | 0.21 | HDMI-2000 |

Note

1. Amp rating is the maximum value for each conductor at room temperature of 70°F (21°C). Amp rating decreases as temperature increases.

Dimensions



Cable Assemblies



| Cable Length | Part Number | | |
|--------------|-------------|--|--|
| (feet) | Addition | | |
| 3 | -CA003 | | |
| 6 | -CA006 | | |
| 12 | -CA012 | | |

Notes

- Append onto base cable Part Number for complete assembly. Example: HDMI-2000-CA003
- Connector ratings may differ from cable ratings; refer to manufacturer specifications.

Please contact Cicoil for other connectors and length options. Assembly Dimensions



Connectors

• Signal (J1): HDMI

Cable Specifications

All engineering values are nominal and subject to change.

Mechanical

Conductors: Ultra flexible, finely stranded, tinned copper

Shielding: Ultra flexible, braided shields, with 90% nominal coverage

Minimum Bend Radius:

- 6x cable height for intermediate flex
- 10x cable height for continuous flex

Flex Life: 10,000,000 cycles nominal
Outer Jacket Durometer Rating: 65 (Shore A)

Environmental

Temperature Rating: -104°C to +165°C

 $\textbf{Moisture Rating:} \ \mathsf{Submersible,} \ \mathsf{SaltWaterResistant}$

Cleanroom Rating: Class 1, Zero Particulates

Extreme Environments: Sunlight, UV Light, Alcohol, Chemical and Oil Resistant

Electrical

Outer Jacket Dielectric Strength: 450 volts/mil (17.7 kv/mm)

| Options | Page |
|---------------------------------------|------|
| Unlimited Cable Design | 28 |
| Low Friction Options | 30 |
| StripMount™ Integrated Mounting Strip | 30 |
| Integrated Tubing | 31 |
| SuperTuff™ Jacket | 31 |
| Colored Jacketing | 31 |
| Strip and Tin Cable Ends | 31 |
| Complete Assembly | 34 |



Save Space with Custom Flat Cables



Cicoil custom cables solve many critical space, weight, and assembly issues. Packaging many conductors using flat cables provides solutions in high performance, tight-fitting military and aerospace applications. And Cicoil's unique cable forming capability means cables can take virtually any shape, eliminating costly flex circuits or wiring costs.



Cicoil flat cables can include power, signal, data and video conductors in one compact, lightweight package, saving valuable space and weight on UAVs. And the silicone jacket operates in extreme conditions, including temperatures from -65°C to +260°C, and it also cushions the conductors against vibration and turbulence.

Withstand 10,000 Gs of Shock



This projectile's guidance system sustains 10,000 Gs of shock force when fired. That's why Cicoil high performance flat cables have been specified to form the Control Systems Actuator Harness. Cicoil's unique StripMount feature saves space while providing a strong, anti-vibration mounting.

Bring on the Heat...and Cold!



Cicoil delivers exceptional reliability under a broad range of temperatures. Our cables retain their electrical properties and flexibility in temperatures from -104°C to +260°C. They also withstand exposure to high levels of ultraviolet, radiation and ozone with no adverse effects.

Every Launch Counts - Rely on Cicoil



Cicoil flat cables are used extensively within a variety of modern guided missiles and their delivery systems. Their flat profile saves space and weight, while a seamless silicone encapsulation provides incredible shock absorption. When one launch can make the difference rely on Cicoil.

Certified for Space Travel



Approved by NASA for space flight, Cicoil flat cables exceed outgassing specifications for vacuum and space use. They provide very broad temperature capability, ranging from -65°C to +260°C, and also deliver exceptional resistance to radiation and ozone.



661.295.1295 • www.cicoil.com





- Low Smoke/Zero Halogen (LSZH)*
- Halogen Free & Flame Retardant
- Available from Stock
- Available as Bulk Cable or **Complete Assemblies**

Tailor Your Order

To create a custom version of any standard cable, call our engineers at 661-295-1295.

Low Friction Options

When cables need to be stacked together, or where a lower friction surface is desired, Cicoil features two low-friction cable finishes: GlideRite[™] and SlideRite[™]. View on Page 30.

Unshielded Cables: Multi and Single Conductor

Cicoil has multiple variations of high flex, unshielded cables and assemblies in flat, flexible configurations all available from stock. Ranging from 1 to 64 conductors in flexible flat cables, standard IDC, festoon or thermocouple variations, Cicoil's selection of standard cables provides the highest variety available anywhere. All cables are jacketed in Cicoil's exclusive, clear Flexx-Sil™ material, delivering the highest flexibility in the most extreme environments. Cables are available in continuous lengths, or as cable assemblies, complete with connectors.

| Hi-Flex Unshielded Cable | 20 |
|---|----|
| Hi-Flex, Hi-Temp IDC Ribbon Cable | 22 |
| Ultra Flexible Micro IDC Ribbon Cable | 23 |
| Flexx-Sil™ Hi-Temp Festoon Cable | 24 |
| Hi-Flex Unshielded Single Conductor Cable | 25 |
| Thermocouple Cable* | 26 |
| Low Friction Options | 30 |

^{*} All Unshielded Cables have passed testing for smoke, toxicity, flammability, and halogen content except for Thermocouple Cable, which is Halogen Free & Flame Retardant like all other Cicoil Standard Cables.



Hi-Flex Unshielded Cable

- Ideal for High Performance Power & Control Applications
- Ultra Flexible Cable for Confined Area and Continuous Motion
- 4 AWG 28 AWG Conductors Available in 2 12 Conductors
- Low Smoke/Zero Halogen (LSZH)

Cicoil's line of Hi-Flex Unshielded Cables provides the advantages of all Cicoil flexible cables in a standard, low-cost package. Ultraflexible, finely stranded wire conductors are used for maximum flexibility and long life in dynamic, flexing applications. Cicoil's patented extrusion process encapsulates the wire conductors in a crystal clear, flexible, yet extremely durable Flexx-Sil™ insulation.



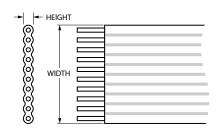
Cable

| Amp | Volts | Conductor | No. of | Dimensions [inches] | | Part |
|---------------------|-------|-----------|------------|---------------------|--------|---------------|
| Rating ¹ | DC | Gauge | Conductors | Width | Height | Number |
| | | | 2 | 0.13 | 0.08 | 969M101-28-2 |
| | | | 3 | 0.18 | 0.08 | 969M101-28-3 |
| 5 | 12K | 20 1116 | 4 | 0.23 | 0.08 | 969M101-28-4 |
| 3 | IZN | 28 AWG | 6 | 0.33 | 0.08 | 969M101-28-6 |
| | | | 8 | 0.43 | 0.08 | 969M101-28-8 |
| | | | 10 | 0.53 | 0.08 | 969M101-28-10 |
| | | | 2 | 0.14 | 0.09 | 969M101-26-2 |
| | | | 3 | 0.19 | 0.09 | 969M101-26-3 |
| 6 | 12K | 26 AWG | 4 | 0.25 | 0.09 | 969M101-26-4 |
| 0 | 121 | | 6 | 0.35 | 0.09 | 969M101-26-6 |
| | | | 8 | 0.46 | 0.09 | 969M101-26-8 |
| | | | 10 | 0.57 | 0.09 | 969M101-26-10 |
| | | | 2 | 0.15 | 0.10 | 969M101-24-2 |
| | | | 3 | 0.21 | 0.10 | 969M101-24-3 |
| | | | 4 | 0.27 | 0.10 | 969M101-24-4 |
| 8 | 12K | 24 AWG | 6 | 0.38 | 0.10 | 969M101-24-6 |
| | | | 8 | 0.50 | 0.10 | 969M101-24-8 |
| | | | 10 | 0.62 | 0.10 | 969M101-24-10 |
| | | | 12 | 0.74 | 0.10 | 969M101-24-12 |
| | | | 2 | 0.18 | 0.11 | 969M101-22-2 |
| | | | 3 | 0.25 | 0.11 | 969M101-22-3 |
| | | 22 AWG | 4 | 0.32 | 0.11 | 969M101-22-4 |
| 11 | 18K | | 6 | 0.45 | 0.11 | 969M101-22-6 |
| | | | 8 | 0.59 | 0.11 | 969M101-22-8 |
| | | | 10 | 0.73 | 0.11 | 969M101-22-10 |
| | | | 12 | 0.87 | 0.11 | 969M101-22-12 |
| Note | | | | | | |

1. Amp rating is the maximum value for each conductor at room temperature of 70°F (21°C). Amp rating decreases as

Dimensions

2-12 Conductors



Cable Assemblies - 22-28 AWG



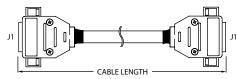
Please contact Cicoil for other connectors and length options.

| Cable Length (feet) | Part Number Addition |
|---------------------|----------------------|
| 3 | -CA003 |
| 6 | -CA006 |
| 12 | -CA012 |

Notes

- 1. Append onto base cable Part Number for complete assembly. Example: 969M101-28-2-CA003
- 2. Connector ratings may differ from cable ratings; refer to manufacturer specifications.

Assembly Dimensions



Connectors for 28 AWG

 Signal (J1): 25-Pos D-SUB - Amphenol, P/N L717-DB25P Metallized Shell - TE, P/N 5748677-3

Connectors for 22-26 AWG

• Signal (J1): Gold Contacts - TE, P/N 745254-2 25-Pos D-SUB Housing - TE, P/N 5205208-1



Cable (continued)

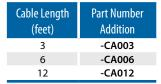
| Amp | Volts | Conductor | No. of | Dimensions [inches] | | Part |
|---------------------|-------|-----------|------------|---------------------|--------|---------------|
| Rating ¹ | DC | Gauge | Conductors | Width | Height | Number |
| | | | 2 | 0.20 | 0.12 | 969M101-20-2 |
| | | | 3 | 0.28 | 0.12 | 969M101-20-3 |
| | | | 4 | 0.36 | 0.12 | 969M101-20-4 |
| 13 | 18K | 20 AWG | 6 | 0.51 | 0.12 | 969M101-20-6 |
| | | | 8 | 0.67 | 0.12 | 969M101-20-8 |
| | | | 10 | 0.83 | 0.12 | 969M101-20-10 |
| | | | 12 | 0.99 | 0.12 | 969M101-20-12 |
| | | | 2 | 0.24 | 0.14 | 969M101-18-2 |
| | | | 3 | 0.33 | 0.14 | 969M101-18-3 |
| | | | 4 | 0.43 | 0.14 | 969M101-18-4 |
| 20 | 20K | 18 AWG | 6 | 0.62 | 0.14 | 969M101-18-6 |
| | | | 8 | 0.81 | 0.14 | 969M101-18-8 |
| | | | 10 | 1.00 | 0.14 | 969M101-18-10 |
| | | | 12 | 1.19 | 0.14 | 969M101-18-12 |
| | | | 2 | 0.26 | 0.15 | 969M101-16-2 |
| | | | 3 | 0.37 | 0.15 | 969M101-16-3 |
| | | | 4 | 0.48 | 0.15 | 969M101-16-4 |
| 26 | 20K | 16 AWG | 6 | 0.70 | 0.15 | 969M101-16-6 |
| | | | 8 | 0.92 | 0.15 | 969M101-16-8 |
| | | | 10 | 1.14 | 0.15 | 969M101-16-10 |
| | | | 12 | 1.36 | 0.15 | 969M101-16-12 |
| | | | 3 | 0.47 | 0.19 | 969M101-14-3 |
| 27 | 20K | 14 AWG | 4 | 0.61 | 0.19 | 969M101-14-4 |
| | | | 8 | 1.16 | 0.19 | 969M101-14-8 |
| 36 | 20K | 12 AWG | 3 | 0.58 | 0. 24 | 969M101-12-3 |
| 30 | ZUN | 12 AWG | 4 | 0.75 | 0.24 | 969M101-12-4 |
| 47 | 20K | 10 AWG | 4 | 0.92 | 0.29 | 969M101-10-4 |
| 65 | 20K | 8 AWG | 4 | 1.17 | 0.35 | 969M101-8-4 |
| 95 | 20K | 6 AWG | 4 | 1.47 | 0.40 | 969M101-6-4 |
| 125 | 20K | 4 AWG | 4 | 1.64 | 0.47 | 969M101-4-4 |

Note

Cable Assemblies - 4-20 AWG



Please contact Cicoil for other connectors and length options.




Notes

- Append onto base cable Part Number for complete assembly.
 Example: 969M101-20-2-CA003
- 2. Connector ratings may differ from cable ratings; refer to manufacturer specifications.

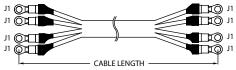
All engineering values are nominal and subject to change.

Assembly Dimensions



Connectors for 14-20 AWG

 Signal (J1): Gold Contacts - MOLEX, P/N 02-09-6110 15-Pos Housing - MOLEX, P/N 19-09-2159



Connectors for 4-12 AWG

• Signal (J1): Ring Lugs - Typical

Cable Specifications

Mechanical Conductors: Ultra flexible, finely stranded, tinned copper

Minimum Bend Radius:

- 6x cable height for intermediate flex
- 10x cable height for continuous flex

Outer Jacket Durometer Rating: 65 (Shore A)

Environmental

Temperature Rating: -104°C to +165°C

Moisture Rating: Submersible, Salt Water Resistant

Cleanroom Rating: Class 1, Zero Particulates

Extreme Environments: Sunlight, UV Light, Alcohol, Chemical and Oil Resistant Low Smoke/Zero Halogen (LSZH): Has passed testing for smoke, toxicity, flammability and halogen content, by UKAS certified lab

Unshielded Multi / p2of2 / 2021-08-25

Electrical

Outer Jacket Dielectric Strength: 450 volts/mil (17.7 kv/mm) See Electrical Rating Chart on Page 53

Options Page Unlimited Cable Design 28 30 Low Friction Options StripMount™ Integrated Mounting Strip 30 Integrated Tubing 31 SuperTuff™ Jacket 31 Colored Jacketing 31 Strip and Tin Cable Ends 31 Complete Assembly

^{1.} Amp rating is the maximum value for each conductor at room temperature of 70°F (21°C). Amp rating decreases as temperature increases.



Hi-Flex, Hi-Temp IDC Ribbon Cable

- Ultra Flexible Ribbon Cable for standard IDC Connectors
- Available with up to 64 Conductors in .050" or 1mm Pitch
- -104°C to +260°C Rating Ideal for the Harshest Environments
- Low Smoke/Zero Halogen (LSZH)

Cicoil's high performance line of flat ribbon cable is ideal for electronic applications that require better flexibility, broader temperature and harsh environment capabilities than those offered by PVC or other ribbon cables. Cicoil's patented Flexx-Sil™ jacket provides the highest flex, highest performance ribbon cable available.

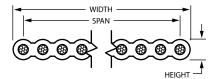


Cable

| | Amp | No. of | | Dimensions | | Part |
|-----------------|---------------------|------------|-------|------------|------------|------------|
| Gauge Pitch | Rating ¹ | Conductors | Width | Span | Height | Number |
| | | 10 | 0.50″ | 0.45″ | 0.04" max. | 310J101-10 |
| | | 14 | 0.70″ | 0.65" | 0.04" max. | 310J101-14 |
| | | 16 | 0.80″ | 0.75″ | 0.04" max. | 310J101-16 |
| | | 20 | 1.00″ | 0.95″ | 0.04" max. | 310J101-20 |
| | | 26 | 1.30″ | 1.25″ | 0.04" max. | 310J101-26 |
| 20 111/6 | | 28 | 1.40″ | 1.35″ | 0.04" max. | 310J101-28 |
| 28 AWG .050″ | 5 | 30 | 1.50″ | 1.45″ | 0.04" max. | 310J101-30 |
| .050 | | 34 | 1.70″ | 1.65″ | 0.04" max. | 310J101-34 |
| | | 40 | 2.00" | 1.95″ | 0.04" max. | 310J101-40 |
| | | 44 | 2.20″ | 2.15" | 0.04" max. | 310J101-44 |
| | | 50 | 2.50″ | 2.45" | 0.04" max. | 310J101-50 |
| | | 60 | 3.00″ | 2.95″ | 0.04" max. | 310J101-60 |
| | | 64 | 3.20″ | 3.15″ | 0.04" max. | 310J101-64 |
| | | 10 | 10 mm | 9 mm | 0.94 mm | 666K101-10 |
| | | 16 | 16 mm | 15 mm | 0.94 mm | 666K101-16 |
| | | 20 | 20 mm | 19 mm | 0.94 mm | 666K101-20 |
| | | 26 | 26 mm | 25 mm | 0.94 mm | 666K101-26 |
| 28 AWG | 5 | 30 | 30 mm | 29 mm | 0.94 mm | 666K101-30 |
| 1mm | | 34 | 34 mm | 33 mm | 0.94 mm | 666K101-34 |
| | | 40 | 40 mm | 39 mm | 0.94 mm | 666K101-40 |
| | | 44 | 44 mm | 43 mm | 0.94 mm | 666K101-44 |
| | | 50 | 50 mm | 49 mm | 0.94 mm | 666K101-50 |

1. Amp rating is the maximum value for each conductor at room temperature of 70°F (21°C). Amp rating decreases as temperature increases.

Dimensions



Cable Assemblies

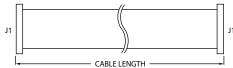


Please contact Cicoil for other connectors and length options.

| Cable Length (feet) | Part Number Addition |
|---------------------|----------------------|
| 3 | -CA003 |
| 6 | -CA006 |
| 12 | -CA012 |

- 1. Append onto base cable Part Number for complete assembly. Example: 310J101-10-CA003
- 2. Connector ratings may differ from cable ratings; refer to manufacturer specifications.

Assembly Dimensions



Connectors

• Signal (J1): Berg or equivalent (XX = Position Quantity) .050" Pitch: P/N 71602-00XX 1mm Pitch: P/N 89361-1XX

Cable Specifications

All engineering values are nominal and subject to change.

IDC Ribbon / p1of1 / 2021-08-25

Mechanical

Conductors: Ultra flexible, finely stranded

Minimum Bend Radius:

- 6x cable height for intermediate flex

See Electrical Rating Chart on Page 53

Outer Jacket Durometer Rating: 65 (Shore A)

Environmental

Temperature Rating: -104°C to +260°C

Moisture Rating: Submersible, Salt Water Resistant

Cleanroom Rating: Class 1, Zero Particulates

Extreme Environments: Sunlight, UV Light, Alcohol, Chemical and Oil Resistant Low Smoke/Zero Halogen (LSZH): Has passed testing for smoke, toxicity, flammability and halogen content, by UKAS certified lab

Operating Voltage: 300

Outer Jacket Dielectric Strength: 450 volts/mil (17.7 kv/mm)

| Options P | age |
|---------------------------------------|-----|
| Unlimited Cable Design | 28 |
| Low Friction Options | 30 |
| StripMount™ Integrated Mounting Strip | 30 |
| Integrated Tubing | 31 |
| SuperTuff™ Jacket | 31 |
| Colored Jacketing | 31 |
| Strip and Tin Cable Ends | 31 |
| Complete Assembly | 34 |



Ultra Flexible Micro IDC Ribbon Cable

- Light, flexible design routes easily in tight spaces
- .025" Pitch works with any Micro IDC connector
- Standard sizes available with up to 34 conductors
- Rated for Temperatures from -104°C to +260°C
- Low Smoke/Zero Halogen (LSZH)

Cicoil's .025" Micro IDC Cable is excellent for tight spacing applications that require dependable signal density. The Ultra Flexible cable performs exceptionally well in harsh environments, including high/low temperatures, and under exposure to moisture and most chemicals.

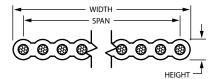


Cable

| Gauge Pitch | | Volts | Volts No. of | Dimensions | | | Part |
|--------------|---------------------|-------|--------------|------------|--------|------------|------------|
| dauge Pittii | Rating ¹ | DC | Conductors | Width | Span | Height | Number |
| | | | 10 | 0.250″ | 0.225″ | 0.026" | 482W101-10 |
| | | | 14 | 0.350″ | 0.325" | 0.026" | 482W101-14 |
| 30 AWG | | 16 | 0.400" | 0.375″ | 0.026" | 482W101-16 | |
| | 21/ | 20 | 0.500″ | 0.475" | 0.026" | 482W101-20 | |
| .025″ | .025″ 0.2 3K | 3N | 26 | 0.650" | 0.625" | 0.026" | 482W101-26 |
| | | | | 28 | 0.700″ | 0.675" | 0.026" |
| | | | 30 | 0.750″ | 0.725" | 0.026" | 482W101-30 |
| | | 34 | 34 | 0.850″ | 0.825" | 0.026" | 482W101-34 |

1. Amp rating is the maximum value for each conductor at room temperature of 70°F (21°C). Amp rating decreases as temperature increases.

Dimensions



Cable Assemblies



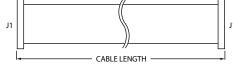
Please contact Cicoil for other connectors and length options.

| Cable Length (feet) | Part Number Addition |
|---------------------|----------------------|
| 3 | -CA003 |
| 6 | -CA006 |
| 12 | -CA012 |

Notes

- 1. Append onto base cable Part Number for complete assembly. Example: 482W101-10-CA003
- 2. Connector ratings may differ from cable ratings; refer to manufacturer specifications.

Assembly Dimensions



Connectors

• Signal (J1): CnC Tech or equivalent (XX = Position Quantity) .025" Pitch: P/N 3230-XX-0103-00

Cable Specifications

All engineering values are nominal and subject to change.

Micro IDC Ribbon / p1of1 / 2021-08-25

Mechanical Environmental Conductors: Ultra flexible, finely stranded, bare Temperature Rating: -104°C to +260°C copper Moisture Rating: Submersible, Salt Water Resistant **Minimum Bend Radius:** Cleanroom Rating: Class 1, Zero Particulates - 6x cable height for intermediate flex Extreme Environments: Sunlight, UV Light, Alcohol, Chemical and Oil Resistant Outer Jacket Durometer Rating: 65 (Shore A) Low Smoke/Zero Halogen (LSZH): Has passed testing for smoke, toxicity, flammability and halogen content, by UKAS certified lab Operating Voltage: 300 Outer Jacket Dielectric Strength: 450 volts/mil (17.7 kv/mm) See Electrical Rating Chart on Page 53

| Unlimited Cable Design Low Friction Options StripMount™ Integrated Mounting Strip Integrated Tubing SuperTuff™ Jacket Colored Jacketing Strip and Tin Cable Ends | age |
|--|-----|
| StripMount™ Integrated Mounting Strip Integrated Tubing SuperTuff™ Jacket Colored Jacketing | 28 |
| Integrated Tubing SuperTuff™ Jacket Colored Jacketing | 30 |
| SuperTuff™ Jacket Colored Jacketing | 30 |
| Colored Jacketing | 31 |
| 3 | 31 |
| Strin and Tin Cable Ends | 31 |
| othp and fin cabic thas | 31 |
| Complete Assembly | 34 |



Flexx-Sil™ Hi-Temp Festoon Cable

- Rated from -104°C to +165°C
- Ultra Flexible Alternative to PVC & Neoprene Festoon Cables
- Available in 18 AWG to 4 AWG Configurations
- Low Smoke/Zero Halogen (LSZH)

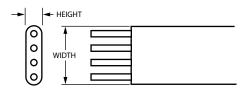
Cicoil's line of Flexx-Sil™ Festoon Cables are designed for continuous flexing, extreme temperature and higher voltage requirement applications. These UV-radiation resistant cables are an excellent alternative to PVC and Neoprene jacketed flat cables that do not provide reliability in severe environments. The clear Flexx-Sil™ jacket makes the cables highly flexible and ideal for extreme temperatures and harsh environments.



Cable

| Amp | Volts Conductor | | Volts Conductor No. of D | | s [inches] | Part |
|---------------------|-----------------|--------|--------------------------|-------|------------|---------------------|
| Rating ¹ | DC | Gauge | Conductors | Width | Height | Number ² |
| 15 | 20K | 18 AWG | 4 | 0.43 | 0.14 | CFC-18-4 |
| | | | 4 | 0.48 | 0.15 | CFC-16-4 |
| 19 | 20K | 16 AWG | 8 | 0.92 | 0.15 | CFC-16-8 |
| | | | 12 | 1.36 | 0.15 | CFC-16-12 |
| 27 | 20K | 14 AWG | 4 | 0.61 | 0.19 | CFC-14-4 |
| | 20K | 14 AWG | 8 | 1.16 | 0.19 | CFC-14-8 |
| 36 | 20K | 12 AWG | 4 | 0.75 | 0.24 | CFC-12-4 |
| 47 | 20K | 10 AWG | 4 | 0.92 | 0.29 | CFC-10-4 |
| 65 | 20K | 8 AWG | 4 | 1.17 | 0.35 | CFC-8-4 |
| 95 | 20K | 6 AWG | 4 | 1.47 | 0.40 | CFC-6-4 |
| 125 | 20K | 4 AWG | 4 | 1.64 | 0.47 | CFC-4-4 |

Dimensions



- 1. Amp rating is the maximum value for each conductor at room temperature of 70°F (21°C). Amp rating decreases as temperature increases.
- 2. High tensile, bare copper, silver plated conductors and insulated wires with specific color codes are available by request.

Cable Assemblies



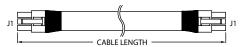
Please contact Cicoil for other connectors and length options.

| Cable Length (feet) | Part Number Addition |
|------------------------|-------------------------|
| 3 | -CA003 |
| 6 | -CA006 |
| 12 | -CA012 |

- 1. Append onto base cable Part Number for complete assembly. Example: CFC-18-4-CA003
- 2. Connector ratings may differ from cable ratings; refer to manufacturer specifications.

Assembly Dimensions

Options



Connectors

| Wire Gauge | Signal (J1) |
|------------|---|
| 18 | Gold Contacts - MOLEX, P/N 02-09-6110 9-Pos Housing - MOLEX, P/N 3092092 |
| 14-16 | Gold Contacts - MOLEX, P/N 02-09-6110 15-Pos Housing - MOLEX, P/N 19-09-2159 |
| 4-12 | Ring Lugs - Typical |

Cable Specifications

All engineering values are nominal and subject to change.

Festoon / p1of1 / 2021-08-25

Mechanical

Conductors: Ultra flexible, finely stranded, tinned copper

Minimum Bend Radius:

- 6x cable height for intermediate flex
- 10x cable height for continuous flex

Outer Jacket Durometer Rating: 65 (Shore A)

Environmental

Temperature Rating: -104°C to +165°C (higher temperatures available) Moisture Rating: Submersible, Salt Water Resistant

Cleanroom Rating: Class 1, Zero Particulates

Extreme Environments: Sunlight, UV Light, Alcohol, Chemical and Oil Resistant Low Smoke/Zero Halogen (LSZH): Has passed testing for smoke, toxicity, flammability and halogen content, by UKAS certified lab

Electrical

Outer Jacket Dielectric Strength: 450 volts/mil (17.7 kv/mm) See Electrical Rating Chart on Page 53

| Unlimited Cable Design | 2 |
|---------------------------------------|---|
| Low Friction Options | 3 |
| StripMount™ Integrated Mounting Strip | 3 |
| Integrated Tubing | 3 |
| SuperTuff™ Jacket | 3 |
| Colored Jacketing | 3 |
| Strip and Tin Cable Ends | 3 |
| Complete Assembly | 3 |
| | |

Page



Hi-Flex Unshielded Single Conductor Cable

- Ideal for Power Applications Requiring Voltages up to 42,000 Volts DC
- Excellent Alternative to PVC & Teflon Wire in Confined Area and Motion Applications
- Available from 4 AWG to 30 AWG
- Low Smoke/Zero Halogen (LSZH)

Cicoil's Hi-Flex Unshielded Single Conductor Cable is ideal for high voltage and extreme temperature applications. Ultra-flexible, finely stranded wire conductors are used for maximum flexibility and long life in dynamic, flexing applications. Cicoil's patented extrusion process encapsulates the wire conductor in a crystal clear, flexible, yet very durable Flexx-Sil™ insulation.



Cable

| Amp Rating ¹ | Volts DC | Conductor Gauge | Diameter [inches] | Part Number² |
|-------------------------|-------------|-----------------|----------------------|-----------------|
| 3 | 10K | 30 AWG | 0.21 | 969M101-30-1 |
| 5 | 12K | 28 AWG | 0.21 | 969M101-28-1 |
| 6 | 12K | 26 AWG | 0.22 | 969M101-26-1 |
| 7 | 12K | 24 AWG | 0.22 | 969M101-24-1 |
| 8 | 31K | 22 AWG | 0.23 | 969M101-22-1 |
| 10 | 31K | 20 AWG | 0.24 | 969M101-20-1 |
| 15 | 42K | 18 AWG | 0.25 | 969M101-18-1 |
| 19 | 42K | 16 AWG | 0.26 | 969M101-16-1 |
| 27 | 42K | 14 AWG | 0.28 | 969M101-14-1 |
| 36 | 42K | 12 AWG | 0.30 | 969M101-12-1 |
| 47 | 42K | 10 AWG | 0.33 | 969M101-10-1 |
| 65 | 42K | 8 AWG | 0.39 | 969M101-8-1 |
| 95 | 42K | 6 AWG | 0.44 | 969M101-6-1 |
| 125 | 42K | 4 AWG | 0.50 | 969M101-4-1 |

Dimensions



Note

- 1. Amp rating is the maximum value for each conductor at room temperature of 70°F (21°C). Amp rating decreases as temperature increases
- 2. High tensile, bare copper and silver plated conductors, insulated wires with specific color codes are available by request. Minimums may apply.

Cable Assemblies



| Please contact Cicoil for other |
|---------------------------------|
| connectors and length options. |

| Cable Length (feet) | Part Number Addition |
|------------------------|-------------------------|
| 3 | -CA003 |
| 6 | -CA006 |
| 12 | -CA012 |

- 1. Append onto base cable Part Number for complete assembly. Example: 969M101-30-1-CA003
- 2. Connector ratings may differ from cable ratings; refer to manufacturer specifications.

All engineering values are nominal and subject to change.

Assembly Dimensions



· Signal (J1): Ring Lug

Cable Specifications

Mechanical Conductors: Ultra flexible, finely stranded,

tinned copper Minimum Bend Radius:

- 6x cable height for intermediate flex
- 10x cable height for continuous flex

Outer Jacket Durometer Rating: 65 (Shore A)

Environmental

Temperature Rating: -104°C to +165°C

Moisture Rating: Submersible, Salt Water Resistant

Cleanroom Rating: Class 1, Zero Particulates

Extreme Environments: Sunlight, UV Light, Alcohol, Chemical and Oil Resistant Low Smoke/Zero Halogen (LSZH): Has passed testing for smoke, toxicity, flammability and halogen content, by UKAS certified lab

Electrical

Outer Jacket Dielectric Strength: 450 volts/mil (17.7 kv/mm) See Electrical Rating Chart on Page 53

| | rage |
|---------------------------------------|------|
| Unlimited Cable Design | 28 |
| Low Friction Options | 30 |
| StripMount™ Integrated Mounting Strip | 30 |
| Integrated Tubing | 31 |
| SuperTuff™ Jacket | 31 |
| Colored Jacketing | 31 |
| Strip and Tin Cable Ends | 31 |
| Complete Assembly | 34 |
| | |



Thermocouple Cable /

- Ideal for Control Instrumentation & Temperature Sensing **Applications**
- Rated from -104°C to +260°C
- Available in Type J & Type K Versions with 1 8 Conductors
- Halogen Free Flame Retardant (HFFR)

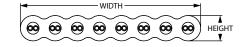
Cicoil Thermocouple Cables are ideal for high performance temperature sensing applications, where flexibility and reliability are needed. Available in flat cables, with up to 8 thermocouples, and encased in Cicoil's clear Flexx-Sil™ jacketing, these cables provide high performance and compact packaging for the most demanding thermocouple applications.



Cable

| Tuna | Conductor Gauge | No. of Conductors | Dimension | Part | |
|------|--------------------|----------------------|-----------|--------|---------|
| Туре | | | Width | Height | Number |
| | 28 AWG | 1 | 0.14 | 0.14 | TC-J-01 |
| | | 2 | 0.27 | 0.14 | TC-J-02 |
| J | | 4 | 0.54 | 0.14 | TC-J-04 |
| | | 8 | 1.08 | 0.14 | TC-J-08 |
| | 28 AWG | 1 | 0.14 | 0.14 | TC-K-01 |
| V | | 2 | 0.27 | 0.14 | TC-K-02 |
| K | | 4 | 0.54 | 0.14 | TC-K-04 |
| | | 8 | 1.08 | 0.14 | TC-K-08 |

Dimensions



Cable Assemblies



Please contact Cicoil for other connectors and length options.

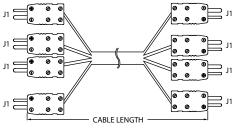
| Cable Length (feet) | Part Number Addition |
|------------------------|-------------------------|
| 3 | -CA003 |
| 6 | -CA006 |
| 12 | -CA012 |

- 1. Append onto base cable Part Number for complete assembly. Example: TC-J-24-CA003
- 2. Connector ratings may differ from cable ratings; refer to manufacturer specifications.

All engineering values are nominal and subject to change.

Thermocouple / p1of1 / 2021-08-25

Assembly Dimensions



• Type J Signal (J1): Omega, P/N SMPW-CC-J-M

Options

• Type K Signal (J1): Omega, P/N SMPW-CC-K-M

Cable Specifications

Mechanical

Minimum Bend Radius:

Conductors:

Environmental

Temperature Rating: -104°C to +260°C

- 6x cable height for intermediate flex

- 10x cable height for continuous flex

Outer Jacket Durometer Rating: 65 (Shore A)

- Type J: Ultra Flexible Iron and Constantan

- Type K: Ultra Flexible Chromel and Alumel

Moisture Rating: Submersible, Salt Water Resistant

Cleanroom Rating: Class 1, Zero Particulates

Extreme Environments: Sunlight, UV Light, Alcohol, Chemical and Oil Resistant


Outer Jacket Dielectric Strength: 450 volts/mil (17.7 kv/mm)

See Electrical Rating Chart on Page 53

| Unlimited Cable Design | 2 |
|---------------------------------------|---|
| Low Friction Options | 3 |
| StripMount™ Integrated Mounting Strip | 3 |
| Integrated Tubing | 3 |
| SuperTuff™ Jacket | 3 |
| Colored Jacketing | 3 |
| Strip and Tin Cable Ends | 3 |
| Complete Assembly | 3 |
| | |

Page





Customizing Cicoil Flat Cables

Cicoil's patented extrusion process enables the production of virtually any flat cable configuration. But it doesn't end there. Within a single cable you can integrate power wire, signal wire, hollow tubing, and fiber optics. Add elements to provide special attributes, such as GlideRite™ for low friction, FlexRail™ for carrier-free repetitive motion, or StripMount™ for fast and easy installation.

This sections covers the basics.

| Unlimited Flat Cable Design | 28 |
|---------------------------------------|----|
| Online Cable Configurator | 29 |
| Low Friction Options | 30 |
| StripMount™ Integrated Mounting Strip | 30 |
| Flat Cables with Tubing | 31 |
| SuperTuff™ Jacketing | 31 |
| Colored Flat Cable | 31 |
| Cable End Preparation | 31 |
| | |



Unlimited Flat Cable Design

Create exactly the cable needed, in the smallest possible package. Save space and reduce cost. The flexible cable jacket and finelystranded wire conductors combine to make Cicoil's cables the most flexible on the market. Tested for tens of millions of cycles, Cicoil flat cables deliver reliable performance and long life.

> For repetitive motion, vibration, tough environments, and temperature extremes there is simply no better option than Cicoil flat cables.



Cicoil Patented Technologies



Cicoil invented the highest performance, most versatile flat cables on the planet,

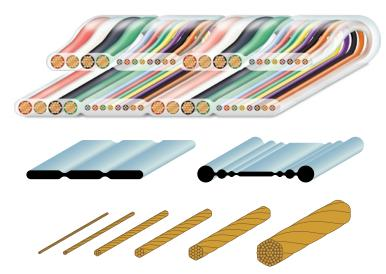
and we are extremely proud to have received numerous US and worldwide patents for our unique technologies and products. Cicoil's ongoing innovations enable us to design and manufacture high performance cables that exceed the demands of our customers' toughest applications.

Any Wire or Cable Element



Cicoil's patented extrusion process allows the addition of an unlimited variety of conductors, such as coaxial, video, and fiber optics. Design your own cable with our easy-to-use Configurator (See next page).

Bare Wire, Insulated and Shielded Conductors, Twisted Pair, Coax, Fiber Optics, Tubing



These patented flat cables are available with wire gauges from 4 to 44 AWG, in virtually any configuration required. Cicoil's patented extrusion process allows multiple wires to be placed in a flat cable, precisely controlling the wire spacing, the insulation thickness, and the overall cable shape.

Specify Cicoil Flat Cables when...

- PVC will melt, break, or burn
- PTFE is too stiff for repetitive motion
- Operation is in temperature and environmental extremes
- Cables must withstand medical or industrial chemicals
- Repetitive motion, vibration, or shock will damage other cables
- Cables must be soft to the touch
- Application must meet NASA or ESA outgassing requirements

Flat Cables with Tubing




Add hollow tubing to cables for transporting fluid and gasses or make a flat cable with only tubes.

- Standard PTFE, Tygon® and PVC tubes can be integrated in any cable
- Most diameter sizes supported
- Specify any location and number of tubes in combination with other conductors
- More information on Page 30



Online Cable Configurator - Easy as 1-2-3!

Design Your Own Flat Cable in Just Minutes! Over 10 Million Potential Configurations. Try It Today!



Custom design your own cable in real time at Cicoil.com with our online Cable Configurator. It features drag & drop simplicity to design any flat cable, and get an immediate drawing and quote.

Shipped In Less Than 2 Weeks!


Your custom cable is manufactured and shipped within two weeks of your order.



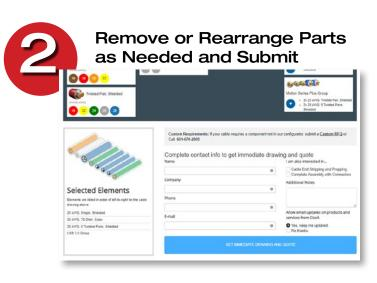
Cables can be constructed of many elements, including shielded Power conductors, shielded Signal conductors, Video and Coax wires, Tubing for Fluids or Gases, and other design elements like Cicoil's patented StripMount™ fastening strip. Immediately after constructing a flat cable design, you will receive an engineering drawing and a price quotation.


Try out the Cicoil Flat Cable Configurator today. Find it at:

https://www.cicoil.com/flat-cable/configurator












Low Friction Options




GlideRite™:

- The lowest friction available, the cable is as slippery as Teflon®
- Compound is chemically bonded to the cable, and will not rub or
- Cable retains all performance characteristics, including temperature range and flexibility (See Tech Note).
- Continuous lengths not available, cable needs to be supplied in 30-80 foot lengths

SlideRite™:

- Reduced friction, similar to a PVC cable jacket
- Compound is chemically bonded to the cable, and will not rub or
- Cable retains all performance characteristics, including temperature range and flexibility
- Continuous lengths can be coated
- Makes cables slightly cloudy in color

StripMount™ Integrated Mounting Strip




Cicoil's StripMount™ design makes it quick and easy to mount cables to any surface. The patented design allows for holes to be easily punched or drilled through the StripMount™ cable reinforcement at whatever intervals you need. Use any fasteners to attach the cable to any surface. Rather than using expensive, difficult cable management systems, StripMount™ lets you attach cables anywhere. You can even stack up and drill through multiple cables!

Benefits:

- Standard fasteners mount cables to any surface
- Saves space by eliminating cable conduit and cable tie systems
- Fiberglass-reinforced strip has 250 lbs. holding force
- Stackable: Multiple cables can be stacked and secured by a single fastener

StripMount™ is available with any Cicoil cable.





Flat Cables with Tubing

Cicoil excels at incorporating tubing into our flat cables. Flat cables can include tubing for gases and/or liquids, right alongside power, signal, data or video conductors. We also manufacture many cables that are 100% tubing, in a wide variety of sizes, configurations and tubing materials.

Versatility & Performance

- PTFE, PFA, Polyurethane, Tygon® and PVC Tubes can be used in Cicoil flat cables
- Multiple tube diameters are available, including a variety of tube diameters in a single flat cable
- Tubing can be included virtually anywhere, in any quantity, in any flat cable
- 'Tubing Only' cables also available, in multiple variations
- Simplify design and packaging by combining tubing with power, signal, data and video conductors, all in a single flat cable
- Custom shaped cables with tubing
- Class 1 Cleanroom Rated; Free of Halogens, Contaminants and Particulates



SuperTuff™ Cable Jacketing



Standard Cicoil Flexx-Sil™ jacketing carries a Durometer Rating of 65 (Shore A), and is very strong and durable. For more rugged environments, where cable is to be subject to impact or abrasion, we recommend that you specify Cicoil's **SuperTuff**™ formulation to deliver a Durometer Rating of 85.

Available with any flat cable.

Colored Cable Jacketing





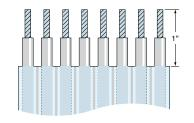


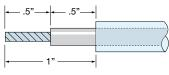
Cicoil produces colored cable jackets upon request. Black, white and lots of colors in between. Let us know what you need.

Cable End Preparation

Select this option to have Cicoil prepare one or both ends of cable for connectors or other termination. Cable will be stripped as illustrated.

- Cable jacket is removed 1" from end of conductors.
- Insulation (if present) is stripped 0.5" from end of conductors.







Save Space with Custom Flat Cables



Cicoil custom cables solve many critical space. weight, and assembly issues. Packaging many conductors using flat cables provides solutions in high performance, tight-fitting military and aerospace applications. And Cicoil's unique cable forming capability means cables can take virtually any shape, eliminating costly flex circuits or wiring costs.

Tiny Cables. Flex Circuit Alternative.



Soft and pliable cables encapsulated in medical grade Flexx-Sil™ jacketing encapsulates wires as small as 44 AWG. Resists alcohol and chlorine bleach washes, and easily withstands autoclaving. Compatible with all medical connectors.

Wet and Wild



The water-repellent characteristics of Flexx-Sil™ jacketing make our cables immune to immersion, high humidity, fungus, and damp operating environments. Ideal for washdown, auto-clave, and other wet applications.

Flexibility: The King of Motion



Flexibility and flat profile make them the undisputed champion of motion control applications. Also available with our Gliderite coating that prevents binding in densely packed carriers. Our Motion Series cables are ready for 1-, 2- or 3-axes systems. Bulk cables are available in continuous lengths; or have Cicoil provide a complete assembly, 100% tested and ready to install

Bring on the Heat...and Cold!




Cicoil delivers exceptional reliability under a broad range of temperatures. Our cables retain their electrical properties and flexibility in temperatures from -104°C to +260°C. They also withstand exposure to high levels of ultraviolet, radiation and ozone with no adverse effects.

Online Configurator



Go to Cicoil.com and see how easy it is to design the specific cable you need. Combine signal, power, tubing, video into a single high-flex flat cable, then get an instant engineering drawing and price for your own cable! Plus Cicoil will deliver your custom flat cable in two week or less. Check out this great design tool at Cicoil.com.



Cicoil crystal-clear flat cables deliver unsurpassed versatility & performance!

- Perfect Fit: Cicoil's patented extrusion process gives you exactly the cable you need, in the smallest possible package.
- Flexible: The most flexible cable you can buy, for the toughest motion applications.
- **Extreme Environments:** Excels in temperatures from -65°C to 260°C, and under exposure to water, oil and the harshest chemicals.
- **Quality:** Jet fighters rely on Cicoil cables, and so can you. Our ISO 9001 (AS9100) quality system ensures "mission-critical" reliability.



Bare Wire, Insulated and Shielded Conductors, Twisted Pair, Coax, Fiber Optics, Tubing











Cicoil Cable Assemblies

Cicoil will produce complete cable assemblies to your specifications with the connectors of your choice.

Cicoil has designed and manufactured thousands of custom cable assemblies. Our experienced engineers work closely with our customers, designing assemblies to meet the most demanding requirements, often in mission-critical applications. Challenge us with your toughest specs and give Cicoil's design engineers an opportunity to show you why "Specials Are Standard at Cicoil."

Each and every cable assembly is 100% tested for electrical performance and physical dimensions before shipment to a customer. Our new, automated cable testing equipment is capable of inspecting 2,000 point-to-point connections, as well as hi-pot, resistance, and other electrical tests. Sophisticated SPC software allows rigorous six-sigma and Pareto analysis, for continuous improvement of our processes and products.

Custom Cable Assemblies from Cicoil


34-35



Cable Assemblies - "Specials Are Standard at Cicoil"

Cicoil's experienced engineering team works with customers to design cable assemblies that meet the specific needs of the toughest applications. Using advanced Solid Modeling and Cable Design Software, our engineers are able to meet the most difficult requirements of the most challenging, mission-critical applications. Custom-shaped cables, with complex molding, tubing, or vacuum requirements, utilizing a wide variety of connectors, are standard at Cicoil.

See below for examples of our custom assemblies. Please call Cicoil to speak to an engineer about your application.



Any Connector

- 'D' Sub, Micro 'D', and Nano connectors for small gauge wire
- Circular connectors, Mil-Spec and Industrial
- Lightweight Fiberglass 'Header' Connectors machined in-house
- Assemblies available with virtually any connector









Custom Shapes - Formed Cables Custom shaped cable assemblies fit precisely into compact spaces Complex formed shapes possible, using our 3D modeling software Formed cables retain all performance characteristics, including flexibility **Torsional Flex**

Cables are easily slit for Torsional Flexing.



Space/Vacuum

- Space/Vacuum Cables meet NASA and . ASTM E-595 Low Outgassing Requirements of <1% TML (Total Material Loss), and <0.1% CVCM (Collected Volatile Condensable Material)
- Cables are 100% tested and certified to be low outgassing
- Cables meet Class 1 Cleanroom requirements, with zero particulates





Tubing

- Tubing can be incorporated into any Cicoil Flat Cable
- Teflon®, PVC, Polyurethane or Tygon® Tubing Options available, in standard sizes up to .375" diameter
- Flat 'Tubing Only' cables available, with a mix of virtually any tubing types and sizes
- Tubing Assemblies with Tri-Clamp Fittings, Barbed connectors or Luer Adapters available

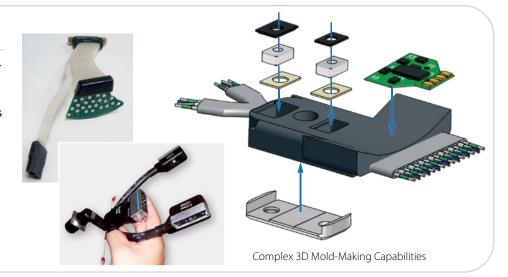






Molding

- Molded connector backshells from hard or flexible Mil-Spec materials
- Complex molding capabilities, including PCBs, metal plates, and insulated junctions
- All tooling designed and manufactured in-house, for fast prototyping



Cable Assemblies / p3of4 / 2021-08-25



One Cable to Rule Them All!



Deliver Signal, Power, Liquid and Gas in a single. unified, highly flexible flat cable. PTFE tubing available for Motion Series Plus cables adds fluid dispensing or pneumatic control capabilities. Applications include medical diagnostic equipment, wafer-handling robots, painting robots, and automated pick-and-place equipment, etc.

Online Configurator - Design Your Cable



Go to Cicoil.com and see how easy it is to design the specific cable you need. Combine signal, power, tubing, video into a single high-flex flat cable, then get an instant engineering drawing and price for your own cable! Plus Cicoil will deliver your custom flat cable in two weeks or less. Check out this great design tool at Cicoil.com.

High Flex Cables for Surgical Robotics



Unsurpassed flexibility, compact size, and custom shapes deliver the precision for medical robotics. Our patented Flexx-Sil™ flat cable jacketing is "selfhealing" and halogen-free, so will not delaminate or degrade due to exposure to steam, water, alcohol, UV light, mechanical abuse, autoclave and many

Wet and Wild



The water-repellent characteristics of patented Flexx-Sil™ jacketing make our cables immune to immersion, high humidity, fungus, and damp operating environments, Ideal for washdown, autoclave, and other wet applications.

Any Wire. Any Shape. Any Size



Our patented extrusion process allows wire gauges from 4 to 44 AWG, in virtually any configuration required. Power, Signal, Video, Coax, Cat 5e, plus Fiber Opitics and tubing for liquids and gases. Multiple wires and conduits are placed in the flat cable, with precise control of the wire spacing, the insulation thickness, and the overall cable shape. Designers can create exactly the cable needed.

Touch It! We'll Send You a Sample



Pictures and words can't fully describe Cicoil Flexible Flat Cable. We want you to have a sample in your hands to discover the flexibility and suppleness! Your cable sample will arrive neatly wrapped in our latest full color information kit. Use the request form at Cicoil.com to receive your Info Kit and Sample.

Flexx-Sil[™] Cables for **Medical Devices** Soft, Supple, Inert & Versatile

Cicoil® High Flex Flat Cables

- Water, steam (autoclave) and chemical resistant
- Combine power, signal, video and tubing in a single flat cable
- Conductors as small as 44 AWG support miniature electronics
- 10 million+ flexing cycle life
- Eliminate cable carrier tracks
- Online Configurator delivers instant price quotes

Cicoil Flexx-Sil™ encapsulated cables are used in a wide variety of medical applications, including medical robotics, testing equipment, and also human medical devices like hearing aids.

Flexx-Sil™, Cicoil's patented silicone formulation, is approved for most medical applications, and medical grade cables for human implant use are also available.

Find out how to simplify your product design and packaging with ultra flexible flat cables by visiting Cicoil.com today.

www.Cicoil.com











Cicoil Cable Technology

Cicoil Flat Cables are The Clear Choice™ for repetitive motion, vibration, harsh environments, temperature extremes, and confined spaces. They provide unsurpassed flexibility, while simultaneously providing superior durability and the ability to operate in extreme environments. This section covers the many technical reasons why Cicoil flat cables are The Clear Choice[™] for the most demanding applications.

| Patented Extrusion Process Key to Flexibility | 38 |
|--|-------|
| Top 10 Reasons to Use Flat Cable | 38 |
| Flat Cable vs Round Cable | 39 |
| Flexx-Sil™ Cable Technology | 40 |
| Cleanroom Cables Outgassing Performance | 41 |
| Cicoil Flat Cables vs Alternatives | 42-49 |
| Harsh Environments Bend Radius and Life Cycles | 50 |
| Certifications and Approvals | 52 |
| Current Ratings for Wire | 53 |

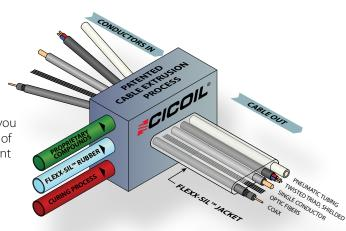


Patented Extrusion Process

The exclusive, patented Cicoil extrusion process produces flat cables in continuous lengths. Cicoil's process combines multiple elements into a single flat cable, including:

- Single Conductor
- Shielded Conductors
- Tubing
- Cat 5e
- Camera Link™
- Fiber Optics
- Coax and Twinax

This capability can save you space and reduce much of complexity of your current cabling requirements.



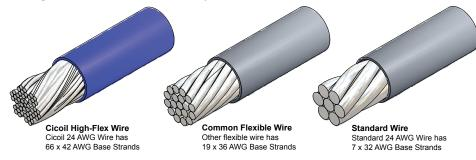
Cicoil Patented Technologies



Cicoil invented the highest performance, most versatile flat cables on the planet, and we are extremely proud to have received numerous US and worldwide patents for our unique technologies and products. Cicoil's ongoing innovations enable us to design and manufacture high performance cables that exceed the demands of our customers' toughest applications.

The Key to Superior Flexibility: Finer Base Strands

Most industrial wire is made up of multiple wire strands, called 'base strands', rather than being made of a solid piece of metal. Multiple strands make the wire more flexible, allowing it to bend and flex more easily than solid metal.



The finer the base strand, the more flexible the wire. As shown above, standard 24 AWG wire has 7 base strands, 'flexible' wire has 19 base strands, while Cicoil High-Flex wire has 66 base strands. All Cicoil wire has base stranding of 40 AWG minimum, versus 36 AWG and larger in other 'flexible' wires. **Cicoil wire conductors have 2x to 3x** *more* **base strands than competitive 'flexible' wire.** This makes Cicoil wire extremely flexible, as wires with smaller base stranding will have a much smaller bend radius than wires with larger stranding. In addition, finer stranded wire has significantly longer life in flexing applications, as bending stresses are distributed across many more wires strands, thereby dissipating the strain on the overall wire conductor.

Cicoil flat cables only use High-Flex, finely stranded wires, which are the most flexible wires available. The combination of our high-flex wire and the ultimate flexibility of our Flexx-Sil™ insulation make Cicoil flat cables the most flexible flat cable you can buy.

When you need the ultimate in flexibility, you need Cicoil.

Top 10 Reasons to

1. Reliability

The simplicity of flat cable with its parallel conductor geometry eliminates many of the common sources of wiring error and malfunction. Registration of the conductors is one-to-one with the terminating connector or board so that proper contact assignment is almost automatic.

2. Weight Reduction

The use of flat cable often eliminates much of the conventional wire weight. Such things as redundant insulating materials, fillers and tapes are not required. In addition, the composite flat cable construction is so mechanically strong that it is not necessary to have large conductors for strength. The copper cross-section can thus be reduced to what's required to carry the current load or to satisfy voltage drop requirements.

3. Space Efficiency

Eliminating unnecessary insulating, fillers and tapes reduces the bulk and physical volume of flat cables. In addition, their low profile enables them to hug surfaces and take advantage of tight, or normally-unused space. A rectangular cross-section allows flat cables to stack, or layer, with almost no wasted dead space between cables, providing maximum conductor density for a given volume.

4. Flexibility

Flat cable is extremely flexible when bent in the plane of its thin cross-section. This flexibility has been utilized in applications where continuous or high flexing is necessary, e.g. drawers, doors, rotating arms, etc.

5. Greater Strength

Strength is enhanced by the fact that all conductors and insulation equally share tensile loads.



Use Flat Cables

6. Consistent Electrical **Characteristics**

Because the conductor spacing is fixed and the geometry of the cable is constant, the electrical characteristics, such as impedance, capacitance, inductance, time delay, crosstalk and attenuation, are consistent.

7. Greater Current Carrying Capacity

Flat cables have greater surface-tovolume ratio than their round cable counterparts, consequently having higher efficiency in dissipating heat. This allows a higher current level for a given temperature rise and conductor crosssection.

8. Reduced Skewing Effects

Due to the conductors having the exact physical and electrical length, along with a continuous and consistent dielectric, time delays between signals within a given flat cable are minimized.


9. High-Density Interconnections

The cabling density achievable using flat cable is superior to that using conventional cable because of the high wire-to-cable cross-sectional density. Layers of flat cable are more effectively packed for higher conductor density than round cable.

10. Ease of Handling

Flat cable folds and bends readily, conforms to the mounting area, fastens easily with clamps, adhesive, or double-faced tape, and eliminated the installation and lacing difficulties associated with round wire cabling. Visible conductor in a fixed position within the dielectric simplify coding, inspection and circuit tracing.

Flat Cables VS Round Cables




Cicoil flat cables have many advantages over round flex cables. Round cables feature insulated wires in a bundle which is surrounded by several layers of other material. The bundle is usually wrapped in either a textile material or a polymer chosen to minimize frictional heating as the cable moves. A PVC jacket surrounds these layers. In shielded cables, there is an additional set of layers consisting of another low-friction wrap, braided copper, and an overall jacket of PVC or other material selected for abrasion resistance. A problem with this construction is its use of multiple layers of insulation and special low-friction materials necessary to reduce the friction that arises as cables go through numerous cycles of repetitive motion.


Cicoil's Flat Cables make more efficient use of insulating material. It needs no low-friction tapes and fillers because conductors don't move within the Flexx-Sil™ material that forms the outer iacket. And when bent in the plane of its thin cross section, Cicoil Flat Cables have inherently more flexibility than round cable. The flat form factor of Cicoil cables also provides better heat dissipation than round cables because there is more surface area for a given volume. The larger surface area lets flat cables carry a higher current level for a given temperature rise and for conductors of a given cross section. Conductors in flat cable also have a fixed geometry that makes for consistent and non-varying electrical qualities. The spacing of conductors in the extruded Flexx-Sil™ jacketing never changes as the cable moves. Thus cable impedance, inductance, capacitance, time delay, crosstalk, and attenuation all remain constant. Similarly, the conductors in the cable all have the same physical and electrical length. This, coupled with

Flat Cables for Efficient Packaging

Cicoil Flat Cable



Common Round Cable



Using Cicoil Flat Cable vs Round Cable allows an equivalent number of conductors in a much smaller space. When compactness is one of the attributes you are striving for, Cicoil Flat Cable is your best option.

the fact that the dielectric dimensions stay constant, means that signal skewing and differential time delays between signals in the cable stay at a minimum.

Cicoil flat cables form an inherently high-density interconnect system. Packing density of flat cable is higher than is possible with round cables. The fact that conductors can be visible in the clear Flexx-Sil™ extrusion simplifies coding, inspection, and tracing circuits for trouble shooting.

Cable Technology / p3of17 / 2021-08-25



Flexx-Sil™ Cable Jacketing - Simply Superior

Cicoil invented the ribbon cable in 1956, and we have continually perfected and improved our technology to make high performance flat cables. After years of extensive R&D, Cicoil achieved a breakthrough in the method and materials used in making our flexible flat cables. In combination with our patented extrusion process, Cicoil developed an exclusive material which is ideally suited to high flex, high performance flat cable applications. This unique material is called Flexx-Sil™, and it combines the best aspects of the silicone rubber polymer with our exclusive extrusion process, to make the most advanced cable jacketing material available in the marketplace.

Flexx-Sil™ cable jacketing provides the following high performance features:

- Temperature Extremes Operates at temperatures from -104°C to +260°C. Also stays flexible in temps as low as -100°C.
- Flexibility Has the natural flexibility of silicone rubber, which is more than twice as flexible as PVC or PTFE insulation.
- Crystal Clear Flexx-Sil[™] is crystal clear, and virtually translucent, clearly showing the purity and the cleanliness of the material
- Low Outgassing The purity of Flexx-Sil™ means that it has very low outgassing characteristics, as the molecular bond is extremely strong, and the extrusion process results in virtually zero impurities.
- Durable Flexx-Sil[™] has a Durometer of 65 (Shore A), and can be provided in a SuperTuff[™] version with a Durometer of 85 (Shore A).
- Zero Particulates The purity of Flexx-Sil™ results in a Class 1 Cleanroom rating, as the insulation material has zero particulates
- Halogen Free Flexx-Sil™ jacketing is 100% Halogen Free
- Water/Chemical/UV Resistant Flexx-Sil[™] jacketing is water proof (including immersion), is resistant to most chemicals, and can operate for years in intense UV and sunlight conditions.

Flexx-Sil™ Composition

The description and composition of Cicoil Flexx-Sil™ jacket is as follows:

Generic Description: Ultra pure, zero

additives and no contaminants.

Physical Form: Flexible yet durable

Color: Translucent clear

Odor: None

NFPA Profile: Health 0 Flammability 1

Instability/Reactivity

Physical and Chemical Properties – physical and mechanical, per ZZ-R-765E

| Property | Unit | Test Method | Value |
|-----------------------|---------------|----------------------|-------------|
| Temperature range | ۰C | ASTM D2137 & UL 94HB | -104 to 260 |
| Hardness | Shore A | ASTM D2240 | 65-70 |
| Water Absorption | % vol. change | ASTM D471 | <+5 |
| Tensile Strength | PSI | ASTM D412 | >800 |
| Elongation at Break | % | ASTM D412 | >400 |
| Tear Strength | lb/in Die B | ASTM D624 | 280 |
| Brittle Point | °C | ASTM D2137 | -70 |
| Flame Retardant Temp. | °C | UL94HB & IEC332 | 260 min |
| Decomposition Temp. | °C | PTL 13057 | 446.2 |
| Combustion Temp. | °C | PTL 13057 | 710.3 |

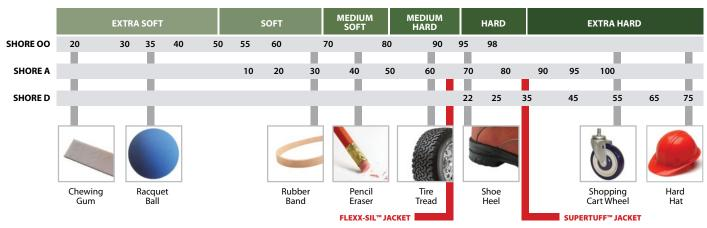
Chemical Resistance

For more information visit: http://www.cicoil.com/PDF/chemc2.pdf (11 page document)

Durometer of Cicoil Flexx-Sil™ Cables

Cicoil's Flexx-Sil™ Cable Jacket has a rating of Shore A65. This rating offers a tough yet flexible jacket that can resist impacts and other physical abuse. See the chart below for a simple way to relate shore ratings to common objects.

Rubber Hardness - The Shore Scale





Cicoil Cleanroom Cables

Cicoil cables are suitable for use in class 1 to 100,000 cleanroom environments. No particulates are generated from Cicoil cables during use in static or dynamic applications.

Product Type: Cicoil Ultraflex cables

Product Family: Flat and round cables using Flexx-Sil[™] jacket

Effectivity: Cicoil flat and round cables Applicable Standard: ISO 14644-1 (ISO 3 - 8) **Applicable Standard: FED STD 209E**

Verification Detail:

- Optical Particle counter and logging
- Time duration testing = 120 minutes
- Static and dynamic* specimen testing

*Dynamic speed testing velocities varied from 0.2 to 10 ft./min.

Air Flow Verification:

- Airflow volume control baseline verified
- Air velocity control baseline verified
- Unidirectional flow area baseline verified
- Room air exchange rates baseline verified
- HEPA filter integrity verified
- Temperature / relative humidity baseline verified



DATA

Cable Technology / p5of17 / 2021-08-25

| | Particle | | |
|------------------------|------------|---------------------------|--|
| Static/Dynamic | SIZE μm | COUNT Particles/cu-ft. | |
| Static | 5.0 | 0 | |
| Dynamic (0.2-10ft/min) | 5.0 | 0 | |
| Static | 1.0 | 0 | |
| Dynamic (0.2-10ft/min) | 1.0 | 0 | |
| Static | 0.5 | 0 | |
| Dynamic (0.2-10ft/min) | 0.5 | 0 | |
| Static | 0.3 | 0 | |
| Dynamic (0.2-10ft/min) | 0.3 | 0 | |
| Static | 0.2 | 0 | |
| Dynamic (0.2-10ft/min) | 0.2 | 0 | |
| Static | 0.1 | 0 | |
| Dynamic (0.2-10ft/min) | 0.1 | 0 | |

Cicoil Cables Outgassing Performance

Cicoil outgassed cables meet the following outgassing requirements:

Details

Certified to Total Mass Loss (TML): <1.00%

CVCM (Collected Volatile Condensable Materials): < 0.10%

Vacuum Bake (PSI): 10⁻⁶ torr Vacuum Bake (Temp): +160°C Vacuum Duration (h): 48 hours

Other Ratings:

NASA Outgassing Specification: Spec 1124

Standard Test Method for TML and CVCM: ASTM E595-93

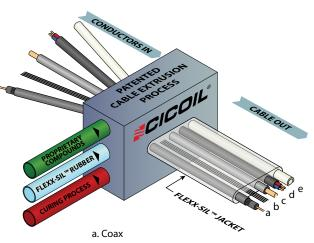
- 1. Outgassing certificates available upon request.
- 2. Additional outgassing fee may apply, contact Cicoil for details.






Extruded Flat Cables VS PTFE Flat Cables

Extruded Flat Cables



- b. Optic Fibers
- c. Single Conductor
- d. Twisted Triad, Shielded
- e. Gas or Liquid Tubing
- Extruded in continuous lengths
- Automated, climate controlled process
- Easy setup of wide variety of cables
- Flexx-Sil[™] jacket has complete integrity, totally surrounding the cable elements in a durable one-piece construction

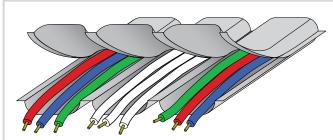


■ Cable shape customizable and infinitely repeatable




■ -104°C to +260°C (-155°F to +500°F). Our flat cable temperature capability exceeds even specialized PTFE jacketed cables.

PTFE Flat Cables



1. 2-Piece Construction: Two PTFE shell halves are bonded together to produce the flat cable jacket for the enclosed wires.



2. Loose Wires: Wires are loose inside the two-piece cable jackets, rubbing against each during flexing cycles, and requiring clamping devices to hold in place.



- 3. High Stiffness: PTFE jacketing is fairly stiff, resulting in less flexibility and higher bend radiuses than highly flexible Flexx-Sil™ jacketing. Image above shows the greater natural flexibility of Cicoil extruded flat cable.
- 4. Limited Variation. Manufacturing process to produce two-piece PTFE flat cables results in a limited number of variations, and limited cable widths and lengths.



| Extruded Flat Cables | STRENGTH | & PERF | ORMANCE | PTFE Flat Cables |
|---|------------------|--------|---|---------------------|
| Cable is solid, one-piece construction, due to the coextrusion process. | ontinuous | VS | Two-piece construction is an inherent weak more likely to separate during operation, fle to heat, cold, and/or chemicals. | |
| Each element in Cicoil cables are completely surrou Flexx-Sil [™] jacket, ensuring that they do not rub again and wear during operation. | | VS | Conductors are loose inside the cable halve premature wear as they rub together during | |
| Cicoil Flexx-Sil™ material is naturally much more flex allowing tighter bend radiuses and longer flex life. | ible than PTFE, | VS | PTFE is stiff, requiring larger bend radiuses, space and limits flex life. | which takes up more |
| Cicoil flat cables handle extreme heat and cold. | | VS | PTFE cables burn and melt under exposure stiff and crack in extremely cold temperatur | |
| Flexx-Sil [™] is 'self-healing' from small punctures, and c easily be repaired in the field. | cable damage can | VS | Any damage to PTFE shell can't be repaired, replacement cable. | necessitating a new |

| Extruded Flat Cables | VERSATILITY & COST | PTFE Flat Cables |
|----------------------|--------------------|------------------|
|----------------------|--------------------|------------------|

| Virtually any outside cable profile can be created, exactly as the application requires. | VS | Pre-formed PTFE shells limit the cable profile and design. |
|--|----|--|
| Wide variety of wire conductors, tubing, mounting strip, even fiber optics can be easily incorporated into the cable. | VS | Existing cable shells limit the variety of conductors, and range of sizes, that can be incorporated into a single cable. |
| Cable conductors are completely surrounded by the Flexx-Sil [™] jacket, requiring limited clamping. | VS | Loose wires require extensive clamping, adding weight, inertia, and cost to overall cable. |
| Quickly and easily make new cables, virtually unlimited in width and length. New cables require only 100 foot minimum, and a small tooling cost. | VS | Existing cable shells limit cable width and length. For new cable designs, there are often high minimums and/or tooling costs. |

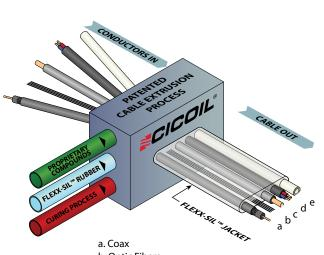
Summary

The results are clear: Cicoil's extrusion technology is the modern, automated way to produce high quality flat cables. PTFE flat cables are limited in reliability and performance, while often resulting in higher design and equipment costs.




Extruded Flat Cables VS Molded Flat Cables

Extruded Flat Cables



- b. Optic Fibers
- c. Single Conductor
- d. Twisted Triad, Shielded
- e. Gas or Liquid Tubing
- Extruded in continuous lengths
- Automated, climate controlled process
- Easy setup of wide variety of cable and tubing
- Flexx-Sil[™] cable jacket is produced with complete integrity and without any breaches through the encapsulation

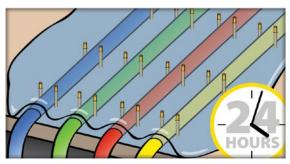


■ Cable shape customizable and infinitely repeatable

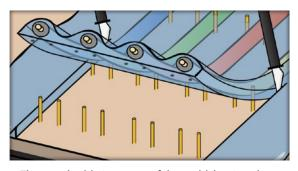
Molded Flat Cables




1. Wires are stretched between pins in a mold, and then liquid silicone plus additives are poured over the wires.



2. Multiple pours are needed to get proper thickness, and the molded cable takes 24-48 hours to fully cure.



3. The cured cable is cut out of the mold, leaving sharp edges and multiple holes.



4. The holes are filled in by hand, and the cable needs to be cured again.



| QUALITY | Molded Flat Cables |
|-----------|---|
| vs | Large variation in thickness, and inaccurate conductor spacing. Gravity causes molded cables to be thicker at the bottom, and thinner at the top. Thickness will vary throughout the length of the cable. |
| vs | Manual pouring and curing method means each cable will be unique, and there will be large variations among different cable batches. |
| VS | Limited by physical mold, usually no longer than 6 feet |
| VS | Molded cables take many hours to fully cure. While curing, the gooey cable will collect dust, metal chips, and other airborne debris. |
| GTH & REL | IABILITY Molded Flat Cables |
| vs | 'Bed of Nails' in tool leaves many holes in cable when pulled from the mold. These holes are then filled by hand, and the cable is cured again, resulting in a weaker cable construction. |
| | VS VS VS STH & REL |

| Extruded Flat Cables | VERSATILITY & COST | Molded Flat Cables |
|----------------------|--------------------|--------------------|
| | | |

flexibility of the cable.

| Virtually any outside cable profile can be created, exactly as the application requires. | vs | Manual pouring process does not allow complex or variations in profile, as the molding material will conform to the shape of the conductors. |
|---|----|--|
| Wide variety of wire conductors, tubing, mounting strip, even fiber optics can be easily incorporated into the cable. | VS | Conductor variation is limited, and tubing, fiber optics, etc., are not available. |
| Quickly and easily make new cables, only \$250 tooling cost. | VS | Expensive tooling for new cables, with long lead times. |

Summary

The results are clear: Cicoil's extrusion technology is the modern, automated way to produce high quality flat cables. The old fashioned method of hand pouring liquid to make molded cables is inefficient, inconsistent, and results in a lower quality flat cable.

Cicoil cables have rounded radiuses on each end, making them

stronger and also more flexible.

Molded cables are cut from the mold with Exacto blades, resulting

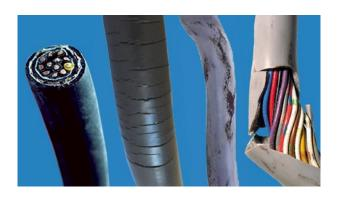
in sharp, square edges. This greatly lessens the strength and the



Extruded Flat Cables VS Round Cables







Extruded Flat Cables Round Cables QUALITY

The use of flat cable often eliminates much of the conventional wire weight. Its low profile allows them to hug surfaces and take advantage of tight, or normally unused space. Flat cables occupy just 50% of the space of comparable round cables.



Round cables require redundant insulating materials, fillers, tapes, textile wraps, additional layers, and lubricating agents, such as talc. Round cables tend to be bulkier than flat cables and take up more space.

Composite flat cable construction is so mechanically strong that it is not necessary to have large conductors for strength. The copper cross section can thus be reduced to what's required to carry the current load or to satisfy voltage drop requirements.



Round cables have lesser surface-to-volume ratio than flat cables, resulting in the need for larger conductor sizes to handle higher current requirements due to increased heat.

Computer controlled flat cable extrusion process allows for the same exact cable every time you order it and the crystal clear jacket is free of convolutions. Cable is cured continuously, with no debris or material contamination in an automated, climate-controlled environment



Round cable extrusion does not produce the exact cable every time it is manufactured. In addition, the outer jacket needs to have color additives to hide imperfections and convolutions. Most round cables are manufactured in open air environments exposed to contaminants, such as dirt and dust.

Extruded Flat Cables

STRENGTH & PERFORMANCE

Round Cables

Cable is solid, one-piece construction. Strength is enhanced by the fact that all conductors and insulation equally share tensile loads. Rounded edges of cable absorb stress as well.



Non-parallel conductors in a round cable contribute to unequal load sharing among all of the internal conductors, which limits the overall strength of the cable.

The flat form factor of Cicoil cables provides better heat dissipation than round cables because there is more surface area for a given volume.



Round cables incorporate multiple layers of wires, insulation, and fillers, so heat dissipation can be problematic, especially during repetitive motion cycles.

Each element in Cicoil flat cables are completely surrounded by Flexx-Sil™ rubber, ensuring that they do not rub against each other and wear during operation.



Internal wires found inside of round cables can rub against each other, which will wear and, in some cases, impede the overall functionality of the cable in flexing applications.

Extruded Flat Cables

VERSATILITY & COST

Round Cables

Flexx-Sil™ jacketing is self-healing from small punctures, and cable damage can easily be repaired in the field.



Any damage to PVC, polyurethane, PTFE, and silicone can't be repaired, necessitating a new replacement cable.

When bent in the same plane of its thin cross section, Cicoil Flat Cables have inherently more flexibility than round cables. The spacing of conductors never changes as the cable moves, so each conductor flexes the same amount in the same plane.



When bent, the inner conductors of a round cable are not held securely within the round bundle causing wires to impede each other's movement, resulting in sticking, friction, and corkscrewing. Unlike a flat cable, the round cable tends to move in a different sequence during each flex cycle.



Extruded Flat Cables VS Woven Braid Cables







Extruded Flat Cables

QUALITY

Woven Braid Cables

Computer controlled flat cable extrusion process allows for the same exact cable every time you order it and the crystal clear jacket is free of convolutions. Cable is cured continuously, with no debris or material contamination in an automated, climate-controlled environment.



Woven design provides an outer textile material to cover a flat layer of inner wires and twisted pairs. However, the inner components are not separately encased, so they will not be in the exact same place every time. Inner components can be exposed to contaminants.

The tear-resistant outer Flexx-Sil™ rubber jacket is also self-healing from small punctures. Anti-kinking design is tangle free and excellent in constant motion and extremely tight bend radius applications.



The textile material is exposed to harsh operating environments. During flexing and tight bend radius applications, the woven cables are prone to kinking and fatigue.

Extruded Flat Cables

STRENGTH & PERFORMANCE

Woven Braid Cables

Cable is solid, one-piece construction. Strength is enhanced by the fact that all conductors and insulation equally share tensile loads. Rounded edges of cable absorb stress as well.



Flat woven cables do not have rounded edges and lack the mechanical strength of a solid, one-piece extruded design. Conductors don't share equal tensile loads.

Each element in Cicoil flat cables are completely surrounded by Flexx-Sil™ rubber, ensuring that they do not rub against each other and wear during operation.

Inner components are not separately encased within their flat profile. They will rub against each other during any movement, which results in wear and tear.

Outer jacket with a durometer of Shore A65 is similar to the heel of a shoe, and provides excellent mechanical protection to inner wires.

The outer sleeving may provide some protection of the inner wires, but they do not provide resistance to shock, vibration, and mechanical stress.

Extruded Flat Cables

VERSATILITY & COST

Woven Braid Cables

Flexx-Sil[™] jacketing is self-healing from small punctures, and cable damage can easily be repaired in the field.



Once the outer woven wrap is damaged, the inner components are exposed, leading to damage, failure, and replacement.

When bent in the same plane of its thin cross section, Cicoil Flat Cables have inherently more flexibility than round cables. The spacing of conductors never changes as the cable moves, so each conductor flexes the same amount in the same plane.



Woven cables are not made for constant motion applications. When flexed, the inner components will corkscrew, tangle, and kink, leading to cable failure.

The crystal clear Flexx-Sil cable is easy to inspect and provides excellent aesthetics.



Cable Technology / p11of17 / 2021-08-25


With the exception of air gaps, woven wraps cover the inner components, providing no visibility and leaving the cable prone to undetectable defects.



Extruded Flat Cables VS Loose Wires







Extruded Flat Cables OUALITY Loose Wires

The simplicity of flat cable with its parallel conductor geometry eliminates many of the common sources of wiring error and malfunction. Registration of the conductors is one-to-one with the terminating connector or board so that proper contact assignment is almost automatic.



Loose wires, aka spaghetti wires, in bundles become very messy, are hard to identify and are prone to wiring errors and malfunction.

Computer controlled flat cable extrusion process allows for the same exact cable every time you order it and the crystal clear jacket is free of convolutions. Cable is cured continuously, with no debris or material contamination in an automated, climate-controlled environment.



Wires are exposed to harsh environments, pulling, abrasion, and damage.

The tear-resistant outer Flexx-Sil™ rubber jacket is also self-healing from small punctures. Anti-kinking design is tangle free and excellent in constant motion and extremely tight bend radius applications.



Wires are exposed to punctures, kinking, entanglement, and impede each other's performance in flexing and bending applications, which leads to damage and failure.

Extruded Flat Cables

STRENGTH & PERFORMANCE

Loose Wires

Cable is solid, one-piece construction. Strength is enhanced by the fact that all conductors and insulation equally share tensile loads. Rounded edges of cable absorb stress as well.



Scattered wires in a loose bundle operate independently of each other. Individual wires are exposed to greater tensile loads and added stress.

The flat form factor of Cicoil cables provides better heat dissipation than round cables because there is more surface area for a given volume.



Wires wound into a bundle plus an outer protective covering, so exposure to heat dissipation can become an issue and cause wire failure.

Outer jacket with a durometer of Shore A65 is similar to the heel of a shoe, and provides excellent mechanical protection to inner wires.



Wires and pairs are exposed to mechanical stress and abrasion.

Extruded Flat Cables

VERSATILITY & COST

Loose Wires

Flexx-Sil™ jacketing is self-healing from small punctures, and cable damage can easily be repaired in the field. Inner wires are completely encased in Flexx-Sil™ jacket.



Loose wires can easily be damaged from exposure to the application they are utilized in, so require expensive tubing, sleeving, or conduit to protect them as well.

Simple Plug-n-Play cable saves time and money.



Expensive cable management products are required to organize loose wire bundles, which involves more time-consuming labor, costs, and potential for error.

The crystal clear Flexx-Sil cable is easy to inspect and provides excellent aesthetics.



Inspection of bundled wires takes time, and additional materials required to hide the unorganized bundle increase costs.




Extruded Flat Cables VS Flex Circuits

Flex circuits have some useful properties; however, many designers try to make use of them beyond the limits of the flex circuit's capability. The reality is that despite the name, flex circuits have limited flexing capability. Over flexing and stress can cause cracks and breaks in the brittle circuit tracing.







Extruded Flat Cables QUALITY Flex Circuits

Each wire can have its own shield.

VS

Shielding attained by using adjacent conductors or flat shield planes above and below the circuit trace layer; results in larger and stiffer assemblies.

High strand count, high flexibility and flex life. Can be withstand >10 million+ flex cycles

VS

Have solid, flat conductors and flex life below a million cycles.

Extruded Flat Cables

STRENGTH & RELIABILITY

Flex Circuits

CICOIL flat cable is durable and will withstand severe impact and rough handling.

VS

Flex circuits are very ridged and susceptible to micro- cracks and failure in severe vibration applications

CICOIL flat cable is durable and will withstand severe impact and rough handling.

VS

Flex circuits are more fragile. They can be easily dented, bent and damaged from minor impact or improper handling.

Extruded Flat Cables

VERSATILITY & COST

Flex Circuits

| Can include twinax, coax, digital communications, power and twisted |
|---|
| pair wires. Pneumatics and fiber optics can also be included. |



Single conductors only (typical).

Can be formed to custom fit in equipment to aid installation to make installation a guick task.

VS

Can be shaped to fit the installation path. This eases assembly and maximizes real estate use.

Inexpensive custom cable tooling of \$250. Tooling is made in-house in less than a day.

VS

Large initial tooling costs. Once made, tooling is expensive to change or new tooling may be required.

Short lead time of 1-2 weeks using wire from our large inventory.

VS

Long lead times are typical and flex circuits does not lend itself to rapid prototyping.

Cable is produced in continuous lengths (bulk) that can be cut to suit various applications.



Flex circuits are individually made and the size is fixed according to the tooling.

Flat cable can be installed in tight spaces where equivalent round cable won't fit.




Flex circuits can be used in small spaces where equivalent round cable won't fit.



Handling Harsh Environments





High Temperature

Temperature to +260°C (+500°F). Cicoil flat cable exceeds the high temperature capability of typical PVC jacketed cables and even specialized PTFE jacketed cables.




Low Temperature

Temperature to: -104°C (-155°F). Cicoil flat cable exceeds the low temperature capability of typical PVC jacketed cables and even specialized PTFE jacketed cables.



Chemical Resistant

Flexx-Sil[™] jacketing produces cables that are resistant to acids, bases, alcohol, de-ionized water, fuels, oils, and more.



Cleanroom Use

Cicoil flexible flat cable is non-particulating, and is suitable for Class 1 cleanroom and vacuum environments



Low Outgassing

Cicoil cables meet NASA Outgassing Specification 1124. Certified Total Mass Loss (TML) is <1.00%, and Collected Volatile Condensible Material (CVCM is <0.10%.)



Waterproof

Flexx-Sil™ jacketing enjoys inherent water repelling characteristics and produces superior water resistant cables. Cicoil waterproof cables are impervious to immersion, high humidity, fungus, and damp operating environments, making our cables ideal for washdown, autoclave, and other wet applications.



Saltwater

Cicoil Flexx-Sil™ jacketed flat cables suffer no degradation from the corrosive effects of salt spray or seawater exposure, meeting all applicable specifications for shipboard use and marine environments.



Low Humidity

Neither extremely dry conditions nor low humidity will adversely affect either the flexibility or life of the Flexx-Sil™ jacketing on Cicoil flat cables and cable assemblies.





Ultraviolet Resistant

Our Flexx-Sil™ formulation enables ultraviolet resistant cables that withstand exposure to high levels of ozone with no adverse effects. Cicoil cables will perform well even after 50+ years in direct sunlight.



Extreme Radiation Resistant

Cicoil cables are radiation-hardened components, able to withstand up to 7 Mrads of gamma radiation exposure without severe degradation. This was proven in a test that measured the mechanical properties of Flexx-Sil™ material after undergoing 2.5, 5, and 7 Mrads of gamma radiation.

See the gamma radiation test results.

Cicoil on the Moon

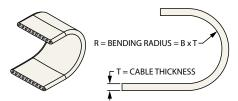
Cicoil Flat Cables have been enduring the harshest environment there is for over 60 years. NASA chose Cicoil ribbon cables to serve astronauts of the Apollo 11 mission in 1969, and have been a valued client of Cicoil ever since.



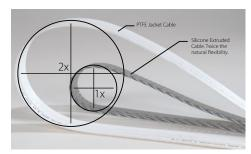
Bend Radius and Life Cycles

Specifying cable in applications characterized by repeated motion should allow for two key qualities: allowable bend radius and life cycles under constant flexing.

The bend radius of Cicoil Flat cable, like that of any flat cable, depends on the gauge of the wire and type of conductors used in the cable. In general, the finer the gauge of the conductors, the smaller the allowable bend radius. To calculate the bend radius of Cicoil flat cable, simply multiply the cable thickness by a factor 4-6x.



Most industrial automation equipment today operates 24/7, often with robotic elements that execute rigorous motions repeatedly, sometimes thousands of times a day. These applications stress the electrical cabling. Standard cabling will not last in these applications, as the cables are not designed to flex continuously.



Functionally comparable flat cables using PTFE jackets have a bend radius more than twice as large as Cicoil flat cables. Fitting in a more compact space, Cicoil flat cables serve in uses that may not be suitable for PTFE cables.

Flat cables are best for continuous flexing. Their wire conductors can individually flex in a single plane, which provides optimum flex life.

Under continuous flexing, conductors containing multiple strands of fine-gauge wire will last the longest. Wire in Cicoil cables are typically composed of 40 AWG wire (or even finer gauge). The finer-gauge base wire exhibits less coldworking under constant flexing. And minimal cold-working enables Cicoil cables to last through tens of millions of flexing cycles.



Quality



Cicoil's Quality System is ISO 9001 certified, to the rigorous AS9100 Aerospace standard. Our average customer quality rating is 99.98%, and our quality system received an extremely high 96.4% score during a recent AS9100 quality audit.

Each and every cable assembly is 100% tested for electrical performance and physical dimensions before shipment to a customer. Our new, automated cable testing equipment is capable of inspecting 2,000 point-to-point connections, as well as hi-pot, resistance, and other electrical tests. Sophisticated SPC software allows rigorous six-sigma and Pareto analysis, for continuous

Cicoil cables exceed the most stringent regulatory requirements. Approvals from laboratories such as UL and compliance to worldwide standards including FAA, CE, CSA, RoHS, REACH, and others demonstrates the superiority of Cicoil technologies.

improvement of our processes and products.

Certificates of compliance, including actual test data, are available upon request. We retain all inspection and quality records for at least ten years, so customers can be confident that the products they receive meet every specification and quality standard required, and that we have documentation to back it up.

Almost every aircraft flying today uses Cicoil cables, in missioncritical flight control and instrumentation functions. For over fifty years, Cicoil cables have performed flawlessly in thousands of flight, aerospace, space, medical and industrial applications Mission-critical equipment, and often human life, depends on the quality of Cicoil cables, and each and every person at Cicoil is justly proud of our flawless quality record.



Cicoil Flammability Testing Approvals

UL 94V-0 — Cicoil cable has been tested at UL Laboratories and shown to:

- A. Not have any specimens that burn with flaming combustion for more than 10 seconds after either application of the test flame.
- **B.** Not have a total flaming combustion time exceeding 50 seconds for the 10 flame applications for each set of five specimens.
- C. Not have any specimens that burn with flaming or glowing combustion up to the holding clamp.
- **D.** Not have any specimens that drip flaming particles that ignite the dry absorbent surgical cotton located 12 inches below the test specimen.
- **E.** Not have any specimens with glowing combustion that persists for more than 30 seconds after the second removal of the test flame.

FAA — FAA Flammability Testing

Cicoil cable has been tested and complies with FAA Title 14 CFR, PART 25—Subpart D, § 25.853 (a) compartment interiors, [Amdt. 25-116, 69 FR 62788, Oct. 27, 2004] Appendix F to Part 25, Part I (a) (1)(ii).

Cicoil cable is confirmed to be self-extinguishing. The average after-flame time must not exceed 15 seconds: and flaming drippings must not continue to burn for more than 5 seconds after falling to the cabinet floor. This test was conducted in accordance with the standards established by The Federal Aviation Administration, as described above.

Reach Declaration of Conformance

Cicoil products do not discharge (during normal use and disposal) any dangerous substances defined in REACH and for human health nor the environment. Cicoil complies with the conditions of Article 7 paragraph 1, Chapter 1 / Title 11.

Cicoil declares that our products meet or exceed the requirements set out by Regulation (CE) No. 1907/2006, called REACH.

Cicoil Flexx-Sil™ and Compliance to **European Directives RoHS**

Cicoil Flexx-Sil™ jacket is compliant to the ROHS directive.

This declaration is made regarding the following directives of the European Parliament:

- European Commission Directive 2002/96/EC relating to Waste Electrical & Electronic Equipment (WEEE Directive)
- European Commission Directive 2002/95/EC relating to the Restriction of the use of certain Hazardous Substances in electrical & electronic equipment (RoHS Directive)
- European Commission Directive 2003/11/EC relating to restrictions on the marketing and use of certain dangerous substances and preparations (pentabromodiphenyl ether, octabromodiphenyl ether)

Furthermore, Cicoil Flexx-Sil™ jacket does not utilize ozonedepleting substances (low molecular weight CFCs, HCFCs, HFCs or HCs) as additives or within the manufacturing process.

The prohibited substances are not normally present in the product(s) mentioned above at or above the specified guide concentrations* 0.1% (by weight) lead, mercury, hexavalent chromium, PBB, PBDE, PentaBDE or OctaBDE; and 0.01% (by weight) cadmium.



Current Rating Guide for Wire

Please see the current rating guide below. You may use this guide to obtain estimated current ratings for wire.


This guide is for reference only. Current ratings will vary depending on each individual application. Careful calculations must be taken to assure proper current loads on wire. Always implement circuit interruption for the protection of wire and cable.

| Wire Gauge (AWG) | Diameter Inches Diameter mm Ohms/ 1000 ft | | Ohms/ 1000 ft | Ohms/ km | Maximum amps for chassis wiring | |
|---------------------|---|----------|---------------|-------------|---------------------------------|--|
| 0000 | 0.46 | 11.684 | 0.049 | 0.16072 | 380 | |
| 000 | 0.4096 | 10.40384 | 0.0618 | 0.202704 | 328 | |
| 00 | 0.3648 | 9.26592 | 0.0779 | 0.255512 | 283 | |
| 0 | 0.3249 | 8.25246 | 0.0983 | 0.322424 | 245 | |
| 1 | 0.2893 | 7.34822 | 0.1239 | 0.406392 | 211 | |
| 2 | 0.2576 | 6.54304 | 0.1563 | 0.512664 | 181 | |
| 3 | 0.2294 | 5.82676 | 0.197 | 0.64616 | 158 | |
| 4 | 0.2043 | 5.18922 | 0.2485 | 0.81508 | 135 | |
| 5 | 0.1819 | 4.62026 | 0.3133 | 1.027624 | 118 | |
| 6 | 0.162 | 4.1148 | 0.3951 | 1.295928 | 101 | |
| 7 | 0.1443 | 3.66522 | 0.4982 | 1.634096 | 89 | |
| 8 | 0.1285 | 3.2639 | 0.6282 | 2.060496 | 73 | |
| 9 | 0.1144 | 2.90576 | 0.7921 | 2.598088 | 64 | |
| 10 | 0.1019 | 2.58826 | 0.9989 | 3.276392 | 55 | |
| 11 | 0.0907 | 2.30378 | 1.26 | 4.1328 | 47 | |
| 12 | 0.0808 | 2.05232 | 1.588 | 5.20864 | 41 | |
| 13 | 0.072 | 1.8288 | 2.003 | 6.56984 | 35 | |
| 14 | 0.0641 | 1.62814 | 2.525 | 8.282 | 32 | |
| 15 | 0.0571 | 1.45034 | 3.184 | 10.44352 | 28 | |
| 16 | 0.0508 | 1.29032 | 4.016 | 13.17248 | 22 | |
| 17 | 0.0453 | 1.15062 | 5.064 | 16.60992 | 19 | |
| 18 | 0.0403 | 1.02362 | 6.385 | 20.9428 | 16 | |
| 19 | 0.0359 | 0.91186 | 8.051 | 26.40728 | 14 | |
| 20 | 0.0339 | 0.8128 | 10.15 | 33.292 | 11 | |
| 21 | 0.0285 | 0.7239 | 12.8 | 41.984 | 9 | |
| 22 | 0.0254 | 0.64516 | 16.14 | 52.9392 | 7 | |
| 23 | 0.0234 | 0.57404 | 20.36 | 66.7808 | 4.7 | |
| 23 | 0.0226 | 0.51054 | 25.67 | 84.1976 | 3.5 | |
| 25 | 0.0201 | 0.45466 | 32.37 | 106.1736 | 2.7 | |
| 26 | 0.0179 | 0.40386 | 40.81 | 133.8568 | 2.7 | |
| | | | | | | |
| 27 | 0.0142 | 0.36068 | 51.47 64.9 | 168.8216 | 1.7 | |
| 28 | 0.0126 | 0.32004 | | 212.872 | 1.4 | |
| 29 30 | 0.0113 | 0.28702 | 81.83 | 268.4024 | 1.2 | |
| | 0.01 | 0.254 | 103.2 | 338.496 | 0.86 | |
| 31 | 0.0089 | 0.22606 | 130.1 | 426.728 | 0.7 | |
| 32 | 0.008 | 0.2032 | 164.1 | 538.248 | 0.53 | |
| Metric 2.0 | 0.00787 | 0.200 | 169.39 | 555.61 | 0.51 | |
| 33 | 0.0071 | 0.18034 | 206.9 | 678.632 | 0.43 | |
| Metric 1.8 | 0.00709 | 0.180 | 207.5 | 680.55 | 0.43 | |
| 34 | 0.0063 | 0.16002 | 260.9 | 855.752 | 0.33 | |
| Metric 1.6 | 0.0063 | 0.16002 | 260.9 | 855.752 | 0.33 | |
| 35 | 0.0056 | 0.14224 | 329 | 1079.12 | 0.27 | |
| Metric 1.4 | .00551 | .140 | 339 | 1114 | 0.26 | |
| 36 | 0.005 | 0.127 | 414.8 | 1360 | 0.21 | |
| Metric 1.25 | .00492 | 0.125 | 428.2 | 1404 | 0.20 | |
| 37 Matria 1 12 | 0.0045 | 0.1143 | 523.1 | 1715 | 0.17 | |
| Metric 1.12 | .00441 | 0.112 | 533.8 | 1750 | 0.163 | |
| 38 | 0.004 | 0.1016 | 659.6 | 2163 | 0.13 | |
| Metric 1 | .00394 | 0.1000 | 670.2 | 2198 | 0.126 | |
| 39 | 0.0035 | 0.0889 | 831.8 | 2728 | 0.11 | |
| 40 | 0.0031 | 0.07874 | 1049 | 3440 | 0.09 | |



Online Cable Configurator - Easy as 1-2-3!

Design Your Own Flat Cable in Just Minutes! Over 10 Million Potential Configurations. Try It Today!



Custom design your own cable in real time at Cicoil.com with our online Cable Configurator. It features drag & drop simplicity to design any flat cable, and get an immediate drawing and quote.

Shipped In Less Than 2 Weeks!


Your custom cable is manufactured and shipped within two weeks of your order.



Cables can be constructed of many elements, including shielded Power conductors, shielded Signal conductors, Video and Coax wires, Tubing for Fluids or Gases, and other design elements like Cicoil's patented StripMount™ fastening strip. Immediately after constructing a flat cable design, you will receive an engineering drawing and a price quotation.

Try out the Cicoil Flat Cable Configurator today. Find it at:

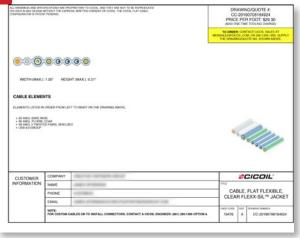
https://www.cicoil.com/flat-cable/configurator







Get a Drawing with Pricing



Worldwide Availability, Sales and Support





Cicoil Flat Cable and Cable Assemblies are available worldwide through a network of sales offices, representatives and distributors.

World Headquarters

Cicoil

24960 Avenue Tibbitts Valencia, CA 91355

Contact us directly for Quotes, Sales and Support.

Phone: **1-661-295-1295** Email: **flatcable@cicoil.com** Website: **www.cicoil.com**

Reps | Distributors

To find your local Cicoil Rep or Distributor, please call:

1-661-295-1295

Or look up on our website:

cicoil.com/reps

Technical Support

Find detailed technical documentation, How-To videos, and much more at:

cicoil.com/techsupport

Or call:

1-661-295-1295

Cicoil Products Also Available Through:







online components.com

Digi-Key Corporation www.digikey.com 1-800-344-4539 Electro Sonic Group www.e-sonic.com 1-800-567-6642

Master Electronics www.masterelectronics.com 1-888-473-5297

Onlinecomponents.com www.onlinecomponents.com 1-602-685-3900

Cicoil has been the leader in high performance flat cable technology for over fifty years. Our cables are used in thousands of demanding applications, in a multitude of industries. Whenever high performance flat cables are needed, Cicoil is The Clear Choice.

Military/Aerospace



Cicoil has thousands of cable assemblies operating in the most sophisticated missile, fighter aircraft, commercial aviation, and space applications. Cicoil's Flexx-Sil™ cables are ideal for mission-critical military and aerospace applications.

Semiconductor Equipment




Cicoil Flexx-Sil™ Cables and Cable Assemblies have been used by most major semiconductor equipment manufacturers, in some of the most demanding applications in the industry. Wafer robots, deposition equipment, cleaning robots, and wafer inspection are some of the applications that use Cicoil cables.

Medical



Our cables and cable assemblies are used in a wide variety of medical applications, including automated medical equipment, medical robotics, testing equipment, and also human medical devices like hearing aids.

Industrial Automation/Motion Control



Our high performance cable assemblies are used in a wide variety of extremely demanding motion control and industrial automation applications. Linear motor stages, multi-axis motion systems, robotic equipment, servo axes, and packaging equipment all use Cicoil flexible cables to achieve optimum, reliable performance.



24960 Avenue Tibbitts Valencia, CA 91355 661.295.1295 • www.cicoil.com

PRINTED IN U.S.A. #5000 8/21 15M