

SERIES 63R OPTICAL ENCODER

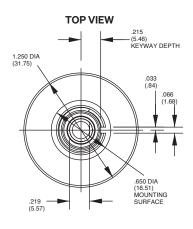
High Resolution, Ball Bearing, 5-pin (Polarized Connection)

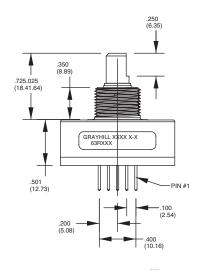
FEATURES

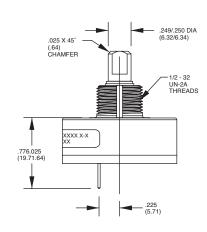
- 25, 32, 50, 64, 100, 128 and 256 cycles per revolution available
- Sealed version available
- Rugged construction
- Cable or pin versions
- 300 million rotational cycles
- 500 RPM shaft rotation
- Index pulse available

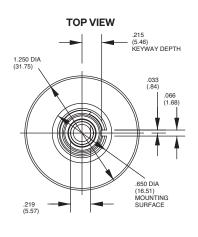


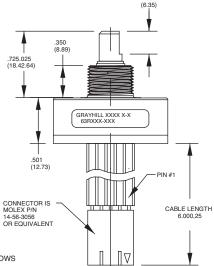
DIMENSIONS in inches (and millimeters)

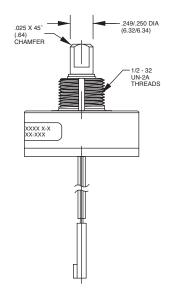








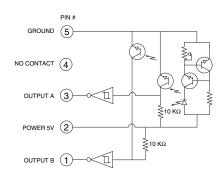


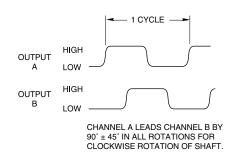


UNLESS OTHERWISE SPECIFIED, DIMENSION TOLERANCES ARE AS FOLLOWS LINEAR .010 (.25), DIAMETERS .010 (.25), ANGULAR 5°



CIRCUITRY AND WAVEFORM: Standard Quadrature 2-Bit Code





SPECIFICATIONS

Electrical Ratings

Operating Voltage: 5 ±.25 Vdc

Supply Current: 30 mA maximum at 5 Vdc

Logic Output Characteristics:

Output Type: Open collector with integrated Schmitt Trigger and 10 KW pull-up resistor Maximum Sink Current: 16 mA at .40 volts Power Consumption: 150 mW maximum Optical Rise Time: 500 nS typical Optical Fall Time: 14 nS typical

Mechanical Ratings

Mechanical Life: 300 million revolutions

Time Life: Guaranteed for 10 years of continuous operation (calculated from emitter degradation data)

Mounting Torque: 20 in-lbs maximum

Terminal Strength: 5 lbs terminal pull-out force

minimum

Solderability: 95% free of pin holes and voids

Externally Applied Shaft Force:

Axial:15 lbs maximum; Radial:15 lbs maximum

Operating Torque: 0.5 in-oz maximum (no detents)

for unsealed versions

Environmental Ratings

Operating Temperature Range: -40°C to 85°C Storage Temperature Range: -55°C to 100°C Relative Humidity: 90-95% at 40°C for 96 hours

Vibration Resistance: Harmonic motion with amplitude of 15a, within a varied 10 to 2000 Hz

frequency for 12 hours per MIL-STD-202,

Method 204

Shock Resistance: Test 1: 100g for 6 mS, half-sine wave with velocity change of 12.3 ft/s. Test 2: 100g for 6 mS, sawtooth wave with velocity change of 9.7 ft/s.

Materials and Finishes

Bushing: Zinc diecast Housing: Zytel FR-50

Shaft: Stainless steel insert molded into

nylon rotor support

Code Rotor and Aperture: Chemically etched stainless steel/electroformed nickel

Printed Circuit Board: NEMA Grade FR-4. Five microinches minimum gold over 100 microinches minimum nickel over copper

Optical Barrier: Polyphenylene sulfide, 94 V-0

Backplate: Polyester

Header: Phosphor bronze, 200 microinches tin over 50 microinches nickel (pin version only)

Infrared Emitter: Gallium aluminum arsenide

Photo IC: Planar silicon

Retaining Ring: Stainless steel

Cable: 26 AWG, stranded/tinned wire, PVC coated on .100 (2,54) centers (cable version only)

Connector: Glass-filled PCT, UL94V-0

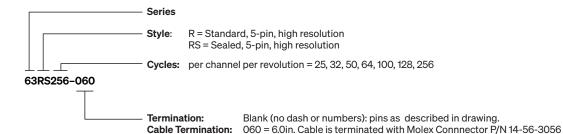
Bearing Subassembly

Bearing: NSK ABEC 5 (stainless steel) Preload Collar: 303 stainless steel

Spacer: 303 stainless steel

Bellville Spring: spring steel (stainless)

ORDERING INFORMATION



Available from your local Grayhill Distributor. For prices and discounts, contact a local Sales Office, an authorized local Distributor or Grayhill.