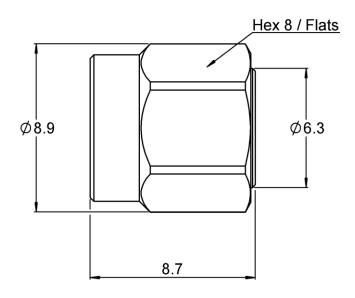
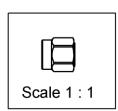


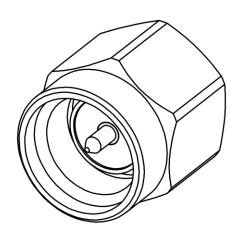


SMA MALE COAXIAL TERMINATION 18 GHZ 1W

PAGE 1/2 ISSUE 16-11-18B SERIES PART NUMBER R404N05000 TERMINATION







All dimensions are in mm. Tolerances according ISO 2768 m-H



COMPONENTS	MATERIALS	PLATING (μm)	
Body Center contact Outer contact Insulator Gasket Substrate Resistor Others parts	STAINLESS STEEL BRASS STAINLESS STEEL PTFE SILICONE RUBBER ALUMINA CERAMIC THICK FILM	PASSIVATED GOLD OVER NICKEL GOLD OVER NICKEL	





SMA MALE COAXIAL TERMINATION 18 GHZ 1W

PAGE 2/2	ISSUE 16-11-18B	SERIES TERMINATION	PART NUMBER R404N05000
-----------------	-----------------	-----------------------	------------------------

ELECTRICAL CHARACTERISTICS

Frequency (GHz)	DC - 8	8 - 12.4	12.4 - 18
V.S.W.R (≤)	1.10	1.15	1.20

DC - 18	GHz
50	Ω
50	Ω ± 5%
100	W
1 (1) W (Free Air Cooled)	
	W (Conduction Cooled)
	50 50 100

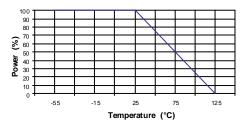
MECHANICAL CHARACTERISTICS

Connectors	SMA	Male	MIL C 39012 (2)
Weight	2,1000 g		

ENVIRONMENTAL CHARACTERISTICS

Operating temperature range	-55/+125	°C
Storage temperature range	-55/+125	°C

Power derating Versus temperature



SPECIFICATION

OTHER CHARACTERISTICS

IP67 in mated conditions

Notes:

- (1) Compliant with endurance requirement per MIL DTL 39030
- (2) Insertion force of the female contact on the mating connector significantly exceeding the specifications of MIL C 39012 (13.2 N max with specified test gauge) could result in the permanent deterioration of the ceramic element of the termination and affect the center pin retention.