Matching Transformer

Z7550-NMNF+

 $50/75\Omega$

DC to 2300 MHz

The Big Deal

- Low matching loss of 0.5 dB typical
- Wideband coverage, DC-2300MHz
- Maximum DC current handling capability of 5A
- Connectorized package



Product Overview

Z7550-NMNF+ is a DC passing matching transformer that allows impedance matching between 50Ω and 75Ω systems with minimum reflection in to the circuit. This matching transformer will find its application in any system where 50Ω - 75Ω matching is required

Key Features

Feature	Advantages
Low insertion loss	This introduced minimum reflection in to the circuit.
Connectorized package	The connectorized package is easy to interface with other devices and well suited for test setups.

A. Performance and quality attributes and conditions not expressly stated in this specification document are intended to be excluded and do not form a part of this specification document.

B. Electrical specifications and performance data contained in this specification document are based on Mini-Circuit's applicable established test performance criteria and measurement instructions.

C. The parts covered by this specification document are subject to Mini-Circuits standard limited warranty and terms and conditions (collectively, "Standard Firms"); Purchasers of this part are entitled to the rights and benefits contained therein. For a full statement of the Standard Terms and the exclusive rights and remedies thereunder, please visit Mini-Circuits' website at www.minicircuits.com/MCLStore/terms.jsp

DC Pass

Matching Transformer

Z7550-NMNF+

$50/75\Omega$

DC to 2300 MHz

Maximum Ratings

Operating Temperature	-55°C to 100°C
Storage Temperature	-55°C to 100°C
DC Current	5A max.
DC Resistance	0.2Ω max.

Permanent damage may occur if any of these limits are exceeded.

- Low matching loss of 0.5 dB typical
- Wideband coverage, DC-2300MHz
- Maximum DC current handling capability of 5A
- · Connectorized package

CASE STYLE: H795-4

Connectors Model Z7550-NMNF+ 75Ω N-F

 50Ω N-M

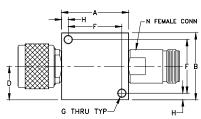
+RoHS Compliant

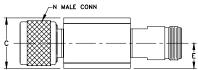
The +Suffix identifies RoHS Compliance. See our web site for RoHS Compliance methodologies and qualifications

Coaxial Connections

Input	N-Male
Output	N-Female

Outline Drawing





Outline Dimensions (inch)

Е	D	С	В	Α
0.47	0.63	0.94	1.25	1.25
11.94	16.00	23.88	31.75	31.75
wt		Н	G	F
grams		0.13	0.13	1.00
91		3 18	3 18	25 40

Applications

Impedance matching

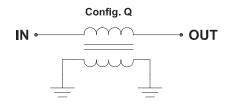
Electrical Specifications at 25°C

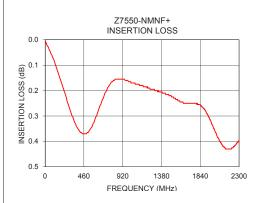
Parameter	Frequency (MHz)	Min.	Тур.	Max.	Unit
Frequency Range	-	DC	-	2300	MHz
Insertion Loss	10	-	-	1.0	dB
insertion Loss	950-2300	-	0.5	1.2	
VSWR	10	-	-	1.8	.4
VSWH	950-2300	-	-	1.5	:1
Power	DC-2300	-	-	2.0	W

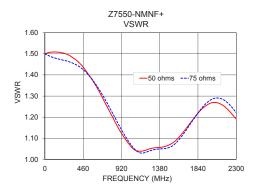
Typical Performance Data

	/ 1			
Frequency (MHz)		VSWR		
		50 Ω	75 Ω	
10	0.01	1.50	1.50	
20	0.02	1.50	1.50	
100	0.08	1.51	1.48	
250	0.23	1.50	1.47	
300	0.28	1.49	1.46	
950	0.16	1.11	1.12	
1000	0.17	1.08	1.09	
1500	0.23	1.07	1.06	
2000	0.35	1.27	1.28	
2300	0.40	1.19	1.22	

Functional Schematic







Notes
A. Performance and quality attributes and conditions not expressly stated in this specification document are intended to be excluded and do not form a part of this specification document.
B. Electrical specifications and performance data contained in this specification document are based on Mini-Circuit's applicable established test performance criteria and measurement instructions.
C. The parts covered by this specification document are subject to Mini-Circuit's tandard intensity. Purchasers of this part are entitled to the rights and benefits contained therein. For a full statement of the Standard Terms and to norditions (collectively, "Standard Terms"): Purchasers of this part are entitled to the rights and benefits contained therein. For a full statement of the Standard Terms and the exclusive rights and remedies thereunder, please visit Mini-Circuits' website at www.minicircuits.com/MCLStore/terms.jsp