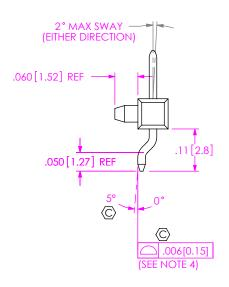




 $\frac{\text{FIG 2}}{\text{MMT-108-01-X-SH-A SHOWN}} \\ \text{(DIFFERENT AS SHOWN, OTHERWISE SAME AS FIG 1)}$ 



F:\DWG\MISC\MKTG\MMT-1XX-XX-XX-XX-XXX-XXX-MKT.SLDDRW

## PROPRIETARY NOTE

THIS DOCUMENT CONTAINS CONFIDENTIAL AND PROPRIETARY INFORMATION AND ALL DESCION, MANUFACTURING, REPRODUCTION, USE, PATENT RIGHTS AND SALES RIGHTS ARE EXPRESSLY RESERVED BY SAMITEC, INC. THIS DOCUMENT SHALL NOT BE DISCLOSED, IN WHOLE OR PART, TO ANY UNAUTHORIZED PERSON OR ENTITY NOR REPRODUCED, TRANSFERRED OR HOORPORATED IN ANY OTHER PROJECT IN ANY MANINER WITHOUT THE EXPRESS WRITTEN CONSENT OF SAMITE, IN

DO NOT SCALE DRAWING

SHEET SCALE: 4:1



520 PARK EAST BLVD, NEW ALBANY, IN 47150 PHONE: 812-944-6733 FAX: 812-948-5047 e-Mail: info@SAMTEC.com code: 55322

DESCRIPTION:

2mm HORIZONTAL TERMINAL SURFACE MOUNT STRIP ASSEM

WG NO

MMT-1XX-XX-XX-XX-XXX-XXX-XXX-XXX-BY: DEAN P 12/12/2000 SHEET 2 OF 6



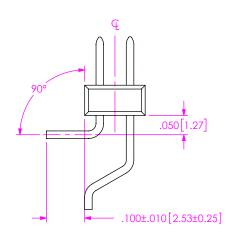
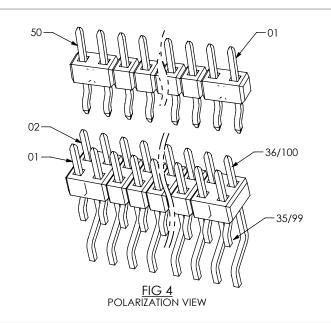
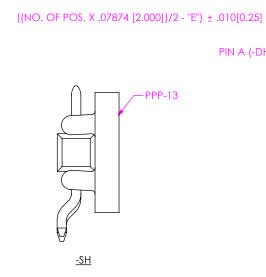
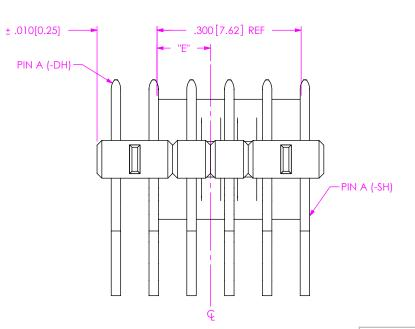


FIG 3
-MT: MIXED TECHNOLOGY
(DIFFERENT AS SHOWN, OTHERWISE SAME AS FIG 1)







.157 [4.00] .250 [6.35] REF

TABLE 1

POS. "E"

ODD .150[.572]

EVEN .111[2.82]

FIG 5 -P: PICK & PLACE PAD OPTION

## \* PROPRIETARY NOTE

THIS DOCUMENT CONTRING CONFIDENTIAL AND PROPRIETARY INFORMATION AND ALL DESIGN, MANUFACTURING, REPRODUCTION, USE, AVENT RIGHTS AND SALES RIGHTS REE EMPRESSY RESERVED BY SAMFLE, INC. THIS DOCUMENT SHALL NOT BE DECOLOSED, IN WHICH OR PART, TO ANY UNAUTHORIZE PERSON OR ENTITY NOR REPRODUCED, TRANSFERBED ON RICOMORATED IN ANY OTHER PROJECT IN ANY MANURE WITHOUT THE EXPRESS WRITTER CONSENT OF SAMTEE, INC.

DO NOT SCALE DRAWING

SHEET SCALE: 2:1



520 PARK EAST BLVD, NEW ALBANY, IN 47150 PHONE: 812-944-6733 FAX: 812-948-5047 e-Mail info@SMATEC.com code 55322

DESCRIPTION:

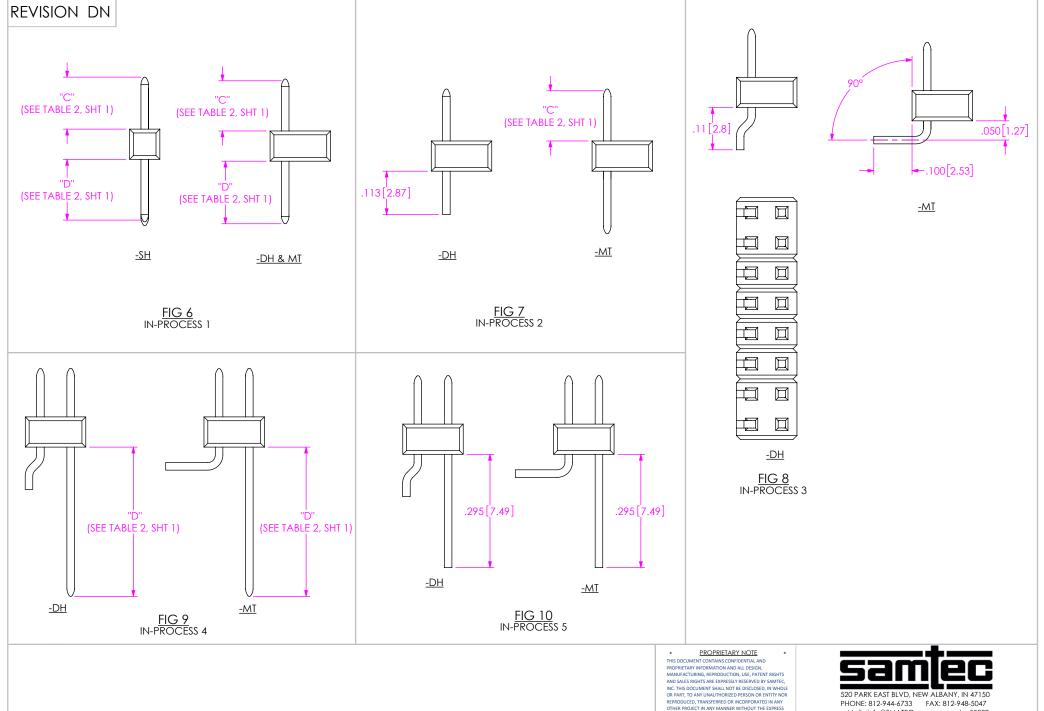
-DH

2mm HORIZONTAL TERMINAL SURFACE MOUNT STRIP ASSEM

/G NO

MMT-1XX-XX-XX-XX-XXX-XXX-XXX BY: DEAN P 12/12/2000 SHEET 3 OF 6

F:\DWG\MISC\MKTG\MMT-1XX-XX-XX-XX-XXX-XXX-MKT.SLDDRW



F:\DWG\MISC\MKTG\MMT-1XX-XX-XX-XX-XXX-XXX-MKT.SLDDRW

PHONE: 812-944-6733 FAX: 812-948-5047 e-Mail info@SMATEC.com code 55322

DO NOT SCALE DRAWING

SHEET SCALE: 2:1

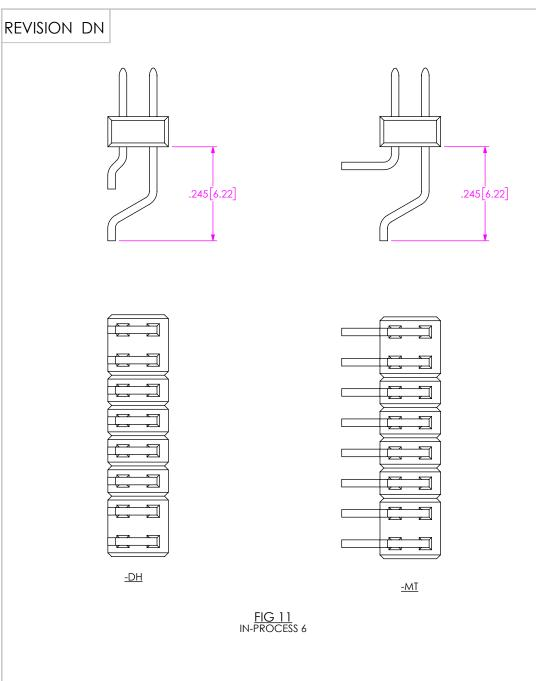
WRITTEN CONSENT OF SAMTEC, INC.

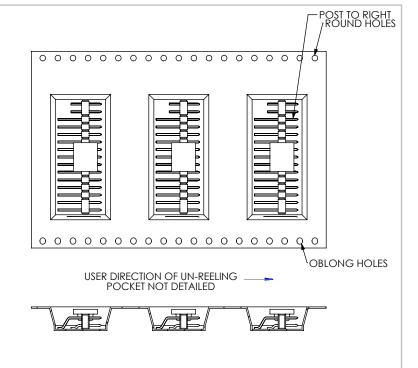
DESCRIPTION:

2mm HORIZONTAL TERMINAL SURFACE MOUNT STRIP ASSEM

MMT-1XX-XX-XX-XX-XXX-XXX

BY: DEAN P 12/12/2000 SHEET 4 OF 6





NOTE: PARTS MUST BE ORIENTED PER THE DESIGN OF THE POCKET TOOL.
POCKETS DESIGNED AFTER REVISION BW MUST ORIENT PARTS PER THIS VIEW.

FIG 12 -TR TAPE AND REEL VIEW (DRAWING NOT DETAILED)

F:\DWG\MISC\MKTG\MMT-1XX-XX-XX-XX-XX-XX-XX-MKT.SLDDRW

## PROPRIETARY NOTE

THIS DOCUMENT CONTAINS CONFIDENTIAL AND PROPRIETARY WFORMATION AND ALL DESIGN, MANUFACTURING, REPRODUCTION, USE, PATENT RIGHTS AND SALES RIGHTS ARE EDWESSY RESERVED BY SAMMER. IN: THIS DOCUMENT SHALL NOT BE DISCLOSED, IN WHOLE OR PART, TO ANY UNAUTHORIZED PRISON OR ENTITY NOR DEPRODUCED, TRANSFERRED OR HOOROPORATED IN ANY OTHER PROJECT IN ANY MANNER WITHOUT THE EXPRESS WRITTEN CONSENS OF SAMMER, LONG.

DO NOT SCALE DRAWING

SHEET SCALE: 2:1



520 PARK EAST BLVD, NEW ALBANY, IN 47150 PHONE: 812-944-6733 FAX: 812-948-5047 e-Mail info@SMATEC.com code 55322

DESCRIPTION:

2mm HORIZONTAL TERMINAL SURFACE MOUNT STRIP ASSEM

WG NO

MMT-1XX-XX-XX-XX-XXX-XXX

BY: DEAN P 12/12/2000 SHEET 5 OF 6

# REVISION DN

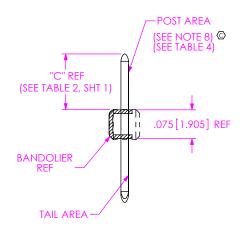


FIG 13 -T PLATING ONLY

TABLE 4			
	NUMBER OF BAND MARKS		
	ALLOWED IN THE POST		
LEAD STYLE	PIN A	PIN B	
-01-SH	0	N/A	
-01-DH	0	0	
-01-MT	0	0	
-02-MT	0	0	
-02-SH	0	N/A	
-02-DH	0	0	

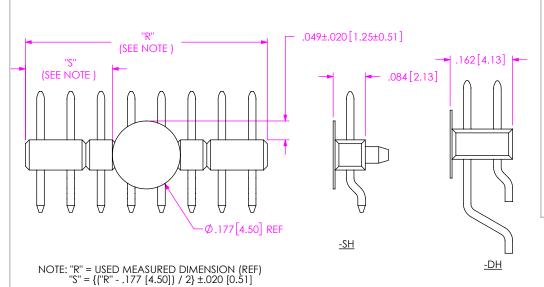


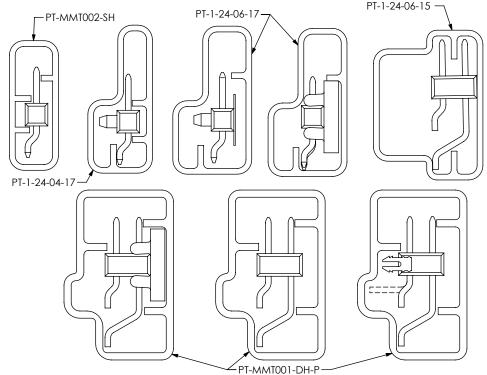
FIG 14 -K: POLYIMIDE FILM PAD

TABLE 3				
OPTION	PACKAGING TUBE	PLUG (2 EA)		
-SH	PT-MMT002-SH	TP-33		
-SH-A, -SH-LC	PT-1-24-04-17	TP-12		
-SH-A-P, -SH-LC-P, -SH-P, -SH-A-K	PT-1-24-06-17	TP-24		
-01-DH, -01-DH-A, -01-DH-LC, -01 MT		TP-03		
-DH-A, -DH-LC, 02-DH				
-MT-P,-02-DH-K,-01-MT-K -02-MT-K	PT-MMT001-DH-P			
-DH-P, -DH-A-P, -DH-LC-P, -02-MT, -DH-	F 1-IVIIVITOO 1-DIT-F			
A-K				
-01-DH-K, -01-DH-LC-K				
-01-SH-K	PT-MMT002-SH	TP-33		
-02-SH-K	7 1-1011011002-511			
MMT-104-01-X-DH, MMT-104-01-X-DH-A,	DT 1 24 06 15	TP-07		
MMT-104-01-X-DH-LC	PT-1-24-06-15			

NOTES:
LOAD ALL PARTS (EXCEPT THOSE WITH -SH OPTION) POS 1 FIRST IN SAME DIRECTION AS ARROW.

FOR 2 & 3 POSITIONS, TUBE PACKAGING ONLY AVAILABLE WITH -P OPTION. 2 & 3 POSITIONS WITHOUT -P OPTIONS MUST BE LAYER PACKAGED. ALL OTHERS, TUBE AS SHOWN.

## PACKAGE PARTS AS SHOWN



THIS DOCUMENT CONTAINS CONFIDENTIAL AND PROPRIETARY INFORMATION AND ALL DESIGN, MANUFACTURING, REPRODUCTION, USE, PATENT RIGHTS AND SALES RIGHTS ARE EXPRESSLY RESERVED BY SAMTEC, INC. THIS DOCUMENT SHALL NOT BE DISCLOSED, IN WHOLE OR PART, TO ANY UNAUTHORIZED PERSON OR ENTITY NOR REPRODUCED, TRANSFERRED OR INCORPORATED IN ANY OTHER PROJECT IN ANY MANNER WITHOUT THE EXPRESS WRITTEN CONSENT OF SAMTEC, INC.

DO NOT SCALE DRAWING

SHEET SCALE: 2:1



520 PARK EAST BLVD, NEW ALBANY, IN 47150 PHONE: 812-944-6733 FAX: 812-948-5047 e-Mail info@SMATEC.com

DESCRIPTION:

2mm HORIZONTAL TERMINAL SURFACE MOUNT STRIP ASSEM

MMT-1XX-XX-XX-XX-XXX-XXX 12/12/2000 SHEET 6 OF 6 BY: DEAN P

F:\DWG\MISC\MKTG\MMT-1XX-XX-XX-XX-XXX-XXX-MKT.SLDDRW